# **Wichita State University**

Mission: Committed to providing comprehensive educational opportunities in an urban setting. Through teaching, scholarship, and public service, the University seeks to equip both students and the larger community with the educational and cultural tools they need to thrive in a complex world.

#### Wichita State University

1845 N Fairmount Wichita KS 67260 316.978.3456 http://www.wichita.edu

#### Overview

In June 1987, the Board of County Commissioners and the Wichita City Council inter-local approved an agreement in which the City agreed to stop levying its 1.5 mill property tax levy and the County would create a 1.5 mill county-wide levy for Wichita State University (WSU).

The total revenue received from the levy is distributed into five budget categories. Capital Improvements comprise 32.6 percent of the budget and is primarily used to pay the debt service for the campus facilities and for the National Center for Aviation Training.

Student Support makes up approximately 57.2 percent of the budgeted expenditures and serves as the University's primary source of support for scholarships and assistantships for city and county residents. These funds make it possible for many individuals to attend Wichita State University who might payment delinquencies are lower otherwise find it financially difficult.

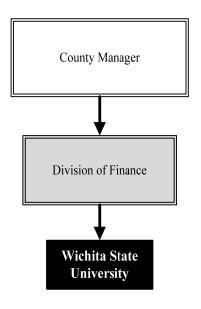
Comprising approximately percent of the budget is Economic Community Development. and These funds allow the university to continue expanding its involvement the community's economic development through education and training.

The Organization and Development category makes up less than 1.0 percent of total expenditures and provides funding for the operations and oversight of the mill levy fund by the Board of Trustees and managing the facilities owned by the Board of Trustees.

final category is the Contingency, which comprises 4.0 budgeted percent of expenditures. Sedgwick County contingency requires а \$300,000 in case property tax than projected.

## **Significant Budget Adjustments**

Changes to Wichita State University's 2015 budget include an increase of \$300,866 to match anticipated tax revenues.





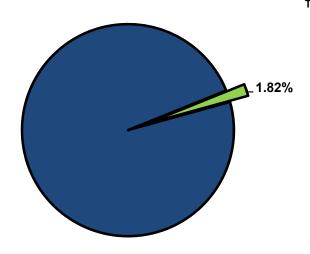
Below is the allocation detail for Wichita State University:

Wichita State University Allocation Detail		
Wienita State Silversity Allocation Betail		
	2014	2015
-	Budget	Budget
Debt Service	1,613,738	1,510,750
National Center for Aviation Training	800,000	800,000
WSU-Innovation Campus	-	249,907
Building Insurance	16,500	19,425
Total Capital Improvements	2,430,238	2,580,082
Undergraduate Support	1,750,000	1,697,710
Sedgwick County Scholars	2,098,623	2,098,623
Urban Assistantships	50,557	50,557
Graduate Research Assistantships	214,156	214,156
Graduate Scholarships	100,133	152,423
Total Student Support	4,213,469	4,213,469
Interns-City/County	136,000	136,000
Business and Economic Research	150,000	150,000
City Government Services	60,000	80,000
County Government Services	60,000	80,000
Total Economic & Community	406,000	446,000
Organization & Development	57,000	57,000
Total Faculty, Research & Services	57,000	57,000
Contingent Revenue	300,000	300,000
Available for unexpected needs	-	111,022
Total Contingency	300,000	411,022
Total Expanditures	7.406.707	7 707 570
Total Expenditures	7,406,707	7,707,573

## **Departmental Graphical Summary**

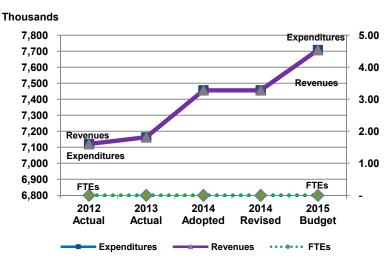
### Wichita State University

Percent of Total County Operating Budget



## **Expenditures, Program Revenue & FTEs**

All Operating Funds



<b>Budget Summary by Cate</b>	gory						
Expenditures	2012 Actual	2013 Actual	2014 Adopted	2014 Revised	2015 Budget	Amount Chg '14 Rev'15	% Chg '14 Rev'15
Personnel	-	1	-	-	-	-	
Contractual Services	7,120,438	7,162,443	7,455,694	7,455,694	7,707,573	251,879	3.38%
Debt Service	-	-	-	-	-	-	
Commodities	-	-	-	-	-	-	
Capital Improvements	-	-	-	-	-	-	
Capital Equipment	-	-	-	-	-	-	
Interfund Transfers	-	-	-	-	-	-	
Total Expenditures	7,120,438	7,162,443	7,455,694	7,455,694	7,707,573	251,879	3.38%
Revenues							
Tax Revenues	7,120,438	7,162,443	7,155,694	7,155,694	7,407,573	251,879	3.52%
Licenses and Permits	-	-	-	-	-	-	
Intergovernmental	-	-	-	-	-	-	
Charges for Services	-	-	-	-	-	-	
All Other Revenue	-	-	300,000	300,000	300,000	-	0.00%
Total Revenues	7,120,438	7,162,443	7,455,694	7,455,694	7,707,573	251,879	3.38%
Full-Time Equivalents (FTEs	)						
Property Tax Funded	_	_	-	-	-	-	
Non-Property Tax Funded	-	-	-	-	-	-	
Total FTEs	-	-	-	-	-		

<b>Budget Summary by Fun</b>	d						
Fund	2012 Actual	2013 Actual	2014 Adopted	2014 Revised	2015 Budget	Amount Chg '14 Rev'15	% Chg '14 Rev'15
Wichita State University	7,120,438	7,162,443	7,455,694	7,455,694	7,707,573	251,879	3.38%
Total Expenditures	7,120,438	7,162,443	7,455,694	7,455,694	7,707,573	251,879	3.38%

# Significant Budget Adjustments from Prior Year Revised Budget

Adjustment to match anticipated tax revenues

Expenditures	Revenues	FTEs	
140,857			

Total 140,857 - -

		2012	2013	2014	2014	2015	% Chg	14'-15'
Program	Fund	Actual	Actual	Adopted	Revised	Budget	'14 Rev'15	FTEs
Wichita State University	201	7,120,438	7,162,443	7,455,694	7,455,694	7,707,573	3.38%	