Community Programs

<u>Mission</u>: To enhance the quality of life in Sedgwick County by supporting cultural, entertainment, recreational and related educational opportunities for citizens and visitors.

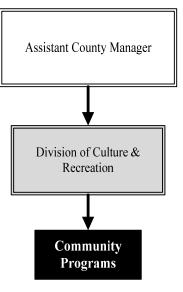
Ron Holt Assistant County Manager

525 N. Main, Suite 343 Wichita KS 67203 316.660.9393 ronald.holt@sedgwick.gov

Overview

The Community Programs fund center provides funding to local agencies for cultural and recreational activities that provide significant contributions to the community and the quality of life of its citizens.

Agencies that have received funding in the past include the Kansas Junior Livestock Show, the Sedgwick County Fair Association, the Kansas African American Museum, the Arts Council, the Wichita/Sedgwick County Historical Museum, and the Greater Wichita Area Sports Commission.




Highlights

| Community Programs Allocations | | | | | | | |
|---|----------------|-----------------|----------------|--|--|--|--|
| | 2013 Actual | 2014 Revised | 2015 Budget | | | | |
| KS Junior Livestock | \$21,771 | \$21,771 | \$21,771 | | | | |
| Sedgwick County Fair | \$29,427 | \$29,427 | \$29,427 | | | | |
| The Kansas African American Museum | \$172,827 | \$172,827 | \$172,827 | | | | |
| The Arts Council | \$14,013 | \$14,013 | \$14,013 | | | | |
| Wichita/Sedgwick Co. Historical Museum | \$100,218 | \$90,218 | \$90,218 | | | | |
| Greater Wichita Area Sports Commission | \$5,000 | \$5,000 | \$5,000 | | | | |
| River Festival | \$10,000 | \$10,000 | - | | | | |
| Welcome Channel | \$10,000 | - | - | | | | |
| Total | \$363,256 | \$343,256 | \$333,256 | | | | |

Strategic Goals:

• Continue to fund agencies and events that enhance the quality of life of Sedgwick County citizens



Accomplishments and Priorities

Accomplishments

In 2014, Sedgwick County supported eight different events and activities, including:

- Kansas Junior Livestock Show
- Sedgwick County Fair Association
- Kansas African American Museum
- The Arts Council
- Wichita/Sedgwick County Historical Museum
- Greater Wichita Area Sports Commission

Priorities

The Culture and Recreation Community Programs program area continues to receive and review funding requests in the context of the current fiscal constraints. Funding for agencies will continue to be considered on an annual basis.



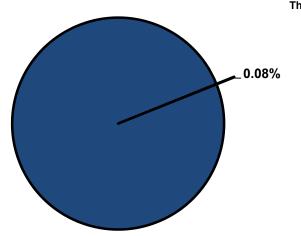
Significant Budget Adjustments

There are no significant adjustments to Community Programs' 2015 budget.

Departmental Graphical Summary

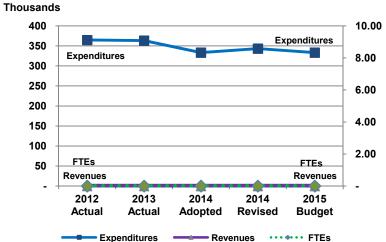
Community Programs

Percent of Total County Operating Budget



Expenditures, Program Revenue & FTEs

All Operating Funds



Budget Summary by Category

| Expenditures | 2012 Actual | 2013 Actual | 2014 Adopted | 2014 Revised | 2015 Budget | Amount Chg '14 Rev'15 | % Chg '14 Rev'15 |
|------------------------------|----------------|----------------|-----------------|-----------------|----------------|--------------------------|---------------------|
| Personnel | - | - | - | - | - Duugot | - | |
| Contractual Services | 364,790 | 363,256 | 333,256 | 343,256 | 333,256 | (10,000) | -2.91% |
| Debt Service | - | - | - | - | - | - | |
| Commodities | - | - | - | - | - | - | |
| Capital Improvements | - | - | - | - | - | - | |
| Capital Equipment | - | - | - | - | - | - | |
| Interfund Transfers | - | - | - | - | - | - | |
| Total Expenditures | 364,790 | 363,256 | 333,256 | 343,256 | 333,256 | (10,000) | -2.91% |
| Revenues | | | | | | | |
| Tax Revenues | - | - | - | - | - | - | |
| Licenses and Permits | - | - | - | - | - | - | |
| Intergovernmental | - | - | - | - | - | - | |
| Charges for Services | - | - | - | - | - | - | |
| All Other Revenue | - | - | - | - | - | - | |
| Total Revenues | - | - | - | - | - | - | |
| Full-Time Equivalents (FTEs) | | | | | | | |
| Property Tax Funded | - | - | - | - | - | - | |
| Non-Property Tax Funded | - | - | - | - | - | - | |
| Total FTEs | - | - | - | - | - | - | |

Budget Summary by Fund

| Fund | 2012 Actual | 2013 Actual | 2014 Adopted | 2014 Revised | 2015 Budget | Amount Chg '14 Rev'15 | % Chg '14 Rev'15 |
|--------------------|----------------|----------------|-----------------|-----------------|----------------|--------------------------|---------------------|
| General Fund | 364,790 | 363,256 | 333,256 | 343,256 | 333,256 | (10,000) | -2.91% |
| Total Expenditures | 364,790 | 363,256 | 333,256 | 343,256 | 333,256 | (10,000) | -2.91% |

-

at C

-

-

Significant Budget Adjustments from Prior Year Revised Budget

Expenditures Revenues FTEs

-

| Program | Fund | 2012 Actual | 2013 Actual | 2014 Adopted | 2014 Revised | 2015 Budget | % Chg '14 Rev'15 | 14'-15' FTEs |
|----------------------------------|--------------------|--------------------------|-------------------|--------------------|--------------------|-------------------|-----------------------------|-----------------|
| Program Community Prgms - Mus | Fund 110 | <u>Actual</u> 364,790 | Actual 363,256 | Adopted 333,256 | Revised 343,256 | Budget 333,256 | <u>'14 Rev'15</u> -2.91% | FTEs |
| | | | | | | | | |

Total