Noxious Weeds

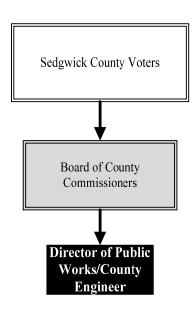
<u>Mission</u>: To control and eradicate noxious weeds on all property within Sedgwick County.

Mark Furry Director of Noxious Weeds

901 Stillwell Wichita, Kansas 67217 316-660-7464 mark.furry@sedgwick.gov

Overview

Noxious Weeds controls and eradicates noxious weeds in Sedgwick County, as required by K.S.A. 2-1318. Control of noxious weeds on County property and right of ways is the Department's primary responsibility. The Department also operates a vegetation management program, suppressing perennial grasses and undesirable vegetation infesting shoulders and ditches. Each staff member holds a Commercial Applicator license from the Kansas Department of Agriculture and enforces State noxious weed laws and helps citizens fulfill their responsibilities through education on effective techniques and products. A variety of equipment, including truck and ATV mounted spray units, is used for efficient and environmentally responsible treatment of infestations.




Strategic Goals:

- Fully treat all noxious weed infestations on all County properties and right of way
- Control, with the objective of eradication, all Sericea Lespedeza in Sedgwick County
- To increase public awareness of noxious weeds

Highlights

- Habitat restoration along Dry
 Creek and Cowskin Creek for endangered species
- Erosion control planting along bridges after repair and replacement
- Vegetation management along approximately 25 miles of bike paths in the County
- Spray common weeds on over 600 miles of County owned roads and right of way to help reduce mowing cycles



Accomplishments and Priorities

Accomplishments

The Noxious Weeds Department puts much thought into the purchase of herbicides and equipment each year as the Department reviews existing programs to evaluate the need, desired results and costs involved. Noxious Weeds also works to improve efficiencies and mitigate environmental impact by constantly looking at potential application techniques, improved equipment, and materials that work better, faster, are safe to the environment and more cost effective.

The Noxious Weeds Department also provides vegetation management for Public Works projects. This includes planting and treatment after road and bridge project completion to maximize a weed free environment; planting native grasses along revitalized stream banks to help control erosion; and mowing, treatment and planting along County maintained bike paths to ensure public safety and enjoyment.

Priorities

The Noxious Weeds Department focuses on increasing crop production by reducing weed competition thus increasing the profit and sustainability of the County's agriculture partners. As an example, surveys in the early 1900's indicated that the bindweed acreage in Kansas was doubling about every five years. At that rate, bindweed would have covered seven million acres of cropland by 1964 had there been no organized control program. The initial Kansas Noxious Weed law, passed in 1937, and follow-on legislation has helped protect Kansas and Sedgwick County cropland and rangeland from such invasive noxious weeds as the field bindweed, musk thistle and the newest threat, Sericea Lespedeza. Another priority is to continue the sale of discounted herbicides for noxious weeds. This program allows landowners to purchase herbicides at a reduced rate to treat their own property and is important to the control of noxious weeds on private lands. Additional priorities include working with landowners on custom prescribed vegetation management plans and public educational messages.



Significant Budget Adjustments

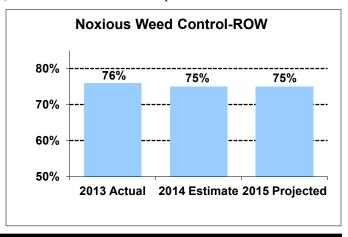
There are no significant adjustments to Noxious Weeds' 2015 budget.

PERFORMANCE MEASURE HIGHLIGHTS

The following chart illustrates the Key Performance Indicator (KPI) of the Noxious Weeds Department.

Noxious Weed Control – Right of Way

• Percent of total treated acreage eliminating noxious weeds in compliance with state law.



	2013	2014	2015
Department Performance Measures	Actual	Est.	Proj.
Goal: Fully treat all noxious weed infestations on county properties:	and rights of way		
Percent of total treated acreage eliminating noxious weeds in compliance with state law (KPI)	76%	75%	75%
Acres treated by department (in-house & herbicide sales)	8,500	8,900	8,900
Acres of noxious weeds eliminated	6,475	6,675	6,675
Acres of common weeds eliminated	2,025	2,225	2,225
Percentage of timely treatments made during the optimum control period	50%	50%	50%

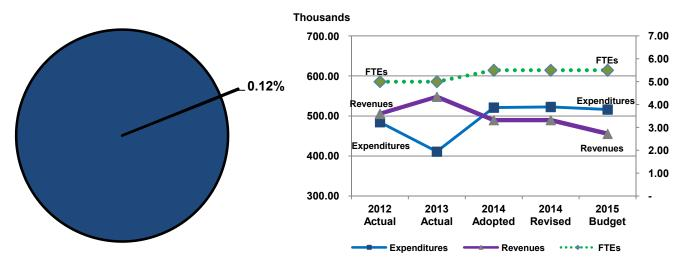
Departmental Graphical Summary

Noxious Weeds

Percent of Total County Operating Budget

Expenditures, Program Revenue & FTEs

All Operating Funds



Expenditures	2012 Actual	2013 Actual	2014 Adopted	2014 Revised	2015 Budget	Amount Chg '14 Rev'15	% Chg '14 Rev'15
Personnel	293,905	242,087	317,042	318,456	321,226	2,770	0.87%
Contractual Services	93,309	101,831	103,883	103,883	94,302	(9,581)	-9.22%
Debt Service	-	-	-	-	-	-	
Commodities	97,140	66,948	100,162	100,162	100,629	467	0.47%
Capital Improvements	-	-	-	-	-	-	
Capital Equipment	-	-	-	-	-	-	
Interfund Transfers	-	-	-	-	-	-	
Total Expenditures	484,355	410,866	521,087	522,501	516,157	(6,344)	-1.21%
Revenues							
Tax Revenues	430,772	495,454	411,134	411,134	400,390	(10,744)	-2.61%
Licenses and Permits	-	-	-	-	-	-	
Intergovernmental	-	-	-	-	-	-	
Charges for Services	74,672	52,382	78,444	78,444	54,755	(23,689)	-30.20%
All Other Revenue	-	290	-	-	292	292	
Total Revenues	505,444	548,126	489,578	489,578	455,437	(34,141)	-6.97%
Full-Time Equivalents (FTEs)							
Property Tax Funded	5.00	5.00	5.50	5.50	5.50	-	0.00%
Non-Property Tax Funded	-	-	-	-	-	-	
Total FTEs	5.00	5.00	5.50	5.50	5.50		0.00%

Budget Summary by Fund							
Fund	2012 Actual	2013 Actual	2014 Adopted	2014 Revised	2015 Budget	Amount Chg '14 Rev'15	% Chg '14 Rev'15
Noxious Weeds	484,355	410,866	521,087	522,501	516,157	(6,344)	-1.21%
Total Expenditures	484,355	410,866	521,087	522,501	516,157	(6,344)	-1.21%

Significant Budget Adjustments from Prior Year Revised Budget

Expenditures Revenues FTEs

Total - - -

		2012	2013	2014	2014	2015	% Chg	2015
Program	Fund	Actual	Actual	Adopted	Revised	Budget	'14 Rev'15	FTEs
Noxious Weeds	207		410,866	521,087				
Noxious Weeds	207	484,355	410,866	521,087	522,501	516,157	-1.21%	5.50

Personnel Summary By Fund

		_	Budgeted Co	FT				
Position Titles	Fund	Grade	2014 Adopted	2014 Revised	2015 Budget	2014 Adopted	2014 Revised	2015 Budget
Position Titles Noxious Weed Director Administrative Specialist Herbicide Applicator Senior Herbicide Applicator	Fund 207 207 207 207 207	GRADE130 GRADE122 GRADE117 GRADE117		2014 Revised 52,639 17,082 87,049 35,705			2014 Revised 1.00 0.50 3.00 1.00	
	Subtota Total P	Add: Budgeted Compensa	Personnel Savin ation Adjustment On Call/Holiday F udget	s	192,475 - 6,985 2,217 119,549 321,226	5.50	5.50	5.50