Noxious Weeds

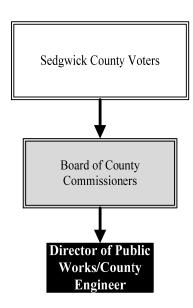
<u>Mission</u>: To control and eradicate noxious weeds on all property within Sedgwick County.

Mark Furry Director of Noxious Weeds

901 Stillwell Wichita, KS 67217 316.660.7464 mark.furry@sedgwick.gov

Overview

Weeds Noxious controls and eradicates noxious weeds in Sedgwick County, as required by K.S.A. 2-1318. Control of noxious weeds on County property and right of ways is the Department's primary responsibility. The Department also operates a vegetation management suppressing program, perennial grasses and undesirable vegetation infesting shoulders and ditches. Each staff member holds a Commercial Applicator license from the Kansas Department of Agriculture enforces State noxious weed laws and helps citizens fulfill their responsibilities through education on effective techniques and products. A variety of equipment, including truck and ATV mounted spray units, is used efficient and environmentally responsible treatment of infestations.



Strategic Goals:

- Fully treat all noxious weed infestations on all County properties and rights-ofway
- Control, with the objective of eradication, all Sericea Lespedeza in Sedgwick County
- To increase public awareness of noxious weeds

Highlights

- Habitat restoration along Dry
 Creek and Cowskin Creek for endangered species
- Erosion control planting along obridges after repair and replacement
- Vegetation management along approximately 25 miles of bike paths in the County
- Spray common weeds on over 600 miles of County owned roads and right of way to help reduce mowing cycles



working for you

Accomplishments and Priorities

Accomplishments

The Noxious Weeds Department puts much thought into the purchase of herbicides and equipment each year as the Department reviews existing programs to evaluate the need, desired results and costs involved. Noxious Weeds also works to improve efficiencies and mitigate environmental impact by constantly looking at potential application techniques, improved equipment, and materials that work better, faster, are safe to the environment and more cost effective.

The Noxious Weeds Department also provides vegetation management for Public Works projects. This includes planting and treatment after road and bridge project completion to maximize a weed free environment; planting native grasses along revitalized stream banks to help control erosion; and mowing, treatment and planting along County maintained bike paths to ensure public safety and enjoyment.

Priorities

The Noxious Weeds Department focuses on increasing crop production by reducing weed competition thus increasing the profit and sustainability of the County's agriculture partners. As an example, surveys in the early 1900's indicated that the bindweed acreage in Kansas was doubling about every five years. At that rate, bindweed would have covered seven million acres of cropland by 1964 had there been no organized control program. The initial Kansas Noxious Weed law, passed in 1937, and follow-on legislation has helped protect Kansas and Sedgwick County cropland and rangeland from such invasive noxious weeds as the field bindweed, musk thistle and the newest threat, Sericea Lespedeza. Another priority is to continue the sale of discounted herbicides for noxious weeds. This program allows landowners to purchase herbicides at a reduced rate to treat their own property and is important to the control of noxious weeds on private lands. Additional priorities include working with landowners on custom prescribed vegetation management plans and public educational messages.



Significant Budget Adjustments

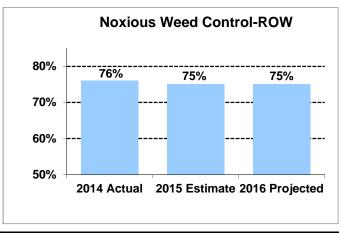
There are no significant adjustments to Noxious Weeds' 2016 budget.

PERFORMANCE MEASURE HIGHLIGHTS

The following chart illustrates the Key Performance Indicator (KPI) of the Noxious Weeds Department.

Noxious Weed Control - Right of Way

• Percent of total treated acreage eliminating noxious weeds in compliance with State law.



	2014	2015	2016
Department Performance Measures	Actual	Est.	Proj.
Goal: Fully treat all noxious weed infestations on county properties			
Percent of total treated acreage eliminating noxious weeds in compliance with State law (KPI)	76%	75%	75%
Acres treated by Department (in-house & herbicide sales)	8,500	8,900	8,900
Acres of noxious weeds eliminated	6,475	6,675	6,675
Acres of common weeds eliminated	2,025	2,225	2,225
Percentage of timely treatments made during the optimum control period	50%	50%	50%

working for you

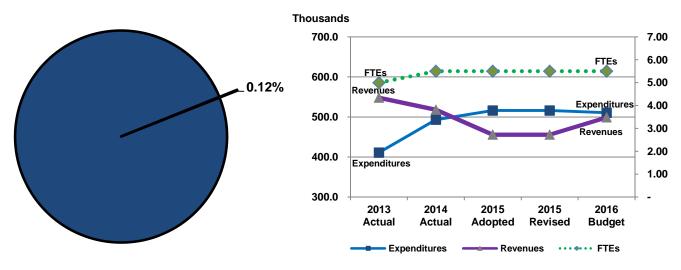
Departmental Graphical Summary

Noxious Weeds

Percent of Total County Operating Budget

Expenditures, Program Revenue & FTEs

All Operating Funds



	2013	2014	2015	2015	2016	Amount Chg	% Chg
Expenditures	Actual	Actual	Adopted	Revised	Budget	'15 Rev'16	'15 Rev'16
Personnel	242,087	290,021	321,226	321,226	308,417	(12,809)	-3.99%
Contractual Services	101,831	109,349	94,302	94,302	102,006	7,704	8.17%
Debt Service	-	-	-	-	-	-	
Commodities	66,948	93,721	100,629	100,629	100,129	(500)	-0.50%
Capital Improvements	-	-	-	-	-	-	
Capital Equipment	-	-	-	-	-	-	
Interfund Transfers	-	-	-	-	-	-	
Total Expenditures	410,866	493,091	516,157	516,157	510,552	(5,606)	-1.09%
Revenues							
Tax Revenues	495,454	416,725	400,390	400,390	433,615	33,225	8.30%
Licenses and Permits	-	-	-	-	-	-	
Intergovernmental	-	-	-	-	-	-	
Charges for Services	52,382	101,310	54,755	54,755	65,342	10,587	19.33%
All Other Revenue	290	-	292	292	-	(292)	-100.00%
Total Revenues	548,126	518,035	455,437	455,437	498,956	43,519	9.56%
Full-Time Equivalents (FTEs)							
Property Tax Funded	5.00	5.50	5.50	5.50	5.50	-	0.00%
Non-Property Tax Funded	<u>-</u>	<u>-</u>	-	<u>-</u> _	-	-	
Total FTEs	5.00	5.50	5.50	5.50	5.50		0.00%

Budget Summary by Fund							
Fund	2013 Actual	2014 Actual	2015 Adopted	2015 Revised	2016 Budget	Amount Chg '15 Rev'16	% Chg '15 Rev'16
Noxious Weeds	410,866	493,091	516,157	516,157	510,552	(5,606)	-1.09%
Total Expenditures	410,866	493,091	516,157	516,157	510,552	(5,606)	-1.09%

working for you

Significant Budget Adjustments from Prior Year Revised Budget

Expenditures Revenues FTEs

Total - - -

Program	Fund	2013 Actual	2014 Actual	2015 Adopted	2015 Revised	2016 Budget	% Chg	2016 FTFs
Program Noxious Weeds	Fund 207	Actual 410,866	Actual 493,091	Adopted 516,157	516,157	Budget 510,552	'15 Rev'16 -1.09%	5.50

Personnel Summary By Fund

			Budgeted Co	ompensation C	Comparison	FTE Comparison		
Position Titles	Fund	Grade	2015 Adopted	2015 Revised	2016 Budget	2015 Adopted	2015 Revised	2016 Budget
Noxious Weed Director	207	GRADE130	52,639	53,639	53,639	1.00	1.00	1.00
Senior Herbicide Applicator	207	GRADE124	35,705	36,835	36,835	1.00	1.00	1.00
	207 207	GRADE123	17,082 87.049	17,453 88 566	17,453 88 566	0.50	0.50	0.50
Administrative Specialist Herbicide Applicator	207	GRADE117	17,082	17,453 88,566	17,453 88,566	3.00	3.00	3.00
	Subtota	al Add:			196,493			
		Budgeted Compensa	Personnel Savir ation Adjustmen On Call/Holiday	ts	5,380 2,217 104,327			
	Total P	ersonnel B	udget		308,417	5.50	5.50	5.50