Human Services Community Programs

<u>Mission</u>: Human Services mission is to promote health and wellness, independence and improved functioning for individuals served.

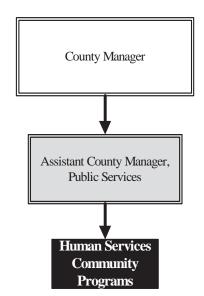
Timothy V. Kaufman
Assistant County Manager

525 N. Main, Suite 343 Wichita, Kansas 67203 316.660.7674 tim.kaufman@sedgwick.gov

Overview

Human Services Community Programs is involved in a number of initiatives across the County and represents the County in the community with other social service providers.

Sedgwick County provides funding to the Nonprofit Chamber of Service (NPCS) and the Child Advocacy Center (CAC). The NPCS works to increase the capacity of non-profit organizations, to train their staff and boards in ways of efficiency and effectiveness and to strengthen the overall network of service providers. The CAC pulls resources and services together under one roof to more efficiently and effectively serve children who have experienced abuse. Stakeholders include: the Kansas Department for Children and Families (DCF), Wichita Police Department, and the Sedgwick County Sheriff's Office formed the Exploited and Missing Child Unit (EMCU).



Strategic Goals:

- Advocacy Center in its efforts to lead the community in eliminating the suffering of abused children
- Support the Nonprofit Chamber of Service in their efforts to assure collaboration and alliances between nonprofit organizations, and to serve as strong partners in the delivery of quality public services

Highlights

Community Programs Allocations								
2016 2017 2018 Actual Revised Budge								
Nonprofit Chamber of Service	\$20,000	\$10,000	\$10,000					
Child Advocacy Center	\$205,000	\$205,000	\$205,000					
Total	\$225,000	\$215,000	\$215,000					



working for you

Accomplishments and Priorities

Accomplishments

After the Child Advocacy Center opened their new facility in the former Lincoln Elementary building in 2015, it continues to provide a vast array of services to children who have experienced abuse.

The Nonprofit Chamber of Service continued to provide training and assistance to the full network of members, including 30 training sessions in 2016.

Priorities

Human Services Community Programs continues to recognize the important role that nonprofits play in the delivery of County services and the desire to assure the availability of strong and effective partners.



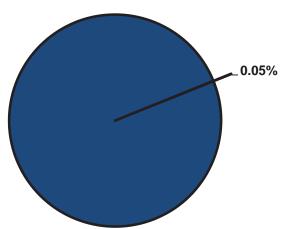
Significant Budget Adjustments

Significant adjustments to the Human Services Community Programs' 2018 budget includes a reduction in personnel due to the Manager's reorganization in 2017 (\$143,736).

Divisional Graphical Summary

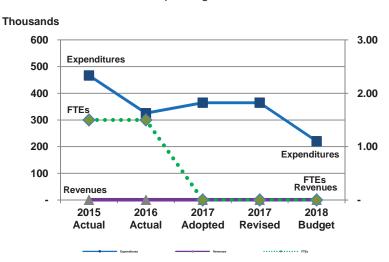
Human Services Community Programs

Percent of Total County Operating Budget



Expenditures, Program Revenue & FTEs

All Operating Funds



	2015	2016	2017	2017	2018	Amount Chg	% Chg
Expenditures	Actual	Actual	Adopted	Revised	Budget	'17 Rev'18	'17 Rev'18
Personnel	131,205	104,062	143,736	143,736	-	(143,736)	-100.00%
Contractual Services	334,664	220,371	218,601	218,601	218,840	239	0.11%
Debt Service	-	-	-	-	-	-	
Commodities	837	898	2,339	2,339	1,600	(739)	-31.59%
Capital Improvements	-	-	-	-	-	-	
Capital Equipment	-	-	-	-	-	-	
Interfund Transfers	-	=	-	-	-	-	
Total Expenditures	466,706	325,331	364,676	364,676	220,440	(144,236)	-39.55%
Revenues							
Tax Revenues	-	-	-	-	-	-	
Licenses and Permits	-	-	-	-	-	-	
Intergovernmental	-	-	-	-	-	-	
Charges for Services	-	-	-	-	-	-	
All Other Revenue	-	-	-	-	-	-	
Total Revenues	-	-	-	-	-	-	
Full-Time Equivalents (FTEs)							
Property Tax Funded	1.50	1.50	-	-	-	-	
Non-Property Tax Funded	-	-	=	-	-	-	

Budget Summary by Fund							
Fund	2015	2016	2017	2017	2018	Amount Chg	% Chg
	Actual	Actual	Adopted	Revised	Budget	'17 Rev'18	'17 Rev'18
COMCARE	466,706	325,331	364,176	364,176	220,440	(143,736)	-39.47%
COMCARE Grants	-	-	500	500		(500)	-100.00%
Total Expenditures	466,706	325,331	364,676	364,676	220,440	(144,236)	-39.55%

2018 Adopted Budget

Significant Budget Adjustments from Prior Year Revised Budget

Reduce budgeted personnel expenditures due to the Manager's reorganization in 2017

Expenditures	Revenues	FTEs
(143.736)		

Total (143,736) - -

Budget Summary b	y Progra	m						
Program	Fund	2015 Actual	2016 Actual	2017 Adopted	2017 Revised	2018 Budget	% Chg '17 Rev'18	2018 FTEs
Community Programs	Multi.	161,706	120,331	159,676	159,676	15,440	-90.33%	-
UM Open Door	202	100,000	-	-	-	-	0.00%	-
UM Open Door Child Advocacy Center	202 202	100,000 205,000	205,000	205,000	205,000	205,000	0.00%	
Total		466,706	325,331	364,676	364,676	220,440	-39.55%	

• Community Programs

Human Services Community Programs provides funding to the Nonprofit Chamber of Service (NPCS). The NPCS works to increase the capacity of non-profit organizations, to train their staff and boards in ways of efficiency and effectiveness and to strengthen the overall network of service providers. This fund center reflects the County's reorganization in mid-2016. To keep the 2017 budget consistent with what was adopted, budget authority remains in the personnel category, despite no staff being assigned to the program. All staff were reassigned to other divisions in the budget.

Fund(s): Comcare - Grants 252 / Comprehensive Community Care 202

Expenditures	2015 Actual	2016 Actual	2017 Adopted	2017 Revised	2018 Budget	Amnt. Chg. '17 - '18	% Chg. '17 - '18
Personnel	131,205	104,062	143,736	143,736	-	(143,736)	-100.0%
Contractual Services	29,664	15,371	13,601	13,601	13,840	239	1.8%
Debt Service	-	-	-	-	-	-	0.0%
Commodities	837	898	2,339	2,339	1,600	(739)	-31.6%
Capital Improvements	-	-	-	-	-	-	0.0%
Capital Equipment	-	-	-	-	-	-	0.0%
Interfund Transfers	-	-	-	-	-	-	0.0%
Total Expenditures	161,706	120,331	159,676	159,676	15,440	(144,236)	-90.3%
Revenues							
Taxes	-	-	-	-	-	-	0.0%
Intergovernmental	-	-	-	-	-	-	0.0%
Charges For Service	-	-	-	-	-	-	0.0%
All Other Revenue	-	-	-	-	-	-	0.0%
Total Revenues	-	-	-	-	-	-	0.0%
Full-Time Equivalents (FTEs)	1.50	1.50	-	-	-	-	0.0%

• United Methodist Open Door

Sedgwick County has committed \$100,000 per year over a five-year period to the United Methodist Open Door Capital Campaign for the development of a Resource and Referral Center for the homeless population. The Resource and Referral Center is a place where homeless people can go to receive various services based on their needs. Local community providers, including COMCARE's Homeless Program, will be colocated at the Center to offer supportive services to homeless individuals and families. Assistance with food, clothing, shelter, housing, medical and mental health services, and employment are some of the many services that the Resource and Referral Center will offer to those who are homeless. This program ended in 2015.

Fund(s): Comprehensive Community Care 202

	2015	2016	2017	2017	2018	Amnt. Chg.	% Chg.
Expenditures	Actual	Actual	Adopted	Revised	Budget	'17 - '18	'17 - '18
Personnel	-	-	-	-	-	-	0.0%
Contractual Services	100,000	-	-	-	-	-	0.0%
Debt Service	-	-	-	-	-	-	0.0%
Commodities	-	-	-	-	-	-	0.0%
Capital Improvements	-	-	-	-	-	-	0.0%
Capital Equipment	-	-	-	-	-	-	0.0%
Interfund Transfers	-	-	-	-	-	-	0.0%
Total Expenditures	100,000	-	-	-	-	-	0.0%
Revenues							
Taxes	-	-	-	-	-	-	0.0%
Intergovernmental	-	-	-	-	-	-	0.0%
Charges For Service	-	-	-	-	-	-	0.0%
All Other Revenue	-	-	-	-	-	-	0.0%
Total Revenues	-	-	-	-	-	-	0.0%
Full-Time Equivalents (FTEs)	-	-		-	-	-	0.0%

• Child Advocacy Center

The Child Advocacy Center (CAC) of Sedgwick County was developed to pull resources and services together under one roof to more efficiently and effectively serve children who have experienced abuse. Kansas Department for Children and Families (DCF), Wichita Police Department, and the Sedgwick County Sheriff's Office formed the Exploited and Missing Child Unit (EMCU) in 1985. These stakeholders form a multi-disciplinary team for handling child abuse cases. Services provided by these stakeholders include social work from DCF and investigations from the Sheriff's Office and the Wichita Police Department. COMCARE dedicates a social worker to assist the children and the families with coping with the mental issues regarding these types of cases. All involved in the EMCU have been specially trained to mitigate trauma to child victims, protect the questioning of child victims from validity issues, and more importantly not expose child victims to the suspect.

Fund(s):	Compre	hensive	Communi	ty C	Care	202
----------	--------	---------	---------	------	------	-----

Expenditures	2015 Actual	2016 Actual	2017 Adopted	2017 Revised	2018 Budget	Amnt. Chg. '17 - '18	% Chg. '17 - '18
Personnel	-	-	-	-	-	-	0.0%
Contractual Services	205,000	205,000	205,000	205,000	205,000	-	0.0%
Debt Service	-	-	-	-	-	-	0.0%
Commodities	-	-	-	-	-	-	0.0%
Capital Improvements	-	-	-	-	-	-	0.0%
Capital Equipment	-	-	-	-	-	-	0.0%
Interfund Transfers	-	-	-	-	-	-	0.0%
Total Expenditures	205,000	205,000	205,000	205,000	205,000	-	0.0%
Revenues							
Taxes	-	-	-	-	-	-	0.0%
Intergovernmental	-	-	-	-	-	-	0.0%
Charges For Service	-	-	-	-	-	-	0.0%
All Other Revenue	-	-	-	-	-	-	0.0%
Total Revenues	-	-	-	-	-	-	0.0%
Full-Time Equivalents (FTEs)	-	-	-	-	-	-	0.0%