# **Extension Council**

<u>Mission</u>: Dedicated to a safe, competitive food and fiber system and to strong, healthy communities, families, and youth through integrated research, analysis, and education Angela Jones Sedgwick County Extension Director

7001 W. 21st Wichita, KS 67205 316.660.0105 angela.jones@sedgwick.gov

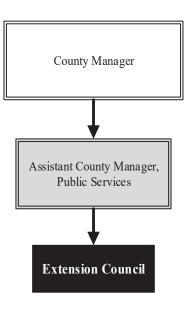
## Overview

The Sedgwick County Office of K-State Research & Extension focuses on the five challenges of water, health, global food systems, growing tomorrow's leaders, and community vitalization. Programs and demonstrations are provided through the areas of 4-H Youth Development, Agriculture/Horticulture and Natural Resources, Family and Consumer Science. Community and Development. Programs are supported with research from Kansas State University, and the Extension Council works in partnership with Sedgwick County, the State of Kansas, and the Federal Government (through K-State).

The Extension Council is comprised of 24 elected members, with each of the four program categories being represented by six members. From the council of 24 members, an Executive Board of nine members is elected.

# Highlights

4-H is committed to providing positive experiences for as many young people as possible, helping them "learn by doing" in a variety of ways.
In 2016, more than 10,000 Sedgwick County youth were served by 4-H programs, such as school enrichment lessons in local schools or 4-H clubs that meet monthly in special education classrooms



## Strategic Goals:

- Assist families in achieving a balance in their personal and community roles
- Improve viability of Sedgwick County agriculture and livestock production
- Assist youth in developing life skills to become selfdirecting adults
- Protect natural resources and the environment through targeted educational programming

- During the 2016 Medicare open enrollment period, 3,286 individuals were counseled
- Food and nutrition programs, reached more than 17,000 residents to improve their eating patterns and reduce the incidence of chronic and food borne illness





# Accomplishments and Priorities

## Accomplishments

In 2016, during Medicare Open Enrollment, the Senior Health Insurance Counseling of Kansas (SHICK) program reached 3,286 individuals and saved local citizens \$1.6 million dollars in health care costs.

Sedgwick County Master Gardener Volunteers contributed 19,256 volunteer hours in 2016, gained 5,579 hours of advanced training, and had over 75,381 contacts with the public through Master Gardener special events, educational programs, and garden tours. Master Gardeners answered more than 4,000 gardening questions via the Master Gardener Hotline and Walk-in Clinic.

The sugarcane aphid again threatened Kansas' sorghum crop. Sedgwick County Extension played a key role in identifying this pest and providing timely, research-based information to producers to protect valuable land. Estimated savings were in the millions. In addition, the agriculture agent provided County research for producers through replicated wheat variety plots, as well as many other in field test plots.

## **Priorities**

Sedgwick County Extension provides practical, research-based education to help people, businesses, and communities solve problems, develop skills, and build a better future. The focus in Kansas is on solving challenges in the state which include: 1) educating citizens on how to reduce the amount of water used by households, lawns, gardens, and agricultural production; 2) educating citizens on healthy eating habits and the importance of physical activity for a healthy lifestyle, as well as continuing to lead in providing SHICK programs and Medicare counseling to an aging population; 3) providing research–based information to help agriculture producers be efficient and effective in producing food to feed the world and encouraging local production and consumption of foods; 4) growing tomorrow's leaders through the 4-H program, which offers positive youth development to help young people develop into competent, capable, caring, contributing citizens; and 5) providing a multi-disciplinary approach to strengthen communities through programming in strong family relationships, youth involvement, community beautification, health and wellness, and community programs.



# Significant Budget Adjustments

There are no significant adjustments to the Extension Council's 2018 budget.

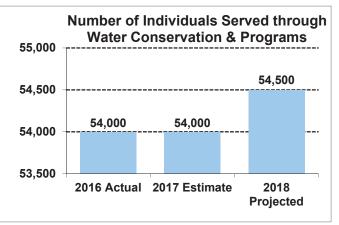


#### PERFORMANCE MEASURE HIGHLIGHTS

The following chart illustrates the Key Performance Indicator (KPI) of the Extension Council.

Number	of	individuals	served	through	water
programs	-				

• This measure outlines the number of individuals served through water conservation and quality programs.



Division Performance Measures	2016 Actual	2017 Est.	2018 Proj.
<b>Goal:</b> Assist families in achieving a balance in their personal and co	ommunity roles		
Individuals served through water conservation and quality programs	54,000	54,000	54,500
Individuals served through community vitalization programs	43,000	43,000	43,500
<b>Goal:</b> Improve sustainability and viability of Sedgwick County agri	oulture and livest	alt mus du sti an	
Individuals served through Food Systems programs (growing, quality, and safety)	63,000	63,000	64,500
<b>Goal:</b> Assist youth in developing life skills to become self-directing	r adults		
Youth and adults served through Growing Tomorrow's Leaders	28,000	28,000	29,500

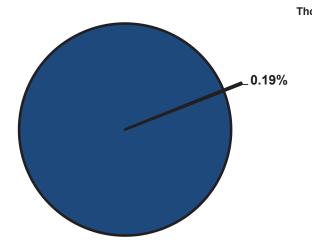


----- PTEs

#### **Divisional Graphical Summary**

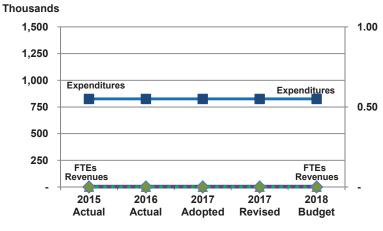
## Extension Council

Percent of Total County Operating Budget



## Expenditures, Program Revenue & FTEs

All Operating Funds



#### Budget Summary by Category

	2015	2016	2017	2017	2018	Amount Chg	% Chg
Expenditures	Actual	Actual	Adopted	Revised	Budget	'17 Rev'18	'17 Rev'18
Personnel	-	-	-	-	-	-	
Contractual Services	825,481	825,481	825,481	825,481	825,481	-	0.00%
Debt Service	-	-	-	-	-	-	
Commodities	-	-	-	-	-	-	
Capital Improvements	-	-	-	-	-	-	
Capital Equipment	-	-	-	-	-	-	
Interfund Transfers	-	-	-	-	-	-	
Total Expenditures	825,481	825,481	825,481	825,481	825,481	-	0.00%
Revenues							
Tax Revenues	-	-	-	-	-	-	
Licenses and Permits	-	-	-	-	-	-	
Intergovernmental	-	-	-	-	-	-	
Charges for Services	-	-	-	-	-	-	
All Other Revenue	-	-	-	-	-	-	
Total Revenues	-	-	-	-	-	-	
Full-Time Equivalents (FTEs)							
Property Tax Funded	-	-	-	-	-	-	
Non-Property Tax Funded	-	-	-	-	-	-	
Total FTEs	-	-	-	-	-	-	

#### Budget Summary by Fund

Fund General Fund	2015 Actual 825,481	<b>2016</b> Actual 825,481	2017 Adopted 825,481	2017 Revised 825,481	<b>2018</b> Budget 825,481	Amount Chg '17 Rev'18 -	<mark>% Chg '17 Rev'18</mark> 0.00%
Total Expenditures	825,481	825,481	825,481	825,481	825,481	-	0.00%



-

## Significant Budget Adjustments from Prior Year Revised Budget

Expenditures Revenues FTEs

-

					Fotur			
Budget Summary	by Progra	m						
Program	Fund	2015 Actual	2016 Actual	2017 Adopted	2017 Revised	2018 Budget	% Chg '17 Rev'18	2018 FTEs
Extension Council	110	825,481	825,481	825,481	825,481	825,481	0.00%	-

Total

Total



825,481

825,481

825,481

825,481

825,481

0.00%