Division on Aging - Housing

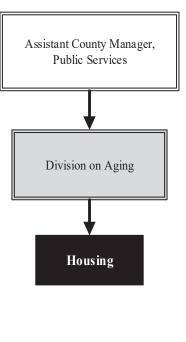
<u>Mission</u>: Sedgwick County Housing Division works to build healthy communities by increasing safe, fair, and affordable housing options for families and individuals living on very low to moderate incomes.

Annette Graham Director

2622 W. Central Ave., Suite 500 Wichita, KS 67203 316-660-5221 annette.graham@sedgwick.gov

Overview

Effective January 1, 2018, the Division on Aging - Housing consolidated with the City of Wichita's Housing program. The program is now named City of Wichita Housing & Community Services. The new location is 455 N. Main St., 10th floor, Wichita, KS 67202. The program can be reached at (316) 462-3700.



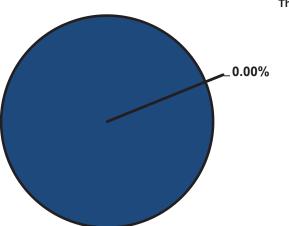
Significant Budget Adjustments

Funding for the Division on Aging - Housing program was eliminated in the 2018 budget.

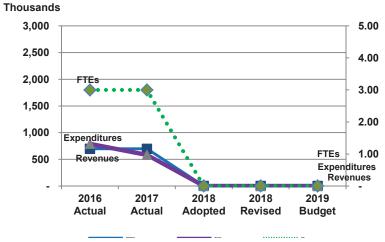


Divisional Graphical Summary





Expenditures, Program Revenue & FTEs



All Operating Funds

Budget Summary by Category

| | 2016 | 2017 | 2018 | 2018 | 2019 | Amount Chg | % Chg |
|------------------------------|---------|---------|---------|---------|--------|------------|------------|
| Expenditures | Actual | Actual | Adopted | Revised | Budget | '18 Rev'19 | '18 Rev'19 |
| Personnel | 127,432 | 102,303 | - | - | - | - | |
| Contractual Services | 569,345 | 594,712 | - | - | - | - | |
| Debt Service | - | - | - | - | - | - | |
| Commodities | 760 | 84 | - | - | - | - | |
| Capital Improvements | - | - | - | - | - | - | |
| Capital Equipment | - | - | - | - | - | - | |
| Interfund Transfers | - | - | - | - | - | - | |
| Total Expenditures | 697,537 | 697,100 | - | - | - | - | |
| Revenues | | | | | | | |
| Tax Revenues | - | - | - | - | - | - | |
| Licenses and Permits | - | - | - | - | - | - | |
| Intergovernmental | 766,961 | 576,577 | - | - | - | - | |
| Charges for Services | 100 | 236 | - | - | - | - | |
| All Other Revenue | 21,393 | 4,476 | - | - | - | - | |
| Total Revenues | 788,454 | 581,289 | - | - | - | - | |
| Full-Time Equivalents (FTEs) | | | | | | | |
| Property Tax Funded | 1.45 | 0.45 | - | - | - | - | |
| Non-Property Tax Funded | 1.55 | 2.55 | - | - | - | - | |
| Total FTEs | 3.00 | 3.00 | - | - | - | - | |

Budget Summary by Fund

| Fund | 2016 Actual | 2017 Actual | 2018 Adopted | 2018 Revised | 2019 Budget | Amount Chg '18 Rev'19 | % Chg '18 Rev'19 |
|--------------------|----------------|----------------|-----------------|-----------------|----------------|--------------------------|---------------------|
| General Fund | 32,448 | 33,290 | - | - | - | - | |
| Housing Grants | - | - | - | - | - | - | |
| HUD Grants | 665,089 | 663,809 | - | - | - | - | |
| | | | | | | | |
| Total Expenditures | 697,537 | 697,100 | - | - | - | - | |

Expenditures

Revenues

FTEs

-

Significant Budget Adjustments from Prior Year Revised Budget

Program consolidated with the City of Wichita in 2018

| Т | ota | al | |
|---|-----|----|--|
| | | | |

- -

| | | 2016 | 2017 | 2018 | 2018 | 2019 | % Chg | 2019 |
|----------------|------|---------|---------|---------|---------|--------|------------|------|
| Program | Fund | Actual | Actual | Adopted | Revised | Budget | '18 Rev'19 | FTEs |
| Housing | 110 | 32,448 | 33,290 | - | - | - | 0.00% | - |
| HUD Section 8 | 272 | 665,089 | 663,809 | - | - | - | 0.0% | - |
| Housing Grants | 273 | _ | - | - | - | - | 0.0% | - |
| - | | | | | | | | |
| | | | | | | | | |
| | | | | | | | | |
| | | | | | | | | |
| | | | | | | | | |
| | | | | | | | | |
| | | | | | | | | |
| | | | | | | | | |
| | | | | | | | | |
| | | | | | | | | |
| | | | | | | | | |
| | | | | | | | | |
| | | | | | | | | |
| | | | | | | | | |
| | | | | | | | | |
| | | | | | | | | |
| | | | | | | | | |
| | | | | | | | | |
| | | | | | | | | |
| | | | | | | | | |
| | | | | | | | | |
| | | | | | | | | |
| | | | | | | | | |
| Fotal | | 697,537 | 697,100 | - | | - | 0.00% | _ |

• Housing

The Housing Division promoted community and neighborhood vitality with revitalization services, tenant-based rental assistance, owneroccupied housing rehabilitation, and first-time homebuyer resources. The Division provided Section 8 rental assistance through the Sedgwick County Housing Authority in accordance with Federal rules and regulations to over 330 low and extremely low-income families in Sedgwick, Harvey, and Butler counties. The Housing Division transferred to the City of Wichita on January 1, 2018. The program is now named City of Wichita Housing & Community Services. The new location is 455 N. Main St., 10th Floor, Wichita, KS 67202, and they can be reached at (316) 462-3700.

Fund(s): County General Fund 110

| | 2016 | 2017 | 2018 | 2018 | 2019 | Amnt. Chg. | % Chg. |
|------------------------------|--------|--------|---------|---------|--------|------------|-----------|
| Expenditures | Actual | Actual | Adopted | Revised | Budget | '18 - '19 | '18 - '19 |
| Personnel | 31,036 | 33,246 | - | - | - | - | 0.0% |
| Contractual Services | 652 | (40) | - | - | - | - | 0.0% |
| Debt Service | - | - | - | - | - | - | 0.0% |
| Commodities | 760 | 84 | - | - | - | - | 0.0% |
| Capital Improvements | - | - | - | - | - | - | 0.0% |
| Capital Equipment | - | - | - | - | - | - | 0.0% |
| Interfund Transfers | - | - | - | - | - | - | 0.0% |
| Total Expenditures | 32,448 | 33,290 | - | - | - | - | 0.0% |
| Revenues | | | | | | | |
| Taxes | - | - | - | - | - | - | 0.0% |
| Intergovernmental | - | - | - | - | - | - | 0.0% |
| Charges For Service | - | - | - | - | - | - | 0.0% |
| All Other Revenue | - | - | - | - | - | - | 0.0% |
| Total Revenues | - | - | - | - | - | - | 0.0% |
| Full-Time Equivalents (FTEs) | 1.45 | 0.45 | - | - | - | - | 0.0% |

HUD Section 8

The Housing Authority was the core program of the Housing Division and received federal dollars directly from the U.S. Department of Housing and Urban Development (HUD) to assist more than 330 very low- and extremely low-income families with rental housing and, in some cases, utility payments. The Authority's jurisdiction covered Sedgwick County outside Wichita, and Butler and Harvey Counties.

Fund(s): Hud - Grants 272

| Expenditures | 2016 Actual | 2017 Actual | 2018 Adopted | 2018 Revised | 2019 Budget | Amnt. Chg. '18 - '19 | % Chg. '18 - '19 |
|------------------------------|----------------|----------------|-----------------|-----------------|----------------|-------------------------|---------------------|
| Personnel | 96,028 | 68,818 | Adopted | Revised | Buuger | 10-19 | 0.0% |
| | , | , | - | - | - | - | |
| Contractual Services | 568,693 | 594,752 | - | - | - | - | 0.0% |
| Debt Service | - | - | - | - | - | - | 0.0% |
| Commodities | 368 | 239 | - | - | - | - | 0.0% |
| Capital Improvements | - | - | - | - | - | - | 0.0% |
| Capital Equipment | - | - | - | - | - | - | 0.0% |
| Interfund Transfers | - | - | - | - | - | - | 0.0% |
| Total Expenditures | 665,089 | 663,809 | - | - | - | - | 0.0% |
| Revenues | | | | | | | |
| Taxes | - | - | - | - | - | - | 0.0% |
| Intergovernmental | 766,961 | 576,577 | - | - | - | - | 0.0% |
| Charges For Service | - | 236 | - | - | - | - | 0.0% |
| All Other Revenue | 21,393 | 4,476 | - | - | - | - | 0.0% |
| Total Revenues | 788,354 | 581,289 | - | - | - | - | 0.0% |
| Full-Time Equivalents (FTEs) | 1.55 | 2.55 | - | - | - | - | 0.0% |

• Housing Grants

The Housing Division administered the HOME Investment Partnership Program that rehabilitated homes belonging to low-income families residing in Sedgwick County outside the City of Wichita. The Neighborhood Stabilization Program grant was awarded to the Housing Division to acquire and redevelop foreclosed upon properties that might otherwise become sources of abandonment and blight within their communities and helped over thirty low-to-moderate income families achieve their dream of home ownership.

Fund(s): Housing - Grants 273

| Expenditures | 2016 Actual | 2017 Actual | 2018 Adopted | 2018 Revised | 2019 Budget | Amnt. Chg. '18 - '19 | % Chg. '18 - '19 |
|------------------------------|----------------|----------------|-----------------|-----------------|----------------|-------------------------|---------------------|
| Personnel | - | - | - | - | - | - | 0.0% |
| Contractual Services | - | - | - | - | - | - | 0.0% |
| Debt Service | - | - | - | - | - | - | 0.0% |
| Commodities | - | - | - | - | - | - | 0.0% |
| Capital Improvements | - | - | - | - | - | - | 0.0% |
| Capital Equipment | - | - | - | - | - | - | 0.0% |
| Interfund Transfers | - | - | - | - | - | - | 0.0% |
| Total Expenditures | - | - | - | - | - | - | 0.0% |
| Revenues | | | | | | | |
| Taxes | - | - | - | - | - | - | 0.0% |
| Intergovernmental | - | - | - | - | - | - | 0.0% |
| Charges For Service | 100 | - | - | - | - | - | 0.0% |
| All Other Revenue | - | - | - | - | - | - | 0.0% |
| Total Revenues | 100 | - | - | - | - | - | 0.0% |
| Full-Time Equivalents (FTEs) | - | - | - | - | - | - | 0.0% |