# Sedgwick County Zoo

<u>Mission</u>: To inspire discovery, appreciation, and respect for animals and nature.

Dr. Jeff Ettling Executive Director

5555 Zoo Blvd. Wichita, KS 67212 316.660.9453 jeff.ettling@scz.org

Be the pride of the

Meet the projected

community and the best

zoo possible by maximizing

the collective commitment and available resources of

attendance goal for 2019

Meet the projected per

revenue, expenses, and

membership sales for 2019

capita goal in lines of

Strategic Goals:

the Countv

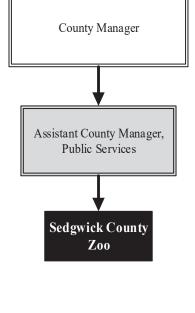
## Overview

The Zoo is funded through a unique partnership between Sedgwick County government and the Sedgwick County Zoological Society, Inc. and is formalized through 50-vear а operating agreement between the two. The Society operates the Zoo, sets membership and entrance fees and uses the revenue to pay most Zoo operating costs, determines what exhibits will be offered, and obtains funding to pay for new facilities. The County owns and insures the facilities. The County also provides funding for all County employees who work for the Zoo and funds half of the annual budgeted capital improvement project expenditures.

The 247-acre Sedgwick County Zoo opened in 1971 and has been ranked among the best zoos in the world. Displaying more than 3,000 animals of nearly 400 species, the Zoo is the number one outdoor tourist attraction in Kansas.

## Highlights

 Special annual events include:
Zoobilee, The Night of the Living Zoo, Easter Eggstravaganza, Party for the Planet, Monkey Butt Poker
Run, World Penguin Day, Twilight Tuesdays, Cinco De Mayo Celebration, and Mother's and Father's Day
Celebrations



- Accredited by the Association of Zoos & Aquariums (AZA) since 1981
- 2017 AZA SAFE Saving Animals from Extinction -Conservator, Founders Circle
- 2017 Judges Award SCZ Elephants of the Zambezi River Exhibit - American Concrete Institute



# Accomplishments and Priorities

## Accomplishments

The Sedgwick County Zoo has been recognized with national and international awards for support of field conservation programs and successful breeding of rare and endangered species. The Zoo has the 13th largest animal collection in all North American AZA facilities. The collection includes the 13th largest of both species and specimens, including amphibians, reptiles, birds, and mammals.

Annual Zoo Attendance 2010 - 2017:

2010:548,9192011:553,0982012:515,6342013:511,3062014:527,9812015:581,7732016:710,6292017:581,227

## **Strategic Results**

The Zoo offers education programs for all ages, sponsors special events for the public, accommodates after-hour rentals for corporate events, and provides volunteer opportunities for more than 800 individuals. In addition to recreational opportunities, Sedgwick County Zoo is dedicated to the conservation of natural heritage and is active in the preservation of both zoo and wild animals.

The Zoo has a continued emphasis on capital and infrastructure development and maintenance, and in 2018, the Zoo worked with Zoo Advisors and GLMV Architecture to complete Strategic Master Planning. The Zoo's infrastructure and improvement amounts since 2010 total:

2010: \$367,7320 2011: \$120,236 2012: \$839,804 2013: \$1,282,414 2014: \$5,137,530 2015: \$9,336,904 2016: \$1,975,733 2017: \$690,149



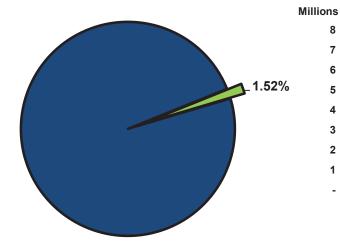
## **Significant Budget Adjustments**

There are no significant adjustments to the Sedgwick County Zoo's 2019 budget.

#### **Divisional Graphical Summary**

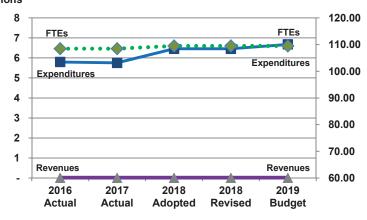
### Sedgwick County Zoo

Percent of Total County Operating Budget



### Expenditures, Program Revenue & FTEs

All Operating Funds



#### Budget Summary by Category

	2016	2017	2018	2018	2019	Amount Chg	% Chg
Expenditures	Actual	Actual	Adopted	Revised	Budget	'18 Rev'19	'18 Rev'19
Personnel	5,797,291	5,752,232	6,058,275	6,058,275	6,275,839	217,564	3.59%
Contractual Services	-	-	398,993	398,993	400,900	1,907	0.48%
Debt Service	-	-	-	-	-	-	
Commodities	-	-	-	-		-	
Capital Improvements	-	-	-	-		-	
Capital Equipment	_	_	_	_	_	_	
Interfund Transfers	-	-	-	-	-	-	
Total Expenditures	5,797,291	5,752,232	6,457,268	6,457,268	6,676,739	219,471	3.40%
Revenues							
Tax Revenues	-	-	-	-	-	-	
Licenses and Permits	-	-	-	-	-	-	
Intergovernmental	-	-	-	-	-	-	
Charges for Services	-	-	-	-	-	-	
All Other Revenue	-	-	-	-	-	-	
Total Revenues	-	-	-	-	-	-	
Full-Time Equivalents (FTEs)							
Property Tax Funded	108.50	108.50	109.50	109.50	109.50	-	0.00%
Non-Property Tax Funded	-	-	-	-	-	-	
Total FTEs	108.50	108.50	109.50	109.50	109.50	-	0.00%

#### Budget Summary by Fund

Fund	2016 Actual	2017 Actual	2018 Adopted	2018 Revised	2019 Budget	Amount Chg '18 Rev'19	% Chg '18 Rev'19
General Fund	5,797,291	5,752,232	6,457,268	6,457,268	6,676,739	219,471	3.40%
Total Expenditures	5,797,291	5,752,232	6,457,268	6,457,268	6,676,739	219,471	3.40%

#### Significant Budget Adjustments from Prior Year Revised Budget

5,797,291

5,752,232

6,457,268

6,457,268

6,676,739

3.40%

Expenditures Revenues FTEs

-

-

Budget Summary by	Progra							
Program	Fund	2016 Actual	2017 Actual	2018 Adopted	2018 Revised	2019 Budget	% Chg '18 Rev'19	2019 FTEs
Sedgwick County Zoo	110	5,797,291	5,752,232	6,457,268	6,457,268	6,676,739	3.40%	109.50

Total

109.50

#### Personnel Summary By Fund

			Budgeted Co	Budgeted Compensation Comparison			FTE Comparison		
		- · ·	2018	2018	2019	2018	2018	2019	
Position Titles	Fund	Grade	Adopted	Revised	Budget	Adopted	Revised	Budget	
Zoo Executive Director	110	CONTRACT	100,000	128,125	128,125	1.00	1.00	1.00	
Deputy Zoo Director	110	GRADE138	107,321	108,155	108,155	1.00	1.00	1.00	
Veterinarian	110	GRADE136	98,319	98,951	98,951	1.00	1.00	1.00	
Assistant Veterinarian	110	GRADE133	81,503	83,541	83,541	1.00	1.00	1.00	
Zoo Operations Coordinator	110	GRADE131	58,777	60,246	60,246	1.00	1.00	1.00	
Curator	110	GRADE130	386,491	393,072	393,072	6.00	6.00	6.00	
Elephant Manager	110	GRADE129	49,538	50,776	50,776	1.00	1.00	1.00	
Administrative Officer	110	GRADE124	55,164	54,620	54,620	1.00	1.00	1.00	
Horticulture Supervisor	110	GRADE123	44,976	46,093	46,093	1.00	1.00	1.00	
Maintenance Supervisor	110	GRADE123	35,628	36,519	36,519	1.00	1.00	1.00	
Senior Zookeeper	110	GRADE123	391,778	399,601	399,601	9.00	9.00	9.00	
Zoo Registrar	110	GRADE123	52,601	52,510	52,510	1.00	1.00	1.00	
Graphic Artist	110	GRADE121	76,781	78,701	78,701	2.00	2.00	2.00	
Veterinary Technician	110	GRADE120	73,570	64,659	64,659	2.00	2.00	2.00	
Bookkeeper	110	GRADE119	32,714	33,532	33,532	1.00	1.00	1.00	
Education Specialist	110	GRADE119	107,707	111,896	111,896	3.00	3.00	3.00	
Zookeeper	110	GRADE119	1,514,613	1,552,200	1,552,200	47.00	47.00	47.00	
Fiscal Associate	110	GRADE118	31,579	32,367	32,367	1.00	1.00	1.00	
Office Specialist	110	GRADE117	30,318	31,077	31,077	1.00	1.00	1.00	
Tropical Gardener	110	GRADE117	35,880	36,776	36,776	1.00	1.00	1.00	
Zoo Maintenance Worker	110	GRADE117	206,120	203,180	203,180	7.00	7.00	7.00	
Horticulturist	110	GRADE115	174,419	178,531	178,531	7.00	7.00	7.00	
Senior Custodian	110	GRADE115	32,300	33,068	33,068	1.00	1.00	1.00	
Zoo Custodian	110	GRADE111	81,852	82,763	82,763	3.00	3.00	3.00	
PT Relief Zoo	110	EXCEPT	56,160	43,376	43,376	3.00	3.00	3.00	
PT Service Maintenance	110	EXCEPT	37,440	38,376	38,376	2.00	2.00	2.00	
PT Zookeeper	110	EXCEPT	9,360	2,500	2,500	0.50	0.50	0.50	
Temporary Groundskeeper	110	EXCEPT	9,360	9,594	9,594	0.50	0.50	0.50	
Temporary Zookeeper	110	EXCEPT	7,500	7,500	7,500	1.50	1.50	1.50	
Temporary Service Maintenance	110	EXCEPT	18,720	12,094	12,094	1.00	1.00	1.00	

Subtotal

Add:

Budgeted Personnel Savings Compensation Adjustments Overtime/On Call/Holiday Pay Benefits 4,064,397

188,372

2,023,070

6,275,839

109.50

109.50

**Total Personnel Budget** 

109.50