

Sedgwick County Division of Public Services October 2019 Departmental Highlights Report

Options Counseling	JAN	FEB	MAR	APR	MAY	JUN	JUL	AUG	SEP	ост	NOV	DEC	TOTAL	AVG
2019	404	352	368	396	364	247	262	91	66	64			2,614	261
2018	347	347	367	541	396	344	361	361	252	432	333	342	4,423	369
2017	439	403	465	375	421	403	309	368	303	281	281	241	4,289	357
2016	349	339	375	354	506	384	317	395	297	343	319	381	4,359	363
Information & Referral Assistance (I&RA)	JAN	FEB	MAR	APR	ΜΑΥ	JUN	JUL	AUG	SEP	ост	NOV	DEC	TOTAL	AVG
2019	2,984	2,668	2,767	2,718	2,716	2,691	3,015	2,945	3,120	3,346			28,970	2,897
2018	3,314	2,161	3,117	2,021	3,134	3,258	3,035	3,299	2,794	3,793	3,054	2,433	35,413	2,951
2017	3,702	3,160	3,678	3,141	3,555	4,118	3,618	4,037	3,481	4,114	4,114	2,737	43,455	3,621
2016	3,298	3,182	3,177	3,595	3,595	3,761	3,483	4,935	4,210	3,063	1,977	2,964	41,240	3,437
Medicaid Waiver Assessment	JAN	FEB	MAR	APR	MAY	JUN	JUL	AUG	SEP	ост	NOV	DEC	TOTAL	AVG
2019	581	495	561	566	542	474	540	589	551	637			5,536	554
2018	633	601	608	619	589	511	581	563	453	622	457	493	6,730	561
2017	531	483	628	548	548	565	443	569	552	494	543	613	6,517	543
2016	433	464	461	481	443	488	519	577	520	503	422	504	5,815	485
Home Delivered Meals, Mill Levy	JAN	FEB	MAR	APR	MAY	JUN	JUL	AUG	SEP	ост	NOV	DEC	TOTAL	AVG
2019	3,590	3.444	3.596	3,563	3.567	3.380	3.974	4.457	3,792	4.378	NOV	DEC	37,741	3.774
2013	3,948	3,468	3,887	3,800	4.113	3,664	3,819	4,437	3,312	3,962	3,371	3,516	45,007	3,751
2013	3,540	3,294	3,865	3,491	4,115	4,125	3,320	4,147	3,467	3,954	4,115	3,850	45,194	3,766
2016	3,348	3,208	3,411	3,082	3,273	3,230	3,569	4,128	3,613	3,802	3,765	4,203	42,632	3,553
Sedgwick County	0,010	0,200	0,111	0,002	0,270	0,200	0,000	1,120	0,010	0,002	0,700	1,200	12,002	0,000
Transportation (SCT)	JAN	FEB	MAR	APR	MAY	JUN	JUL	AUG	SEP	ост	NOV	DEC	TOTAL	AVG
2019	1,274	1,161	1,266	1,277	1,320	1,446	1,536	1,471	1,645	1,535			13,931	1,393
2018	1,330	1,217	1,250	1,497	1,486	1,392	1,466	1,382	1,541	1,434	1,338	1,097	16,430	1,369
2017	1,434	1,459	1,625	1,547	1,584	1,652	1,540	1,717	2,169	1,617	1,395	1,280	19,019	1,585
2016	1,277	1,533	1,486	1,385	1,463	1,531	1,450	1,006	1,600	1,551	1,487	1,323	17,092	1,424

Department on Aging

- The Kansas Silver Haired Legislature (SHL) is composed of representatives over age 60 elected by seniors in the district. Delegates develop bills and resolutions focused on concerns of older adults to present to the Legislature and Governor. The Director and local Silver Haired Legislators attended the 37th Annual Session in Topeka on October 2 attending the annual banquet in conjunction with legislative sessions.
- Governor Laura Kelly established by executive order a taskforce charged with assessing the current and future impact of Alzheimer's disease on Kansas residents. The Director was appointed by Senator Anthony Hensley to be a member of the Alzheimer's Taskforce representing the Kansas Association of Area Agencies on Aging and Disabilities (K4AD), the first meeting was held October 28 in Topeka. In addition, the Director will serve on two subcommittees: Rural Issues and Dementia Care. The taskforce will draft a report with recommendations due to the Governor and the Legislature by January 13, 2020.



COMCARE

Crisis Observation Unit	JAN	FEB	MAR	APR	MAY	JUN	JUL	AUG	SEP	OCT	NOV	DEC	TOTAL	AVG
2019	86	60	81	90	74	70	77	81	83	79			781	78
2018	78	70	70	81	77	63	76	89	84	90	77	75	930	78
2017	83	65	90	82	82	86	96	98	80	83	68	63	976	81
2016	100	91	99	85	93	102	104	80	94	87	86	75	1096	91
2015	1	30	89	101	112	123	121	122	88	91	84	95	1057	88
Children's Crisis Unit	JAN	FEB	MAR	APR	MAY	JUN	JUL	AUG	SEP	OCT	NOV	DEC	TOTAL	AVG
2019	3	2	1	4	3	5	0	2	2	4			26	3
2018	7	3	6	8	2	2	0	4	3	1	2	1	39	3
2017	0	0	7	6	5	3	1	4	6	5	6	4	47	4
2016	8	9	12	8	5	10	2	3	1	0	0	0	58	5
2015	5	13	5	9	12	8	7	6	3	6	9	8	91	8
Sobering Unit	JAN	FEB	MAR	APR	MAY	JUN	JUL	AUG	SEP	OCT	NOV	DEC	TOTAL	AVG
2019	28	19	26	27	65	76	78	102	86	102			609	61
2018	33	28	32	25	27	37	32	26	34	22	25	20	341	28
2017	51	40	64	36	30	45	42	42	29	38	25	26	468	39
2016	27	26	37	28	30	39	20	32	32	36	40	32	379	32
2015	N/A	10	56	25	30	43	22	45	22	22	35	28	338	31
Detox Unit	JAN	FEB	MAR	APR	MAY	JUN	JUL	AUG	SEP	OCT	NOV	DEC	TOTAL	AVG
2019	76	71	81	105	111	91	83	93	81	86			878	88
2018	99	95	89	100	102	84	114	110	98	92	92	92	1167	97
2017	84	79	92	85	89	99	121	121	113	96	98	94	1171	98
2016	61	65	57	68	61	57	49	45	65	79	86	69	762	64
2015	N/A	N/A	N/A	N/A	20	49	43	54	64	58	54	69	411	51
Crisis Stabilization Unit	JAN	FEB	MAR	APR	MAY	JUN	JUL	AUG	SEP	OCT	NOV	DEC	TOTAL	AVG
2019	17	16	14	14	16	17	19	25	18	16			172	17
2018	30	19	22	17	23	13	22	22	21	20	19	14	242	20
Morris Place Clients	JAN	FEB	MAR	APR	MAY	JUN	JUL	AUG	SEP	ОСТ	NOV	DEC	TOTAL	AVG
2019	з	4	5	8	12	9	11	11	9	7			79	8
2018	1	4	3	3	3	3	2	5	1	2	1	2	30	3

- No update on suspension vs. termination of the medical card this change was to be implemented on July 1, 2019, but no communication has been released. This is an important change for persons releasing from detention facilities and state hospitals, as coverage would resume upon discharge/release rather than having to start the process over.
- Follow up to the Legislative Bus Tour that occurred Sept 9 11, 2019: COMCARE along with the Association of Community Mental Health Centers, Central Kansas and High Plains were invited to testify at the Legislative Budget Committee meeting on Oct. 2, 2019. Committee members were very engaged in asking questions and recognizing the needs of the community mental health system. They also had representation from the state hospitals and corrections testify to cover the diversity of locations they visited during the bus tour. We see it as promising that we were invited to testify for the interim committee and hope it sparks many more opportunities to testify during the legislative session.
- KVC has made the business decision to close state hospital beds in Hays effective the end of this month. This means youth from western Kansas will now have to travel for inpatient care. Legislators are appropriately concerned about this change of events and are asking KDADS lots of questions. In addition, KVC is regularly at capacity in the Wichita location based on current staffing and is actively recruiting to hire more staff.



- ICT -1 wraps up the 90-day pilot on Oct. 30. No decision will be made until the 90 day review meeting on Nov. 7th, thus the team may not be riding for a week until it is determined the program will continue through the end of the year. We are working with Ascension Via Christi on direct admits to their POU from ICT -1.
- As you may recall the Board of County Commissioners approved the 2020 budget at their July 17 meeting. Included in the approved budget were six positions for COMCARE – including two clinicians and two case managers to increase our ability to complete mobile crisis visits as well as an additional program manager and team supervisor to support our providers in evenings and weekends. We will start posting positions in a couple weeks knowing it will take time to recruit and fill these positions.
- COMCARE hosted Zack McDermott and his Mom Cindy on Oct. 17. Turnout was good and the audience engaged in substantive conversation with our guest speakers. Maggie will add to this in her report out.
- We are at the point in our new electronic record implementation that staff training will begin on Nov. 1. Our go live date remains Jan. 1, 2019. Several of us will be at Crisis on New Year's Eve to support staff come midnight Jan. 1 navigate this transition. As with any software implementation, we have had our highs and lows and are still working on through some issues. Earlier this month we had two staff visit a peer organization in New Jersey that we have worked closely with for over a decade. They went live July 1 and offered to walk through their lessons learned and where to place focus prior to and after go live.
- We continue to work on recruitment issues including securing enough clinicians for the schools in the school mental health intervention program. Applicants are limited making it tough to adequately cover the locations several of our staff were recruited by the school districts to fill their positions



Sedgwick County... working for you

<u>SCDDO</u>

Total Individuals Eligible	JAN	FEB	MAR	APR	MAY	JUN	JULY	AUG	SEPT	OCT	NOV	DEC	AVG
2019	2534	2530	2540	2549	2543	2547	2554	2562	2564	2573			2550
2018	2525	2514	2517	2520	2523	2529	2543	2543	2544	2532	2533	2535	2530
2017	2566	2565	2559	2542	2543	2544	2547	2553	2556	2556	2516	2520	2547
Individuals Waiting for Services	JAN	FEB	MAR	APR	MAY	JUN	JULY	AUG	SEPT	ОСТ	NOV	DEC	AVG
2019	935	932	946	955	946	952	954	901	955	967			944
2018	949	916	919	924	918	866	904	928	930	932	937	936	922
2017	984	980	970	932	934	902	906	978	981	958	937	942	950
Options Counseling Transactions	JAN	FEB	MAR	APR	MAY	JUN	JULY	AUG	SEPT	ОСТ	NOV	DEC	AVG
2019	36	83	66	74	60	52	68	60	66	74			64
2018	106	70	65	70	60	99	94	53	56	73	39	39	69
2017	48	36	72	53	70	80	48	77	62	107	95	101	71
Intakes Completed	JAN	FEB	MAR	APR	MAY	JUN	JULY	AUG	SEPT	ОСТ	NOV	DEC	AVG
2019	11	7	11	9	15	4	4	8	8	11			9
2018	16	9	10	9	7	8	11	17	8	10	10	6	10
2017	6	6	11	7	12	7	13	13	11	13	11	13	10
Functional Assessments Completed	JAN	FEB	MAR	APR	MAY	JUN	JULY	AUG	SEPT	ОСТ	NOV	DEC	AVG
2019	164	138	155	148	136	162	169	162	174	162			157
2018	163	135	154	148	168	149	150	163	163	166	165	162	157
2017	220	150	193	223	174	186	207	207	216	226	179	198	198

• During the month of October, Sedgwick County Developmental Disability Organization (SCDDO) Quality Assurance Staff completed two-day program visits.

- Jeannette Livingston, Assistant SCDDO Director, presented on the role of community developmental disability organizations (CDDO's) and the system of service and supports for individuals with intellectual/developmental disabilities (IDD) for local Adult Protective Services (APS) staff. The SCDDO interacts with APS on a variety of issues including crisis access requests and follow up to critical incident reports. The issue of lack of guardianship for some individuals with significant functional impairments in the SCDDO system was a topic of extended discussion. APS staff offered some helpful suggestions for these situations.
- SCDDO hosted the Behavioral Health Advisory Workgroup lunch and learn training series in October. The sessions focused on community issues that affect individuals with co-occurring IDD and mental health disorders. Topics included Truancy, Transition & Challenging Behaviors, Housing in Sedgwick County, Behavioral Health Crisis, and Navigating the Legal system.
- Dee Nighswonger, Director, participated in the Plenary Session during the NADD 36th Annual Conference. Dee was part of a panel invited to provide updates to the conference attendees on the NADD Specialty Clinical Certification Badge series offered in partnership with SCDDO, NADD, and WSU. Fall enrollment for the first three badges continues to be open through Nov. 19 with Spring enrollment opening mid-November.



- A number of SCDDO staff participated in the InterHab Annual Power Up! Conference held in Wichita this year.
- At the October Affiliate Directors Meeting, Dr. Melissa Walker with Wichita State University presented the initial findings from the "Assessment of Capacity to Meet Transportation Needs of Persons Who Experience Intellectual & Developmental Disability in Sedgwick County." SCDDO contracted with Dr. Walker to review the current transportation system and whether it adequately meets the unique needs of individuals with IDD. The study found that since a change in transit funding was made a few years ago, IDD providers have reduced the number of trips they provide and implemented geographic boundaries. Transportation outside the city limits of Wichita is particularly limited. Persons served identified several transportation barriers including the limited hours of operation of the current transit system, not feeling comfortable using public transit, lack of options to get in and out of the city and that taxies are too expensive. Dr. Walker also outlined a number of transportation alternatives to consider improving the transit system in Sedgwick County.
- Disability: IN Greater Wichita hosted the 2019 FORUM October 22. Session included subjects on Veteran Relations: Filling the Skills Gap, Microsoft Suite Accessibility, ADA & the Interactive Process & Being Intentional. Anne Hirsh the Co-Director of the Job Accommodation Network (JAN) provided the keynote address for the FORUM. JAN is an internationally recognized authority on ADA accommodations. They have worked with fortune 500 companies as well as small businesses and employees making sure that accommodations are reasonable and attainable for all parties. JAN is also well known in the Human Resources world for hundreds of published articles focused on accommodations. The keynote address focused on Tools, Techniques and Technologies for creating Inclusive Workplaces.

Health Department*

- Epidemiology:
 - On October 3, one Epidemiology staff member jointly presented with a KU School of Medicine-Wichita Psychiatry Associate Professor at the Kansas Prevention Conference. The presentation, titled "Local Suicide Trends: Development of a Case File Abstraction Process to Track Sedgwick County Suicide Data," presented an overview of improvements that were made to the Sedgwick County Suicide Prevention Coalition's suicide death data tracking and reporting methods.
 - On October 9, two Epidemiology staff members attending Medical HAZMAT and Decontamination training. The training provided Epidemiology staff with information about proper chemical storage and actions that can be taken in the event of a HAZMAT incident.
 - On October 31, one Epidemiology Staff Member and the STI and TB Program Manager participated in the Teen Drug Summit. They provided educational materials about vaping, STI, and other disease prevention to approximately 500 teens.



- <u>General Clinic</u>: A clinic representative went to Haysville Resource Fair on October 24 to provide information on the services we provide.
- <u>Immunizations</u>: The best way to prevent Influenza (Flu) is by getting a flu vaccine each year. This contagious respiratory illness is caused by influenza viruses that infect the nose, throat, and sometimes the lungs (CDC, 2019). During the month of October, Immunization staff administered 200 flu shots to uninsured adults during the Asian Wellness Health Fair and 63 uninsured adults received flu shots during the Café Con Leche Health Fair. Immunization staff also attended the City of Life Church's indigent clinic on Sunday, October 20 and administered 25 flu shots to homeless adults. Flu shots given were at no cost to uninsured adults using vaccines provided by the Kansas Department of Health & Environment (KDHE). Sedgwick County Health Department (HD) and Human Resources (HR) teamed up to provide flu shots for Sedgwick County Employees. A total of 248 no cost flu shots were administered to employees during the month of October.

*Please see attached Sedgwick County Health Department Reports.



Sedgwick County... working for you

Selected Kans	Sedgwick County Division of Health Selected Kansas Notifiable Conditions Number of New Investigations by Date Investigation Started ^{a.}										
	2019 October	2018 October	2019 YTD	2018 YTD	4 Year Average Per Month						
Bloodborne Transmission											
Hepatitis B, chronic	9	23	105	163	15						
Hepatitis B, follow newborn of positive mom	0	5	15	23	2						
Hepatitis C, chronic	32	32	252	163	28						
Foodborne and Waterborne Transmission											
Campylobacteriosis	9	9	81	83	7						
Shiga toxin-producing Escherichia coli ^{b.}	0	0	27	23	2						
Salmonellosis ^{b.}	6	6	37	57	4						
Other Reportable Conditions											
Elevated Blood Lead ^{c.}	5	13	93	128	Not available ^{c.}						
Respiratory/Droplet Transmission											
Pertussis	1	8	40	63	7						
Streptococcus pneumoniae, invasive disease	4	2	56	59	5						
Tuberculosis - new active, suspect, and TB disease	5	0	60	38	23 ^{e.}						
Varicella (chickenpox)	5	14	48	76	7						
Sexual Transmission ^{d.}											
Syphilis ^{f.}	25	33 ^{g.}	371 ^{h.}	470 ^{g.}	86 ^{e.}						
HIV/AIDS ^{f.}	8	9 ^{g.}	83 ^h	203 ^{g.}	26 ^{e.}						
Vector-Borne Transmission											
Lyme disease	1	3	18	14	2						
Spotted fever rickettsiosis	7	1	36	20	2						
West Nile virus, non-neuroinvasive	0	1	5	3	1						

^{a.} The most commonly reported notifiable conditions are listed in this table which shows the investigations performed by Sedgwick County staff (an indicator of workload and potential outbreaks). The numbers include suspect, probable and confirmed cases; people with positive screening tests; and contacts of cases.

^{b.} Beginning January 2016, reports of salmonellosis or Shiga toxin-producing *E. coli* infection are investigated by KDHE and are shown on the table.

^{c.} Beginning April 1, 2016, all elevated blood lead reports of $\geq 5 \ \mu g/dL$ are investigated by SCDOH staff. From January 1, 2014 through March 31, 2016 elevated blood lead reports of $\geq 10 \ \mu g/dL$ were investigated.

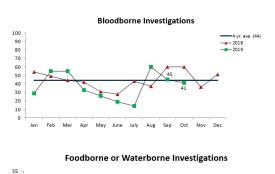
^{d.} In cooperation with the Kansas Department of Health and Environment, Sedgwick County staff performs investigations of syphilis and HIV/AIDS in 57 Kansas counties. These data are shown in the table. Beginning January 2016, chlamydia and gonorrhea reports are investigated by KDHE (<u>http://www.kdheks.gov/sti_hiv/sti_reports.htm</u>).


^{e.} Two year average per month.

^{f.} Both 2016 and 2017 investigations are calculated using a new methodology (by date report created in case management system).

g. 2016 reflects Sedgwick County staff shortages and training of new investigators.

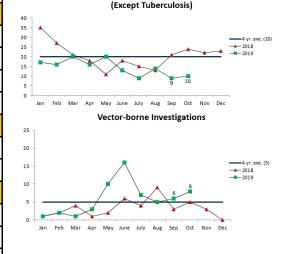
Monthly Trends of the Selected Investigations Shown on the Table







Respiratory/Droplet Investigations



Disease Intervention Specialist Assignment Areas



Sedgwick County Disease Intervention Specialists Investigate Sexually Transmitted Infections in the 57 Counties Shown in Red (C)

Sedgwick County Health Department

Selected Kansas Notifiable Disease Conditions

Quarterly Report - Number of Cases by Date of Onset or Surrogate Date a.

	201	9	2018	8	201	8	20	017
	July-Sept.	YTD	July-Sept.	YTD	July-Sept.	July- Sept.	YTD	July-Sept.
Bloodborne Transmission								
Hepatitis B, chronic ^{b.}	1	2	2	11	3	2	11	3
Hepatitis C, chronic ^{b.}	52	164	68	187	56	68	187	56
Foodborne and Waterborne Transmission								
Campylobacteriosis ^{c.}	41	65	34	82	26	34	82	26
Giardiasis ^e	8	15	7	15	3	7	15	3
Salmonellosis ^{c.}	17	26	16	53	18	16	53	18
Respiratory/Droplet Transmission								
Pertussis ^{c.}	11	20	12	33	11	12	33	11
Streptococcus pneumoniae, invasive disease b.	6	44	6	58	8	6	58	8
Tuberculosis, active disease ^{d.}	2	8	1	4	2	1	4	2
Tuberculosis infection ^{e.}	28	69	26	76	28	26	76	28
Varicella (chickenpox) ^{c.}	5	23	14	47	6	14	47	6
Vector-Borne Transmission								
Lyme disease ^{c.}	3	3	1	1	3	1	1	3
Rocky Mountain spotted fever c.	2	5	4	10	2	4	10	2
West Nile virus, neuroinvasive ^{c.}	2	2	1	1	1	1	1	1
West Nile virus, non-neuroinvasive ^{c.}	0	0	0	0	0	0	0	0

^{a.} Selected reported notifiable conditions are listed in this table which shows the number of confirmed and probable cases in Sedgwick County. Case numbers are subject to change. The table shows the number of cases in Sedgwick County, by month of onset or surrogate date, which are completed and

which meet the probable and/or confirmed case definitions used by the Centers for Disease Control and Prevention (CDC). CDC case definitions are available at http://www.cdc.gov/mmwr/preview/mmwrhtml/00047449.htm. Data reported are likely an underestimate of the actual number of cases in the community due to incomplete disease reporting and strict, standardized public health case definitions. The numbers in this table do not include all investigations.

b. Confirmed cases are reported for this disease.

c. Probable and confirmed cases are reported for this disease.

d. Actual case determination for tuberculosis disease is not made until the end of each year, and the number reported on this table may not match the number of clients the health department has treated as tuberculosis cases.

e. This number represents new LTBI cases that were seen in the Sedgwick County TB clinic and evaluated for treatment. Neither CDC nor the Kansas Department of Health and Environment track the number of people with tuberculosis infection (screen test positive and undergoing treatment but no active disease).

Selected Activities Workload Report

Sedgwick County...

working for you

SEDGWICK COUNTY HEALTH DEPARTMENT

October 2019

Page 1 of 2

Activi	Program	Oct	Oct	YTD	YTD	Ar	Annual Totals		Reason for Variance 2018-2019
ty	riogram	2019	2018	2019	2018	2018	2017	2016	
	Children's Dental Clinic – on-site services	113	110	882	803	933	958	1,045	
	Children's Dental Clinic – off-site screenings ²	35	19	202	208	18,920	17,744	15,777	Offsite screenings fluctuate from month-to-month.
rs ¹	Early Detection Works ³	53	38	243	196	232	430	430	We are now able to enroll our qualifying Family Planning patients into the EDW program instead of waiting for EDW to enroll them in the EDW program.
nte	Family Planning	448	416	4,566	4,504	5,250	5,445	5,438	
Clinical Encounters ¹	Healthy Babies	643	545	6,983	5,466	6,030	6,053	7,268	SCHD program procedure change instituted in January increased the number of home visits to better serve clients, especially those at high risk.
inica	Immunizations & Health Screenings	2,160	2,749	10,054	11,460	13,303	11,075	12,614	Immunization encounters can fluctuate for no obvious reason.
C	Maternal Child Health Care Coordination (MCHCC)	57	50	673	638	1,424	932	835	Monthly increase was due to more adolescent clients seen in Family Planning and/or Sexually Transmitted Infection Clinics.
	Sexually Transmitted Infections Clinic	218	187	2,166	2,106	2,510	2,600	3,020	Monthly increase was due to increase in positive cases of STIs and subsequent follow-up treatment.
	Tuberculosis Control	323	188	2,008	1,805	1,986	3,033	3,050	Increase in active cases in 2019 increased the number of investigations.
	Women, Infants, & Children (WIC)	4028	3491	41,008	34,558	92,301	101,927	105,349	Caseload varies month to month.
+	Children's Dental Clinic	86	89	341	301	320	335	334	Increase in clients due to increased efforts to educate community partners on patient eligibility requirements and how to connect patients for services.
nts	Early Detection Works ³	48	32	227	178	209	397	410	
Clie	Family Planning	431	403	2,618	2,664	2,879	2,971	2,905	
Unduplicated Clients ⁴	Healthy Babies Program – Primary Parent	417	428	742	658	1,255	1,000	1,000	Increase in clients in 2019 due to ongoing recruitment events.
plic	Immunizations & Health Screenings	2,109	2,664	8,047	8,773	9,956	8,337	8,940	
Undu	Maternal Child Health Care Coordination (MCHCC)	57	50	673	638	1,392	881	800	
	Sexually Transmitted Infections Clinic	198	177	1,640	1,602	1,858	1,993	2,262	
	Tuberculosis Control	90	103	290	330	355	357	363	Reports of disease fluctuate month to month

Published: 12-6-2019

¹ Clinical Encounters are documented face-to-face or over-the-phone contact between a SCHD client and a SCHD healthcare provider/practitioner for the purpose of providing healthcare service or assessing client health status.

² Off-site dental screenings are performed at Sedgwick County schools, health fairs and the Sedgwick County Juvenile Detention facility.

³ Early Detection Works is a program that provides breast & cervical cancer screening for women who qualify.

⁴ Unduplicated clients are the number of clients served. Each client is counted once during the reporting timeframe.

Activity	Dreament	Oct	Oct	YTD	YTD	An	nual Tot	als	Dessen for Verience
Activity	Program	2019	2018	2019	2018	2018	2017	2016	Reason for Variance
tory s ⁵	Tests sent out and performed in-house on SCHD clients	1,336	1,292	14,579	14,776	17,617	18,784	21,676	
Laboratory Tests ⁵	Tests performed as contracted reference laboratory for clinics other than SCHD	346	386	3,142	3,353	3,939	3,267	3,014	In October 2018, the outside clinics sent an increased number of specimens for SCHD to test.
JS	Animal Control – All	155	257	1971	3012	3,547	2,168	2,040	Service calls fluctuate from month to month.
tior	Animal Control – Animal bite	4	1	17	34	42	54	34	Reports fluctuate month to month
igat	Epidemiology	79	126	926	1,040	1,223	1,346	,	Reports of disease fluctuate month to month
New Investigations 6	Sexually Transmitted Infection (STI) Control	33	42	545	673	893	1,542		Personnel changes and protocol limitations initiated by KDHE decrease overall numbers. Assignment area is 8 counties in 2019, reduced from 57 counties in 2018 by KDHE due to statewide reorganization.
Ž	Tuberculosis (TB) Control	23	5	155	124	137	163	169	Increase in active cases in 2019 increased the number of investigations.
	Epidemiology	406	506	4,228	4,355	6,050	7,453	5,978	Reports of disease fluctuate month to month
Client Contacts ⁷	Sexually Transmitted Infection Control ⁸	24	26	333	487	556	693	NIA 11	Personnel changes and protocol limitations initiated by KDHE decrease overall numbers. Assignment area is 8 counties in 2019, reduced from 57 counties in 2018 by KDHE due to statewide reorganization.
0	Women, Infants, & Children (WIC)	3834	4486	40,273	41,331	46,611	53,665	NA	Caseload varies from month to month.
ach ts [°]	Animal Control	1	0	5	8	9	7		Presentations are provided at the request or invitation of community organizations, schools or community fairs. Outreach events fluctuate month to month.
Outreach Events ⁹	Children's Dental Clinic	4	2	9	10	NA	NA	NA	Outreach events fluctuate from month to month.
ы Оп Оп	Community Health Advocates	5	6	32	42	30	51	53	Outreach events fluctuate from month to month.
	Healthy Babies	3	2	13	19	21	8	NA	Outreach events fluctuate from month to month
Outreach Contacts ¹⁰	Community Health Advocates	207	94	2,908	1,703	1,691	4,668	3,811	Outreach events fluctuate from month to month.
Outi Cont	Healthy Babies	0	152	134	404	420	198	NA	Outreach events fluctuate from month to month

⁵ Number of laboratory tests performed by SCHD laboratory, sent out to reference laboratories, and performed by SCHD programs.

⁶ Number of field service calls (Animal Control) and total investigations of notifiable diseases (Epidemiology, STI Control and TB Control).

⁷Client contacts are the number of phone calls, faxes, emails and in-person consultation to clients or health partners regarding health education or disease investigation and control about clients. Client contacts are provided by SCHD staff that are not healthcare providers/practitioners or are not for the purpose of providing a healthcare service or assessing clinical health status.

⁸ In-clinic consultation counts only.

⁹ Outreach events are presentations to health partners/community groups and booths at community fairs/other events for the purpose of educating about health-related topics.

¹⁰Outreach contacts are the number of people who attended outreach events that are presentations, trainings, or other events where attendance is accurately calculated.

¹¹"NA" indicates data points that were not being tracked for that year.