Register of Deeds

<u>Mission</u>: To preserve the accuracy, integrity, and continuity of the public land records of Sedgwick County so that the public and businesses who work with these records can obtain accurate and timely information as efficiently as possible; thus securing property ownership involving real estate with confidence now and in the future.

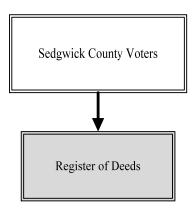
Tonya Buckingham Sedgwick County Register of Deeds

525 N. Main, Suite 227 Wichita, KS 67203 316.660.9400

registerofdeeds@sedgwick.gov

Overview

The Register of Deeds Office records real estate transactions Sedgwick County. Real estate documents are submitted to the Office where they are reviewed for statutory compliance, then scanned digitally stored in an indexed. searchable database. Private and sensitive information, including social security numbers, are redacted prior to scanning. Recorded documents include deeds, mortgages, oil and gas leases, platted additions to cities in the county, powers of attorney, and military discharges. The Office also files financial statements and security agreements for personal property under the Uniform Commercial Code, along with Federal and State tax liens.



Strategic Goals:

- Maintain records in an accurate and accessible manner for internal and external customers
- Follow Kansas statutory requirements pertaining to filing and archiving records
- Provide service and support for the Office's online database to ensure fast and convenient access to land records for the citizens of Sedgwick County

Highlights

- Provide better access to records by continuing to transition paper documents into electronic format, making documents from 1969 to the present searchable on the online database
- Consistently offer exceptional public service by focusing on inter-departmental collaboration to assist guests with a wide variety of needs



Accomplishments and Strategic Results

Accomplishments

The Register of Deeds Office e-recording technology allows banks and title companies to electronically record documents. E-recording increases productivity, efficiency, reduces paper, and reduces overall costs to the County. The Office has continued to improve the e-record receipting software in order to increase efficiency and accuracy in recording processes - creating a better overall e-recording experience for customers. E-recordings received by the Office continue to increase as title companies and attorneys are realizing the benefits and simplicity of the e-recording process. The Register of Deeds Office now offers Property Activity Alert, a free service designed to notify homeowners of any activity.

The Register of Deeds Office is continuing its project to scan and index all records from 1969 and before into its computer system. As it stands now, 50 years of Register of Deeds records are available and readily accessible to the public. These are not only easily retrievable by office staff for in-office requests but are also retrievable via the Register of Deeds website, giving the customer the opportunity to retrieve copies of their documents free of charge.

Strategic Results

	2018	2019	2020
Division Metric:	Actual	Estimated	Projected
Total documents recorded	71,249	66,624	69,684
Total annual mortgages	16,491	15,305	17,088
Number of e-recordings	47,869	68,924	51,000



Significant Budget Adjustments

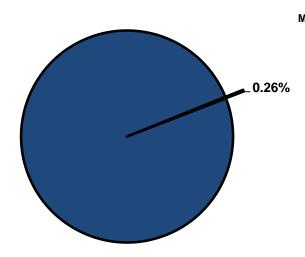
There are no significant adjustments to the Register of Deeds' 2020 budget.

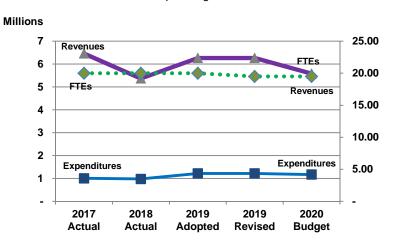
Departmental Graphical Summary

Register of Deeds

Percent of Total County Operating Budget

Expenditures, Program Revenue & FTEs All Operating Funds





Budget Summary by Categ	ory						
	2017	2018	2019	2019	2020	Amount Chg	% Chg
Expenditures	Actual	Actual	Adopted	Revised	Budget	'19 Rev'20	'19 Rev'20
Personnel	987,012	957,699	1,176,013	1,176,013	1,127,405	(48,608)	-4.13%
Contractual Services	5,622	6,375	17,530	17,530	17,530	-	0.00%
Debt Service	=	=	-	-	-	-	
Commodities	12,371	13,284	24,760	24,760	24,735	-	-0.10%
Capital Improvements	-	=	-	-	-	-	
Capital Equipment	-	-	-	-	-	-	
Interfund Transfers	-	-	-	-	-	-	
Total Expenditures	1,005,004	977,358	1,218,304	1,218,304	1,169,670	(48,633)	-3.99%
Revenues							
Tax Revenues	-	-	-	-	-	-	
Licenses and Permits	-	-	-	-	-	-	
Intergovernmental	-	-	-	-	-	-	
Charges for Services	6,459,630	5,370,223	6,264,615	6,264,615	5,577,507	(687,108)	-10.97%
All Other Revenue	-	59	-	-	60	60	
Total Revenues	6,459,630	5,370,282	6,264,615	6,264,615	5,577,566	(687,049)	-10.97%
Full-Time Equivalents (FTEs)							
Property Tax Funded	20.00	20.00	20.00	19.50	19.50	-	0.00%
Non-Property Tax Funded		=	-	-	-	-	
Total FTEs	20.00	20.00	20.00	19.50	19.50	-	0.00%

Budget Summary by Fund							
Fund	2017 Actual	2018 Actual	2019 Adopted	2019 Revised	2020 Budget	Amount Chg '19 Rev'20	% Chg '19 Rev'20
General Fund	1,005,004	977,358	1,218,304	1,218,304	1,169,670	(48,633)	-3.99%
Total Expenditures	1,005,004	977,358	1,218,304	1,218,304	1,169,670	(48,633)	-3.99%

Significant Budget Adjustments from Prior Year Revised Budget

Decreased revenue due to change in fees

Expenditures	Revenues	FTEs
	(687,108)	

Total - (687,108) -

		2017	2018	2019	2019	2020	% Chg	2020
Program Administration	Fund 110	Actual 268,308	Actual	Adopted 339,647	Revised 339,647	Budget 309,083	'19 Rev'20 -9.00%	FTEs 3.00
Data	110	736,696	262,781 714,577	878,657	878,657	860,587	-2.06%	16.50
Total		1,005,004	977,358	1,218,304		1,169,670	-3.99%	19.50

Position Titles Fund Grade 2019 2019 2020 2019 2019 2019 2020 Adopted Revised Budget Adopted Revised Budget				Budgeted Co	mpensation Co	omparison	FT	E Comparis	on
Register of Deeds 110 ELECT 90,398 92,658 92,658 1.00 1.00 1.00 1.00 1.00 1.00 1.00 1.0				2019	2019	2020	2019	2019	2020
Chief Deputy Register of Deeds 110 GRADE136 60,963 65,738 65,738 1.00 1.00 1.00 Administrative Technician 110 GRADE124 40,818 41,839 41,839 1.00 1.00 1.00 Register of Deeds Administrator 110 GRADE124 179,192 158,061 158,061 4.00 4.00 4.0 Register of Deeds Deputy IV 110 GRADE122 102,810 104,549 104,549 3.00 3.00 3.0 Register of Deeds Deputy II 110 GRADE119 66,385 66,381 66,381 2.00 2.00 2.0 HELD - Fiscal Associate 110 GRADE118 - - - - 2.00 2.00 2.0 Register of Deeds Deputy I 110 GRADE117 215,602 165,953 165,953 6.00 5.00 5.0							Adopted		Budget
Administrative Technician 110 GRADE124 40,818 41,839 41,839 1.00 1.00 1.00 1.00 Register of Deeds Administrator 110 GRADE124 179,192 158,061 158,061 4.00 4.00 4.00 4.00 4.00 4.00 4.00 4.0	=								1.0
Register of Deeds Administrator 110 GRADE124 179,192 158,061 158,061 4.00 4.00 4.00 Register of Deeds Deputy IV 110 GRADE122 102,810 104,549 104,549 3.00 3.00 3.00 3.00 3.00 3.00 3.00 3.0									
Register of Deeds Deputy IV 110 GRADE122 102,810 104,549 104,549 3.00 3.00 Register of Deeds Deputy II 110 GRADE119 66,385 66,381 66,381 2.00 2.00 2.00 HELD - Fiscal Associate 110 GRADE118 - - - - 2.00 2.00 2.00 Register of Deeds Deputy I 110 GRADE117 215,602 165,953 165,953 6.00 5.00 5.00									
Register of Deeds Deputy II 110 GRADE119 66,385 66,381 66,381 2.00 2.00 2.00 HELD - Fiscal Associate 110 GRADE118 2.00 2.00 2.00 2.00 2.00 2.00 2.00									
HELD - Fiscal Associate 110 GRADE118 2.00 2.00 2.00 Register of Deeds Deputy I 110 GRADE117 215,602 165,953 6.00 5.00 5.00									
Register of Deeds Deputy I 110 GRADE117 215,602 165,953 6.00 5.00 5.00					66,381	66,381			
					405.050	405.050			
Register of Deeds Deputy I III EXCEPT - 13,395 - 0.50 0.8				215,602			6.00		
		Subtot	al			708,575			
Subtotal 708,575			Add:	_	_				
Add:						- 05 007			
Add: Budgeted Personnel Savings				ation Adjustmen		25,287			

Overtime/On Call/Holiday Pay

Benefits

Total Personnel Budget

315

20.00

19.50

393,229

1,127,405

19.50

Administration

The Register of Deeds is responsible for recording all real estate transactions in Sedgwick County. This includes deeds, mortgages, oil and gas leases, and platted additions to all cities in Sedgwick County. The Register of Deeds also files financing statements and security agreements on personal property under the Uniform Commercial Code, Federal and State tax liens, powers of attorney, and military discharges. In addition to recording transactions, the Register of Deeds is responsible for maintaining and preserving records based on statutory requirements.

Fund(s): County General F	-und 110
---------------------------	----------

	2017	2018	2019	2019	2020	Amnt. Chg.	% Chg.
Expenditures	Actual	Actual	Adopted	Revised	Budget	'19 - '20	'19 - '20
Personnel	250,316	243,122	297,357	297,357	266,818	(30,538)	-10.3%
Contractual Services	5,622	6,375	17,530	17,530	17,530	-	0.0%
Debt Service	-	-	-	-	-	-	0.0%
Commodities	12,371	13,284	24,760	24,760	24,735	-	-0.1%
Capital Improvements	-	-	-	-	-	-	0.0%
Capital Equipment	-	-	-	-	-	-	0.0%
Interfund Transfers	-	=	-	-	-	-	0.0%
Total Expenditures	268,308	262,781	339,647	339,647	309,083	(30,538)	-9.0%
Revenues							
Taxes	-	-	-	-	-	-	0.0%
Intergovernmental	-	=	-	-	-	-	0.0%
Charges For Service	6,459,630	5,370,223	6,264,615	6,264,615	5,577,507	(687,108)	-11.0%
All Other Revenue	-	59	-	-	60	60	0.0%
Total Revenues	6,459,630	5,370,282	6,264,615	6,264,615	5,577,566	(687,049)	-11.0%
Full-Time Equivalents (FTEs)	3.00	3.00	3.00	3.00	3.00	-	0.0%

Data

Data responsibilities include inputting document information into the computer system after the document has been scanned. Employees then verify that every document is entered into the system correctly. The final step is to certify that all documents are accounted for on each business day. This process allows the images to be distributed to the stakeholders in the most efficient and timely manner as possible.

Archiving responsibilities include incorporating all mediums of storage into digital images for records dating back to the 1800's with preservation as a priority so records may be accessible to future generations. Currently there are books, microfilms, plat maps, and a computer system for location of documents.

Fund(s): County General Fund 110

Expenditures	2017 Actual	2018 Actual	2019 Adopted	2019 Revised	2020 Budget	Amnt. Chg. '19 - '20	% Chg. '19 - '20
Personnel	736,696	714,577	878,657	878,657	860,587	(18,070)	-2.1%
Contractual Services	-	-	-	-	-	-	0.0%
Debt Service	-	-	-	-	-	-	0.0%
Commodities	-	-	-	-	-	-	0.0%
Capital Improvements	-	-	-	-	-	-	0.0%
Capital Equipment	-	-	-	-	-	-	0.0%
Interfund Transfers	=	=	-	-	-	-	0.0%
Total Expenditures	736,696	714,577	878,657	878,657	860,587	(18,070)	-2.1%
Revenues							
Taxes	-	-	-	-	-	-	0.0%
Intergovernmental	-	-	-	-	-	-	0.0%
Charges For Service	-	-	-	-	-	-	0.0%
All Other Revenue	-	-	-	-	-	-	0.0%
Total Revenues	-	-	-	-	-	-	0.0%
Full-Time Equivalents (FTEs)	17.00	17.00	17.00	16.50	16.50	-	0.0%