Sedgwick County Zoo

<u>Mission</u>: Sedgwick County Zoo - Inspiring respect and conservation of wildlife and wild places

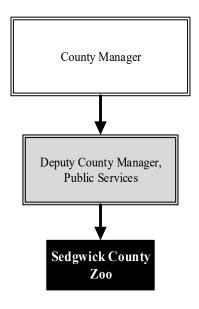
Dr. Jeff Ettling Executive Director

5555 Zoo Blvd. Wichita, KS 67212 316.660.9453 jeff.ettling@scz.org

Overview

The Zoo is funded through a unique partnership between Sedgwick County government and the Sedgwick County Zoological Society, Inc. and is formalized through 50-year operating agreement between the two. The Society operates the Zoo, sets membership and entrance fees and uses the revenue to pay most Zoo operating costs, determines what exhibits will be offered, and obtains funding to pay for new facilities. The County owns and insures the facilities. The County also provides funding for all County employees who work for the Zoo and funds half of the annual budgeted capital improvement project expenditures.

The 224-acre Sedgwick County Zoo opened in 1971 and has been ranked among the best zoos in the world. Displaying more than 3,000 animals of nearly 400 species, the Zoo is the number one outdoor tourist attraction in Kansas.



Strategic Goals:

- Be the pride of the community and the best zoo possible by maximizing the collective commitment and available resources of the County
- Meet the projected attendance goal for 2020
- Meet the projected per capita goal in lines of revenue, expenses, and membership sales for 2020

Highlights

- Special annual events include:
 Zoobilee, The Night of the
 Living Zoo, Easter
 Eggstravaganza, Party for the
 Planet, Monkey Butt Poker
 Run, World Penguin Day,
 Twilight Tuesdays, Cinco De
 Mayo Celebration, and
 Mother's and Father's Day
 Celebrations
- Accredited by the Association of Zoos & Aquariums (AZA) since 1981
 - 2018 Most Visited Places -ARRIVALIST - Panoptic Visitation Intelligence
 - 2018 Exhibit Award The Reed Family Elephants of the Zambezi River Exhibit -Assoc. of Zoos & Aquariums



Accomplishments and Strategic Results

Accomplishments

The Sedgwick County Zoo has been recognized with national and international awards for support of field conservation programs and successful breeding of rare and endangered species. The Zoo has the 13th largest animal collection in all North American AZA facilities. The collection includes the 13th largest of both species and specimens, including amphibians, reptiles, birds, and mammals.

Annual Zoo Attendance 2011 - 2018:

2011: 553,098 2012: 515,634 2013: 511,306 2014: 527,981 2015: 581,773 2016: 710,629 2017: 581,227 2018: 504,118

Strategic Results

The Zoo offers education programs for all ages, sponsors special events for the public, accommodates after-hour rentals for corporate events, and provides volunteer opportunities for more than 775 individuals. In addition to recreational opportunities, Sedgwick County Zoo is dedicated to the conservation of natural heritage and is active in the preservation of both zoo and wild animals.

The Zoo has a continued emphasis on capital and infrastructure development and maintenance, and in 2019, the Zoo worked with Zoo Advisors and GLMV Architecture to complete Strategic Master Planning. The Zoo's infrastructure and improvement amounts since 2011 total:

2011: \$120,236 2012: \$839,804 2013: \$1,282,414 2014: \$5,137,530 2015: \$9,336,904 2016: \$1,975,733 2017: \$690,149 2018: \$922,602



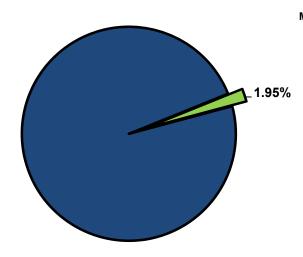
Significant Budget Adjustments

There are no significant adjustments to the Sedgwick County Zoo's 2020 budget.

Departmental Graphical Summary

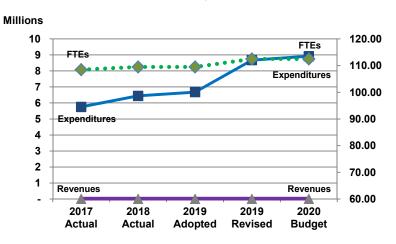
Sedgwick County Zoo

Percent of Total County Operating Budget



Expenditures, Program Revenue & FTEs

All Operating Funds



Budget Summary by Catego	ory						
Expenditures	2017 Actual	2018 Actual	2019 Adopted	2019 Revised	2020 Budget	Amount Chg '19 Rev'20	% Chg '19 Rev'20
Personnel	5,752,232	6,043,263	6,275,839	6,275,839	6,521,015	245,175	3.91%
Contractual Services	-	398,993	400,900	2,400,900	2,400,220	(680)	-0.03%
Debt Service	-	-	-	-	-	-	
Commodities	-	-	-	-	-	-	
Capital Improvements	-	-	-	-	-	-	
Capital Equipment	-	-	-	-	-	-	
Interfund Transfers	-	-	-	-	-	-	
Total Expenditures	5,752,232	6,442,256	6,676,739	8,676,739	8,921,235	244,495	2.82%
Revenues							
Tax Revenues	-	-	-	-	-	-	
Licenses and Permits	-	-	-	-	-	-	
Intergovernmental	-	-	-	-	-	-	
Charges for Services	-	-	-	-	-	-	
All Other Revenue	-	-	-	-	-	-	
Total Revenues	-	-	-	-	-	-	
Full-Time Equivalents (FTEs)							
Property Tax Funded	108.50	109.50	109.50	112.50	112.50	-	0.00%
Non-Property Tax Funded	-	-	-	-	-	-	
Total FTEs	108.50	109.50	109.50	112.50	112.50		0.00%

Budget Summary by Fund							
Fund	2017 Actual	2018 Actual	2019 Adopted	2019 Revised	2020 Budget	Amount Chg '19 Rev'20	% Chg '19 Rev'20
General Fund	5,752,232	6,442,256	6,676,739	8,676,739	8,921,235	244,495	2.82%
Total Expenditures	5,752,232	6,442,256	6,676,739	8,676,739	8,921,235	244,495	2.82%

Significant Budget Adjustments from Prior Year Revised Budget

Expenditures	Revenues	FTEs
-Apellululules	IVEACHINES	1 1 🗆 3

Total - - -

_		2017	2018	2019	2019	2020	% Chg	2020
Program	Fund	Actual	Actual	Adopted	Revised	Budget	'19 Rev'20	FTEs
Sedgwick County Zoo	110	5,752,232	6,442,256	6,676,739	8,676,739	8,921,235	2.82%	112.50
Total		5,752,232	6,442,256	6,676,739	8,676,739	8,921,235	2.82%	112.50

Personnel Summary By Fund

Veterinarian 110 GRADE136 98,951 95,325 95,325 Assistant Veterinarian 110 GRADE133 83,541 69,550 69,550 Zoo Operations Coordinator 110 GRADE131 60,246 61,752 61,752 Curator 110 GRADE130 393,072 399,947 399,947 Elephant Manager 110 GRADE129 50,776 52,046 52,046 Senior Administrative Officer 110 GRADE127 54,620 57,105 57,105 Horticulture Supervisor 110 GRADE123 46,093 47,237 47,237 Maintenance Supervisor 110 GRADE123 36,519 37,432 37,432 Senior Zookeeper 110 GRADE123 399,601 407,487 407,487 Zoo Registrar 110 GRADE123 52,510 52,770 52,770		2019 evised	2020
Zoo Executive Director		evised	
Deputy Zoo Director 110 GRADE138 108,155 108,696 108,696 Veterinarian 110 GRADE136 98,951 95,325 95,325 Assistant Veterinarian 110 GRADE133 83,541 69,550 69,550 Zoo Operations Coordinator 110 GRADE131 60,246 61,752 61,752 Curator 110 GRADE130 393,072 399,947 399,947 Elephant Manager 110 GRADE129 50,776 52,046 52,046 Senior Administrative Officer 110 GRADE127 54,620 57,105 57,105 Horticulture Supervisor 110 GRADE123 46,093 47,237 47,237 Maintenance Supervisor 110 GRADE123 36,519 37,432 37,432 Senior Zookeeper 110 GRADE123 399,601 407,487 407,487 Zoo Registrar 110 GRADE123 52,510 52,770 52,770	1.00		Budget
Veterinarian 110 GRADE136 98,951 95,325 95,325 Assistant Veterinarian 110 GRADE133 83,541 69,550 69,550 Zoo Operations Coordinator 110 GRADE131 60,246 61,752 61,752 Curator 110 GRADE130 393,072 399,947 399,947 Elephant Manager 110 GRADE129 50,776 52,046 52,046 Senior Administrative Officer 110 GRADE127 54,620 57,105 57,105 Horticulture Supervisor 110 GRADE123 46,093 47,237 47,237 Maintenance Supervisor 110 GRADE123 36,519 37,432 37,432 Senior Zookeeper 110 GRADE123 399,601 407,487 407,487 Zoo Registrar 110 GRADE123 52,510 52,770 52,770	4.00	1.00	1.00
Assistant Veterinarian 110 GRADE133 83,541 69,550 69,550 Zoo Operations Coordinator 110 GRADE131 60,246 61,752 61,752 Curator 110 GRADE130 393,072 399,947 399,947 Elephant Manager 110 GRADE129 50,776 52,046 52,046 Senior Administrative Officer 110 GRADE127 54,620 57,105 57,105 Horticulture Supervisor 110 GRADE123 46,093 47,237 47,237 Maintenance Supervisor 110 GRADE123 36,519 37,432 37,432 Senior Zookeeper 110 GRADE123 399,601 407,487 407,487 Zoo Registrar 110 GRADE123 52,510 52,770 52,770	1.00 1.00	1.00	1.00 1.00
Zoo Operations Coordinator 110 GRADE131 60,246 61,752 61,752 Curator 110 GRADE130 393,072 399,947 399,947 Elephant Manager 110 GRADE129 50,776 52,046 52,046 Senior Administrative Officer 110 GRADE127 54,620 57,105 57,105 Horticulture Supervisor 110 GRADE123 46,093 47,237 47,237 Maintenance Supervisor 110 GRADE123 36,519 37,432 37,432 Senior Zookeeper 110 GRADE123 399,601 407,487 407,487 Zoo Registrar 110 GRADE123 52,510 52,770 52,770	1.00	1.00	1.00
Curator 110 GRADE130 393,072 399,947 399,947 Elephant Manager 110 GRADE129 50,776 52,046 52,046 Senior Administrative Officer 110 GRADE127 54,620 57,105 57,105 Horticulture Supervisor 110 GRADE123 46,093 47,237 47,237 Maintenance Supervisor 110 GRADE123 36,519 37,432 37,432 Senior Zookeeper 110 GRADE123 399,601 407,487 407,487 Zoo Registrar 110 GRADE123 52,510 52,770 52,770	1.00	1.00	1.00
Elephant Manager 110 GRADE129 50,776 52,046 52,046 Senior Administrative Officer 110 GRADE127 54,620 57,105 57,105 Horticulture Supervisor 110 GRADE123 46,093 47,237 47,237 Maintenance Supervisor 110 GRADE123 36,519 37,432 37,432 Senior Zookeeper 110 GRADE123 399,601 407,487 407,487 Zoo Registrar 110 GRADE123 52,510 52,770 52,770	6.00	6.00	6.00
Senior Administrative Officer 110 GRADE127 54,620 57,105 57,105 Horticulture Supervisor 110 GRADE123 46,093 47,237 47,237 Maintenance Supervisor 110 GRADE123 36,519 37,432 37,432 Senior Zookeeper 110 GRADE123 399,601 407,487 407,487 Zoo Registrar 110 GRADE123 52,510 52,770 52,770	1.00	1.00	1.00
Horticulture Supervisor 110 GRADE123 46,093 47,237 47,237 Maintenance Supervisor 110 GRADE123 36,519 37,432 37,432 Senior Zookeeper 110 GRADE123 399,601 407,487 407,487 Zoo Registrar 110 GRADE123 52,510 52,770 52,770	1.00	1.00	1.00
Maintenance Supervisor 110 GRADE123 36,519 37,432 37,432 Senior Zookeeper 110 GRADE123 399,601 407,487 407,487 Zoo Registrar 110 GRADE123 52,510 52,770 52,770	1.00	1.00	1.00
Senior Zookeeper 110 GRADE123 399,601 407,487 407,487 Zoo Registrar 110 GRADE123 52,510 52,770 52,770	1.00	1.00	1.00
Zoo Registrar 110 GRADE123 52,510 52,770 52,770	9.00	9.00	9.00
·	1.00	1.00	1.00
	2.00	2.00	2.00
·	2.00	2.00	2.00
	1.00	1.00	1.00
Education Specialist 110 GRADE119 111,896 113,235 113,235	3.00	3.00	3.00
Zookeeper 110 GRADE119 1,552,200 1,576,701 1,576,701 4	7.00	48.00	48.00
Fiscal Associate 110 GRADE118 32,367 33,176 33,176	1.00	1.00	1.00
Office Specialist 110 GRADE117 31,077 31,855 31,855	1.00	1.00	1.00
Tropical Gardener 110 GRADE117 36,776 37,696 37,696	1.00	1.00	1.00
Zoo Maintenance Worker 110 GRADE117 203,180 267,448 267,448	7.00	9.00	9.00
	7.00	7.00	7.00
	1.00	1.00	1.00
	3.00	3.00	3.00
	3.00	3.00	3.00
	2.00	2.00	2.00
	0.50	0.50	0.50
	0.50	0.50	0.50
	1.50	1.50	1.50
Temp Service Maintenance 110 EXCEPT 12,094 19,658 19,658	1.00	1.00	1.00
Subtotal 4,207,174			
Add:			
Budgeted Personnel Savings			
Compensation Adjustments 119,263			
Overtime/On Call/Holiday Pay			
Benefits 2,194,578			
	8.50	112.50	112.50