County Clerk

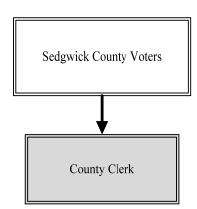
<u>Mission</u>: The Sedgwick County Clerk's Office strives to promote public confidence by consistently serving each customer with courtesy, respect, and professionalism.

Kelly Arnold Sedgwick County Clerk

525 N. Main St., Suite 211 Wichita, KS 67203 316.660.9249 kelly.arnold@sedgwick.gov

Overview

The Clerk's Office works with a diverse cross-section of the County's population. Staff routinely interacts with local public officials, business owners, realtors, developers, home owners, citizens, and visitors. The County Clerk serves as the official secretary for Board of County Commissioners (BOCC); maintains and updates real property records throughout the County; prepares and certifies the tax roll to the County Treasurer to levy taxes on taxable real and personal property to fund local governments throughout Sedgwick County; issues and accounts for certain licenses required by Kansas law or Sedgwick County code, including hunting, fishing, and other recreational licenses; and provides assistance to citizens with limited financial resources in preparing Homestead Property Tax refunds.



Strategic Goals:

- Update real property records within five days of receipt
- Prepare BOCC minutes within ten days of a meeting
- Accurately complete the tax roll and required abstracts by Statemandated deadlines

Highlights

- Provide quality public service through individual efforts and collaboration with other County departments and governmental agencies
- Promote transparency by transitioning paper documents into electronic format suitable for online access
- Increase public access to and awareness of the services, licenses, and permits available through the Clerk's Office
- Support and encourage other local government functions by assisting townships and other district officials with budget preparation services



Accomplishments and Strategic Results

Accomplishments

The County Clerk participated in a major project started by the Register of Deeds Office to develop and maintain an in-house software program. This software allows for fulfillment of the Office's statutory requirement to maintain real estate property ownership transfer records. Now fully implemented, the Clerk Records Management System (RMS) program provides a faster and more accurate response to searches for property ownership changes against the millions of documents recorded within the Register of Deeds RMS.

Although most records are now stored and utilized in electronic format, the County Clerk's Office still strives to offer quality, efficient customer service in a convenient, friendly atmosphere, and office staff continue to personally answer the telephone and greet every citizen who walks through the door.

Strategic Results

| | 2020 | 2021 | 2022 |
|---|--------------|--------------|--------------|
| Department Metric: | Actual | Estimated | Projected |
| Number of real estate records and tax roll changes processed | 79,318 | 80,000 | 80,000 |
| Number of bond counsel reports | 71 | 80 | 80 |
| Total dollar of City and County special assessments spread to tax rolls | \$33,540,938 | \$35,000,000 | \$35,000,000 |
| Property transfer book records indexed | 69,012 | 95,000 | 95,000 |



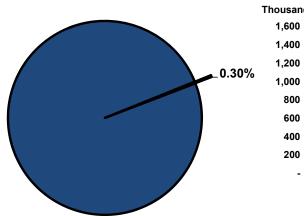
Significant Budget Adjustments

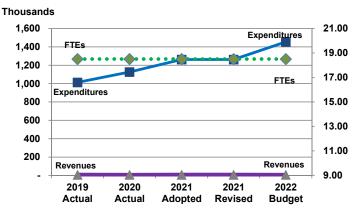
Significant adjustments to the County Clerk's 2022 Recommended Budget include an increase of \$150,000 to implement the Truth in Taxation program providing citizens with notices regarding changes in taxes.

Departmental Graphical Summary

County ClerkPercent of Total County Operating Budget

Expenditures, Program Revenue & FTEs All Operating Funds





| Budget Summary by Cate | gory | | | | | | |
|------------------------------|----------------|----------------|-----------------|-----------------|----------------|--------------------------|---------------------|
| Expenditures | 2019 Actual | 2020 Actual | 2021 Adopted | 2021 Revised | 2022 Budget | Amount Chg '21 Rev'22 | % Chg '21 Rev'22 |
| Personnel | 996,233 | 1,090,985 | 1,234,767 | 1,234,767 | 1,275,930 | 41,163 | 3.33% |
| Contractual Services | 8,885 | 9,364 | 17,600 | 17,600 | 167,599 | 149,999 | 852.27% |
| Debt Service | = | - | - | - | - | - | |
| Commodities | 7,251 | 25,165 | 9,460 | 9,460 | 9,460 | - | 0.00% |
| Capital Improvements | - | - | - | - | - | - | |
| Capital Equipment | - | - | - | - | - | - | |
| Interfund Transfers | = | = | - | = | - | - | |
| Total Expenditures | 1,012,368 | 1,125,515 | 1,261,827 | 1,261,827 | 1,452,989 | 191,162 | 15.15% |
| Revenues | | | | | | | |
| Tax Revenues | = | - | = | = | - | - | |
| Licenses and Permits | 6,335 | 6,045 | 6,287 | 6,287 | 6,077 | (210) | -3.34% |
| Intergovernmental | - | - | - | - | - | - | |
| Charges for Services | 469 | 329 | 469 | 469 | 470 | 1 | 0.16% |
| All Other Revenue | - | - | - | - | - | - | |
| Total Revenues | 6,804 | 6,374 | 6,756 | 6,756 | 6,547 | (209) | -3.10% |
| Full-Time Equivalents (FTEs) | | | | | | | |
| Property Tax Funded | 18.50 | 18.50 | 18.50 | 18.50 | 18.50 | - | 0.00% |
| Non-Property Tax Funded | - | = | = | - | - | - | |
| Total FTEs | 18.50 | 18.50 | 18.50 | 18.50 | 18.50 | | 0.00% |

| Budget Summary by F | und | | | | | | |
|----------------------------|----------------|----------------|-----------------|-----------------|----------------|------------|---------------------|
| Fund | 2019 Actual | 2020 Actual | 2021 Adopted | 2021 Revised | 2022 Budget | Amount Chg | % Chg '21 Rev'22 |
| General Fund | 1,012,368 | 1,125,515 | 1,261,827 | 1,261,827 | 1,452,989 | 191,162 | 15.15% |
| Total Expenditures | 1,012,368 | 1,125,515 | 1,261,827 | 1,261,827 | 1,452,989 | 191,162 | 15.15% |

General Government County Clerk

Significant Budget Adjustments from Prior Year Revised Budget

Increase to implement the Truth in Taxation program

| Expenditures | Revenues | FTEs |
|--------------|----------|------|
| 150,000 | | |

Total 150,000 - -

| Budget Summary | by Progr | am | | | | | | |
|-----------------------|----------|----------------|----------------|-----------------|-----------------|----------------|---------------------|-----------------|
| Program | Fund | 2019 Actual | 2020 Actual | 2021 Adopted | 2021 Revised | 2022 Budget | % Chg '21 Rev'22 | 21'-22' FTEs |
| Administration | 110 | 320,973 | 333,476 | 380,797 | 380,797 | 401,035 | 5.31% | 5.00 |
| Tax Administration | 110 | 691,395 | 792,038 | 881,030 | 881,030 | 901,954 | 2.37% | 13.50 |
| Truth in Taxation | 110 | - | - | - | - | 150,000 | 0.00% | - |
| | | | | | | | | |
| | | | | | | | | |
| | | | | | | | | |
| | | | | | | | | |
| | | | | | | | | |
| | | | | | | | | |
| | | | | | | | | |
| | | | | | | | | |
| | | | | | | | | |
| | | | | | | | | |
| | | | | | | | | |
| | | | | | | | | |
| | | | | | | | | |
| | | | | | | | | |
| | | | | | | | | |
| Total | | 1,012,368 | 1,125,515 | 1,261,827 | 1,261,827 | 1,452,989 | 15.15% | 18.50 |

| osition Titles ounty Clerk chief Deputy County Clerk reputy County Clerk - Office Manager and Information Manager reputy County Clerk - Real Estate & Pro- reputy County Clerk - Real Estate & Pro- reputy County Clerk - Specials Admin. Or reputy County Clerk - Tax Admin. Analys reputy County Clerk - Tax Admin. Analys reputy County Clerk IV reputy County Clerk IV reputy County Clerk III reputy County Clerk III reputy County Clerk III reputy County Clerk II | j. 110 Off. 110 it 110 | Grade ELECT GRADE136 GRADE127 GRADE127 GRADE126 GRADE125 GRADE125 GRADE125 GRADE125 GRADE122 GRADE122 GRADE120 GRADE120 GRADE120 GRADE119 GRADE118 GRADE117 EXCEPT | 2021 Adopted 94,743 84,253 45,727 45,608 - 43,894 55,024 39,306 41,804 - 90,343 - 67,244 - 100,811 67,208 - 33,604 | 2021 Revised 94,743 84,253 56,680 45,614 - 43,909 55,058 38,938 41,808 - 90,376 - 66,394 - 87,984 52,707 - 21,767 | 2022 Budget 94,743 85,938 57,814 46,527 45,665 - 55,650 39,716 42,644 92,738 - 69,922 - 105,558 - 69,844 - 21,767 | 2021 Adopted 1.00 1.00 1.00 1.00 1.00 1.00 1.00 1. | 2021 Revised 1.00 1.00 1.00 1.00 - 1.00 1.00 1.00 - 2.00 - 2.00 - 3.00 2.00 1.00 0.50 | 2022 Budget 1.00 1.00 1.00 1.00 1.00 1.00 1.00 1.0 |
|--|---|---|---|--|---|--|--|--|
| chief Deputy County Clerk deputy County Clerk - Office Manager and Information Manager deputy County Clerk - Real Estate & Pro- deputy County Clerk - Real Estate & Pro- deputy County Clerk - Specials Admin. Of deputy County Clerk - Tax Admin. Analys deputy County Clerk - Tax Admin. Analys deputy County Clerk IV deputy County Clerk IV deputy County Clerk III deputy County Clerk III deputy County Clerk III deputy County Clerk II deput | 110 110 110 110 110 j. 110 j. 110 t 110 t 110 110 110 110 110 110 110 110 110 110 | GRADE136 GRADE127 GRADE127 GRADE126 GRADE125 GRADE125 GRADE125 GRADE124 GRADE122 GRADE122 GRADE120 GRADE119 GRADE118 GRADE1117 | 94,743 84,253 45,727 45,608 - 43,894 55,024 39,306 41,804 - 90,343 - 67,244 - 100,811 67,208 | 84,253 56,680 45,614 - 43,909 55,058 38,938 41,808 - 90,376 - 66,394 - 87,984 52,707 | 94,743 85,938 57,814 46,527 45,665 - 55,650 39,716 42,644 92,738 - 69,922 - 105,558 - 69,844 | 1.00 1.00 1.00 1.00 1.00 1.00 1.00 1.00 | 1.00 1.00 1.00 1.00 1.00 1.00 1.00 - 2.00 - 3.00 2.00 1.00 | 1.00 1.00 1.00 1.00 1.00 1.00 1.00 2.00 - 2.00 - 3.00 1.00 |
| reputy County Clerk - Office Manager and Information Manager reputy County Clerk - Real Estate & Propeguty County Clerk - Real Estate & Propeguty County Clerk - Specials Admin. Of the Propeguty County Clerk - Tax Admin. Analyste puty County Clerk - Tax Admin. Analyste puty County Clerk IV reputy County Clerk IV reputy County Clerk III reputy Clerk III | 110 110 110 j. 110 j. 110 Off. 110 t 110 110 110 110 110 110 110 110 110 110 | GRADE127 GRADE126 GRADE125 GRADE125 GRADE125 GRADE125 GRADE124 GRADE122 GRADE122 GRADE120 GRADE119 GRADE118 GRADE1117 | 45,727 45,608 - 43,894 55,024 39,306 41,804 - 90,343 - 67,244 - 100,811 67,208 | 56,680 45,614 - 43,909 55,058 38,938 41,808 - 90,376 - 66,394 - 87,984 52,707 | 57,814 46,527 45,665 - 55,650 39,716 42,644 92,738 - 69,922 - 105,558 - 69,844 | 1.00 1.00 1.00 1.00 1.00 1.00 2.00 - 2.00 - 3.00 2.00 1.00 | 1.00 1.00 - 1.00 1.00 1.00 - 2.00 - 2.00 - 3.00 2.00 1.00 | 1.00 1.00 1.00 - 1.00 1.00 2.00 - 2.00 - 3.00 - 2.00 1.00 |
| and Information Manager reputy County Clerk - Real Estate & Pro- reputy County Clerk - Real Estate & Pro- reputy County Clerk - Specials Admin. Or reputy County Clerk - Tax Admin. Analys reputy County Clerk - Tax Admin. Analys reputy County Clerk IV reputy County Clerk IV reputy County Clerk III reputy County Clerk II | 110 j. 110 j. 110 Off. 110 t 110 110 110 110 110 110 110 110 110 110 | GRADE127 GRADE126 GRADE125 GRADE125 GRADE125 GRADE125 GRADE124 GRADE122 GRADE120 GRADE120 GRADE119 GRADE118 GRADE117 | 45,608 - 43,894 55,024 39,306 41,804 - 90,343 - 67,244 - 100,811 67,208 | 45,614 - 43,909 55,058 38,938 41,808 - 90,376 - 66,394 - 87,984 52,707 | 46,527 45,665 - 55,650 39,716 42,644 92,738 - 69,922 - 105,558 - 69,844 | 1.00 - 1.00 1.00 1.00 - 2.00 - 2.00 - 3.00 2.00 1.00 | 1.00 - 1.00 1.00 1.00 - 2.00 - 2.00 - 3.00 2.00 1.00 | 1.00 1.00 - 1.00 1.00 2.00 - 2.00 - 3.00 - 2.00 1.00 |
| reputy County Clerk - Real Estate & Property County Clerk - Real Estate & Property County Clerk - Specials Admin. Or Peputy County Clerk - Tax Admin. Analysteputy County Clerk - Tax Admin. Analysteputy County Clerk IV Peputy County Clerk IV Peputy County Clerk III Peputy County Clerk II Peputy Clerk II P | j. 110 j. 110 Off. 110 t 110 t 110 110 110 110 110 110 110 110 | GRADE126 GRADE125 GRADE125 GRADE125 GRADE125 GRADE124 GRADE122 GRADE120 GRADE120 GRADE119 GRADE118 GRADE117 | 43,894 55,024 39,306 41,804 - 90,343 - 67,244 - 100,811 67,208 | 43,909 55,058 38,938 41,808 - 90,376 - 66,394 - 87,984 52,707 | 45,665 - 55,650 39,716 42,644 92,738 - 69,922 - 105,558 - 69,844 | 1.00 1.00 1.00 1.00 2.00 - 2.00 - 3.00 2.00 1.00 | 1.00 1.00 1.00 1.00 - 2.00 - 2.00 - 3.00 2.00 1.00 | 1.00 - 1.00 1.00 2.00 - 2.00 - 3.00 - 2.00 1.00 |
| reputy County Clerk - Real Estate & Property County Clerk - Specials Admin. Or seputy County Clerk - Tax Admin. Analysteputy County Clerk - Tax Admin. Analysteputy County Clerk IV seputy County Clerk IV seputy County Clerk III seputy County Clerk III seputy County Clerk III seputy County Clerk III seputy County Clerk II seputy Clerk II s | j. 110 Off. 110 t 110 t 110 110 110 110 110 110 110 110 | GRADE125 GRADE125 GRADE125 GRADE125 GRADE124 GRADE122 GRADE120 GRADE120 GRADE119 GRADE118 GRADE117 | 55,024 39,306 41,804 - 90,343 - 67,244 - 100,811 67,208 | 55,058 38,938 41,808 - 90,376 - 66,394 - 87,984 52,707 | 55,650 39,716 42,644 92,738 - 69,922 - 105,558 - 69,844 | 1.00 1.00 1.00 1.00 - 2.00 - 2.00 - 3.00 2.00 1.00 | 1.00 1.00 1.00 1.00 - 2.00 - 3.00 2.00 1.00 | - 1.00 1.00 2.00 - 2.00 - 3.00 - 2.00 1.00 |
| eputy County Clerk - Specials Admin. Ceputy County Clerk -Tax Admin. Analys eputy County Clerk -Tax Admin. Analys eputy County Clerk IV eputy County Clerk IV eputy County Clerk III eputy County Clerk III eputy County Clerk III eputy County Clerk II eputy County Clerk I ELD - Office Specialist | Off. 110 it 110 110 110 110 110 110 110 110 | GRADE125 GRADE125 GRADE125 GRADE124 GRADE122 GRADE120 GRADE120 GRADE119 GRADE118 GRADE117 | 55,024 39,306 41,804 - 90,343 - 67,244 - 100,811 67,208 | 55,058 38,938 41,808 - 90,376 - 66,394 - 87,984 52,707 | 39,716 42,644 92,738 - 69,922 - 105,558 - 69,844 | 1.00 1.00 1.00 - 2.00 - 2.00 - 3.00 2.00 1.00 | 1.00 1.00 1.00 - 2.00 - 2.00 - 3.00 2.00 1.00 | 1.00 1.00 1.00 2.00 - 2.00 - 3.00 - 2.00 1.00 |
| eputy County Clerk -Tax Admin. Analys eputy County Clerk -Tax Admin. Analys eputy County Clerk IV eputy County Clerk IV eputy County Clerk III eputy County Clerk III eputy County Clerk II eputy County Clerk II eputy County Clerk II eputy County Clerk I ELD - Office Specialist | at 110 at 110 110 110 110 110 110 110 110 110 | GRADE125 GRADE125 GRADE124 GRADE122 GRADE122 GRADE120 GRADE119 GRADE118 GRADE117 | 39,306 41,804 - 90,343 - 67,244 - 100,811 67,208 | 38,938 41,808 - 90,376 - 66,394 - 87,984 52,707 | 39,716 42,644 92,738 - 69,922 - 105,558 - 69,844 | 1.00 1.00 - 2.00 - 2.00 - 3.00 2.00 1.00 | 1.00 1.00 - 2.00 - 2.00 - 3.00 2.00 1.00 | 1.00 1.00 2.00 - 2.00 - 3.00 - 2.00 1.00 |
| eputy County Clerk -Tax Admin. Analys eputy County Clerk IV eputy County Clerk IV eputy County Clerk III eputy County Clerk III eputy County Clerk II eputy County Clerk II eputy County Clerk II eputy County Clerk I ELD - Office Specialist | 110 110 110 110 110 110 110 110 110 | GRADE125 GRADE124 GRADE122 GRADE122 GRADE120 GRADE120 GRADE119 GRADE118 GRADE117 | 41,804 - 90,343 - 67,244 - 100,811 67,208 | 41,808 - 90,376 - 66,394 - 87,984 52,707 | 42,644 92,738 - 69,922 - 105,558 - 69,844 | 1.00 - 2.00 - 2.00 - 3.00 2.00 1.00 | 1.00 - 2.00 - 2.00 - 3.00 2.00 1.00 | 1.00 2.00 - 2.00 - 3.00 - 2.00 1.00 |
| eputy County Clerk IV eputy County Clerk IV eputy County Clerk III eputy County Clerk III eputy County Clerk II eputy County Clerk II eputy County Clerk II eputy County Clerk I ELD - Office Specialist | 110 110 110 110 110 110 110 110 | GRADE124 GRADE122 GRADE122 GRADE120 GRADE120 GRADE119 GRADE118 GRADE117 | 90,343 - 67,244 - 100,811 67,208 | 90,376 - 66,394 - 87,984 52,707 | 92,738 - 69,922 - 105,558 - 69,844 | 2.00 - 2.00 - 3.00 2.00 1.00 | 2.00 - 2.00 - 3.00 2.00 1.00 | 2.00 - 2.00 - 3.00 - 2.00 1.00 |
| eputy County Clerk IV eputy County Clerk III eputy County Clerk III eputy County Clerk II eputy County Clerk II eputy County Clerk II eputy County Clerk I ELD - Office Specialist | 110 110 110 110 110 110 110 | GRADE122 GRADE122 GRADE120 GRADE120 GRADE119 GRADE118 GRADE117 | 90,343 - 67,244 - 100,811 67,208 | 66,394 - 87,984 52,707 | 69,922 - 105,558 - 69,844 | 2.00 - 2.00 - 3.00 2.00 1.00 | 2.00 - 2.00 - 3.00 2.00 1.00 | 2.00 - 3.00 - 2.00 1.00 |
| eputy County Clerk III eputy County Clerk III eputy County Clerk II eputy County Clerk II eputy County Clerk II eputy County Clerk I ELD - Office Specialist | 110 110 110 110 110 110 | GRADE122 GRADE120 GRADE120 GRADE119 GRADE118 GRADE117 | 67,244 - 100,811 67,208 | 66,394 - 87,984 52,707 | 105,558 - 69,844 - | 2.00 - 3.00 2.00 1.00 | 2.00 - 3.00 2.00 1.00 | 2.00 - 3.00 - 2.00 1.00 |
| eputy County Clerk III eputy County Clerk II eputy County Clerk II eputy County Clerk I ELD - Office Specialist | 110 110 110 110 110 | GRADE120 GRADE120 GRADE119 GRADE118 GRADE117 | 100,811 67,208 | 87,984 52,707 | 105,558 - 69,844 - | 2.00 - 3.00 2.00 1.00 | 3.00 2.00 1.00 | 3.00 - 2.00 1.00 |
| eputy County Clerk II eputy County Clerk II eputy County Clerk I ELD - Office Specialist | 110 110 110 110 | GRADE120 GRADE119 GRADE118 GRADE117 | 100,811 67,208 | 87,984 52,707 | - 69,844 - | 3.00 2.00 1.00 | 3.00 2.00 1.00 | 3.00 - 2.00 1.00 |
| eputy County Clerk II eputy County Clerk I ELD - Office Specialist | 110 110 110 | GRADE119 GRADE118 GRADE117 | 67,208 - | 52,707 - | - 69,844 - | 3.00 2.00 1.00 | 3.00 2.00 1.00 | 2.00 1.00 |
| eputy County Clerk I ELD - Office Specialist | 110 110 | GRADE118 GRADE117 | 67,208 - | 52,707 - | - | 2.00 1.00 | 2.00 1.00 | 2.00 1.00 |
| ELD - Office Specialist | 110 | GRADE117 | = | - | - | 1.00 | 1.00 | 1.00 |
| | | | 33,604 | 21,767 | 21,767 | | | |
| T Administrative Support II | 110 | EXCEPT | 33,604 | 21,767 | 21,767 | 0.50 | 0.50 | 0.50 |
| | | | | | | | | |
| | | | | | | | | |
| | Subtot | Add: Budgeted Compensa | Personnel Savi ation Adjustmen On Call/Holiday | nts | 828,525 - 43,373 2,383 | | | |

General Government County Clerk

Administration

This program manages the daily operations of the County Clerk's Office. Responsibilities include management and human resource functions, as well as the procurement of equipment and supplies. The Clerk is responsible for swearing in elected and appointed County officials, members of boards and committees appointed by the County Commissioners, and Sheriff's deputies. This fund center maintains and assures the preservation of all County records for internal and public access, serves as the official Secretary to the Board of County Commissioners, produces official meeting minutes, and administers contracts for the County. The Clerk's Office serves State and County agencies by assisting residents in preparation of Homestead Property Tax refund applications, and issues hunting and fishing licenses, State park permits, and temporary boat registrations. The County Clerk is an elected official serving a four-year term.

| Fund(s): | County | / General | Fund | 110 |
|----------|--------|-----------|------|-----|
|----------|--------|-----------|------|-----|

| Expenditures | 2019 Actual | 2020 Actual | 2021 Adopted | 2021 Revised | 2022 Budget | Amnt. Chg. '21 - '22 | % Chg. '21 - '22 |
|------------------------------|----------------|----------------|-----------------|-----------------|----------------|-------------------------|---------------------|
| Personnel | 310,437 | 306,785 | 365,130 | 365,130 | 385,369 | 20,239 | 5.5% |
| Contractual Services | 4,227 | 3,676 | 7,900 | 7,900 | 7,899 | (1) | 0.0% |
| Debt Service | - | - | - | - | - | - | 0.0% |
| Commodities | 6,309 | 23,015 | 7,767 | 7,767 | 7,767 | - | 0.0% |
| Capital Improvements | - | - | - | - | - | - | 0.0% |
| Capital Equipment | - | - | - | - | - | - | 0.0% |
| Interfund Transfers | = | = | - | - | - | - | 0.0% |
| Total Expenditures | 320,973 | 333,476 | 380,797 | 380,797 | 401,035 | 20,238 | 5.3% |
| Revenues | | | | | | | |
| Taxes | - | - | - | - | - | - | 0.0% |
| Intergovernmental | - | - | - | - | - | - | 0.0% |
| Charges For Service | 362 | 313 | 362 | 362 | 362 | 1 | 0.1% |
| All Other Revenue | 6,335 | 6,045 | 6,287 | 6,287 | 6,077 | (210) | -3.3% |
| Total Revenues | 6,697 | 6,358 | 6,649 | 6,649 | 6,439 | (210) | -3.2% |
| Full-Time Equivalents (FTEs) | 5.00 | 5.00 | 5.00 | 5.00 | 5.00 | - | 0.0% |

• Tax Administration

The Clerk is responsible for setting the tax rates for approximately 100 local governments whose budgets are filed with the Clerk's Office annually. Special assessments to pay for infrastructure improvements made by cities and the County may also be levied against real property benefiting from such improvements, as well as adjustments to the tax roll resulting from valuation and/or administrative changes. The Clerk maintains all land records of the County and each transfer of real estate is properly recorded in the transfer record for taxation purposes. Taxpayer names and mailing addresses are also maintained. Boundary changes that result from municipal annexations are updated and tax units are created or changed as required. Real estate parcel changes and new plats are incorporated into the 4,032-quarter section maps that the office maintains. Staff in this program answers more than 100,000 requests for real property information annually.

Fund(s): County General Fund 110

| | 2019 | 2020 | 2021 | 2021 | 2022 | Amnt. Chg. | % Chg. |
|------------------------------|---------|---------|---------|---------|---------|------------|-----------|
| Expenditures | Actual | Actual | Adopted | Revised | Budget | '21 - '22 | '21 - '22 |
| Personnel | 685,796 | 784,200 | 869,637 | 869,637 | 890,561 | 20,924 | 2.4% |
| Contractual Services | 4,657 | 5,688 | 9,700 | 9,700 | 9,700 | - | 0.0% |
| Debt Service | - | - | - | - | - | - | 0.0% |
| Commodities | 942 | 2,150 | 1,693 | 1,693 | 1,693 | - | 0.0% |
| Capital Improvements | - | - | - | - | - | - | 0.0% |
| Capital Equipment | - | - | - | - | - | - | 0.0% |
| Interfund Transfers | = | - | - | - | - | - | 0.0% |
| Total Expenditures | 691,395 | 792,038 | 881,030 | 881,030 | 901,954 | 20,924 | 2.4% |
| Revenues | | | | | | | |
| Taxes | - | - | - | - | - | - | 0.0% |
| Intergovernmental | - | - | - | - | - | - | 0.0% |
| Charges For Service | 108 | 16 | 108 | 108 | 108 | - | 0.2% |
| All Other Revenue | = | = | - | - | - | - | 0.0% |
| Total Revenues | 108 | 16 | 108 | 108 | 108 | - | 0.2% |
| Full-Time Equivalents (FTEs) | 13.50 | 13.50 | 13.50 | 13.50 | 13.50 | - | 0.0% |

General Government County Clerk

• Truth in Taxation

The Clerk is responsible for the revenue neutral rate (a 2021 legislature change which limits tax districts to the previous year's levy amount) for approximately 100 local governments. Beginning in 2022, if a local government finds it necessary to levy dollars in excess of the revenue neutral rate, the County Clerk must prepare and mail notices to all affected taxpayers. These notices will provide the date\time\place of public hearings for any taxing district who is proposing to consider a tax increase. The notices will also be specific to each property with parcel value and computed tax increase. Monies in the Truth in Taxation fund center are used to pay for the costs associated with the producing and mailing required notices. Local governments will be responsible for reimbursing these expenses.

| Fund(s): | County | / General | Fund | 110 |
|----------|--------|-----------|------|-----|
|----------|--------|-----------|------|-----|

| Expenditures | 2019 Actual | 2020 Actual | 2021 Adopted | 2021 Revised | 2022 Budget | Amnt. Chg. '21 - '22 | % Chg. '21 - '22 |
|------------------------------|----------------|----------------|-----------------|-----------------|----------------|-------------------------|---------------------|
| Personnel | - | - | - | - | - | - | 0.0% |
| Contractual Services | - | - | - | - | 150,000 | 150,000 | 0.0% |
| Debt Service | - | - | - | - | - | - | 0.0% |
| Commodities | - | - | - | - | - | - | 0.0% |
| Capital Improvements | - | - | - | - | - | - | 0.0% |
| Capital Equipment | - | - | - | - | - | - | 0.0% |
| Interfund Transfers | - | - | - | - | - | - | 0.0% |
| Total Expenditures | - | - | - | - | 150,000 | 150,000 | 0.0% |
| Revenues | | | | | | | |
| Taxes | - | - | - | - | - | - | 0.0% |
| Intergovernmental | - | - | - | - | - | - | 0.0% |
| Charges For Service | - | - | - | - | - | - | 0.0% |
| All Other Revenue | - | = | - | - | - | - | 0.0% |
| Total Revenues | - | - | - | - | - | - | 0.0% |
| Full-Time Equivalents (FTEs) | - | - | | - | - | - | 0.0% |