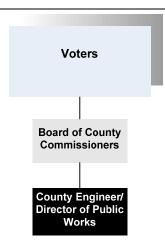
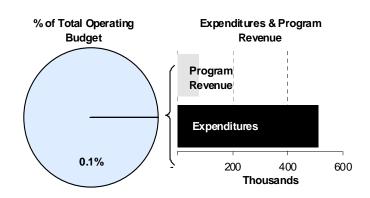


Joe Brunk

Director of Noxious Weeds/Household Hazardous Waste
901 Stillwell
Wichita, Kansas 67213
316-660-7459
jbrunk@sedgwick.gov

To control and eradicate noxious weeds on all property within Sedgwick County.





Program Information

The Noxious Weeds Department controls and eradicates noxious weeds on all property within Sedgwick County, as required by state law (KSA 2-1318). Its primary responsibility is controlling noxious weeds on County property and rights-of-way. The Department also operates a vegetation management program to suppress perennial grasses and undesirable vegetation on shoulders and in ditches. Finally, it enforces state noxious weed laws and assists citizens in meeting their noxious weed control responsibilities by providing information on effective techniques and products.

Control of noxious weeds is important to the economy of Kansas. As an example, surveys in the early 1900's indicated that the bindweed acreage in Kansas was doubling about every 5 years. At that rate of spread, bindweed would have covered 7 million acres of cropland by 1964 had there been no organized control program. The initial Kansas Noxious Weed law, passed

in 1937, and follow-on legislation has helped protect Kansas cropland and rangeland from such invasive noxious weeds as the field bindweed, musk thistle and the newest threat, sericea lespedeza.

Noxious Weeds staff uses a wide variety of equipment from truck-mounted hydraulic spray units to treat road shoulders and roadsides efficiently to spray-equipped all-terrain vehicles that can find and treat noxious weed infestations quickly with minimum environmental impact.

The Noxious Weeds Department contracts with the Kansas Department of Transportation for the treatment of the noxious weeds that are growing on their right-of way areas. The department also assists and advises the City of Wichita and McConnell Air Base on a variety of vegetation control issues. In recent years the department worked closely with the Kansas Department of Wildlife and Parks on re-establishing Spotted Skunk habitat in disturbed areas.

Department Sustainability Initiatives

Noxious Weeds makes a major contribution to the economic sustainability of the County by helping farmers fully realize the production potential of their land. The department is dedicated to increasing crop production by reducing weed competition thus increasing the profit and sustainability of our agriculture partners. This is done through discounted herbicide sales for noxious weeds, custom prescribed vegetation management plans and educational messages.

Noxious Weeds also works to mitigate its impact on the environment by constantly looking at potential

application techniques, equipment and materials that work better, faster, are safer in the environment, and offer cost savings to the department. Noxious Weeds fully counsels its customers on the proper handling, mixing. and application of herbicides. Much thought goes into the purchase of herbicides and equipment each year as the department reviews existing programs to evaluate the need, the desired results, and the involved. The costs Department also works to mitigate its impact on the environment by participating in the County waste minimization program. It recycles paper, aluminum cans and plastic herbicide containers.

Department Accomplishments

Noxious Weeds staff rigorously maintains much of their own specialized spray equipment.

Budget Adjustments

The Noxious Weeds 2012 budget reflects an increase in expenditures of 2.8 percent. These are primarily due to a 16.5 percent increase in contractuals resulting from increases in departmental fleet and administrative charges.

Alignment with County Values

• Equal Opportunity -

Provide noxious weed treatment wherever it is needed across the County

• Commitment -

To protecting County agriculture from economic damage

• Open Communication -

Keeping customers and general public fully informed on noxious weeds, the threat they present and how to treat them how to treat them

Goals & Initiatives

- Fully treat all noxious weed infestations on all County properties and rights of way
- Control with the objective of eradication, all Sericea Lespedeza in Sedgwick County
- To increase public awareness of noxious weeds

[Remaining space intentionally left bank]

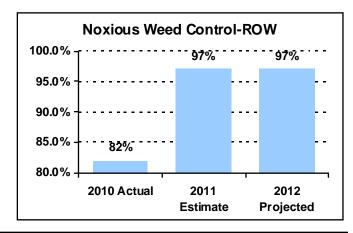


PERFORMANCE MEASURE HIGHLIGHTS

The following chart illustrates the Key Performance Indicator (KPI) of the Noxious Weeds Department.

Noxious Weed Control - Right of Way

• Percent of noxious weed nurseries along roads eliminated in compliance with state law.



	2010	2011	2012
Department Performance Measures	Actual	Est.	Proj.
			· ·
Goal: Fully treat all noxious weed infestations on all county properti-	es and rights of w	vay	
Percent of noxious weed nurseries along roads eliminated in compliance with state law (KPI)	82%	97%	97%
Acres treated through department	8,011	10,500	10,500
Percentage of timely treatments made during the optimum control period	50%	50%	50%
Percent of infestations controlled on County property	78%	90%	90%

Significant Adjustments From Previous Budget Year

Adjustment in departmental administrative chargesAdjustment in departmental fleet charges

Budget Summary by Program

Expenditures	Revenue	FTEs
2,170		-
10,344		-

Total 12,514

Budget Summary by Categ	ory					Budget Summary b	y Fund	
Expenditures	2010 Actual	2011 Adopted	2011 Revised	2012 Budget	% Chg.	Expenditures	2011 Revised	2012 Budget
Personnel	292,092	300,918	306,004	304,889	-0.4%	Noxious Weeds-207	496,566	510,400
Contractual Services	110,792	90,400	90,400	105,349	16.5%		•	•
Debt Service	, <u>-</u>	, -	, -	, -				
Commodities	93,152	100,162	100,162	100,162	0.0%			
Capital Improvements	· <u>-</u>	-	-	-				
Capital Equipment	_	-	-	-				
Interfund Transfers	_	-	-	-				
Total Expenditures	496,036	491,480	496,566	510,400	2.8%	Total Expenditures	496,566	510,400
Revenue								
Taxes	388,244	410,829	410,829	423,318	3.0%			
Intergovernmental	-	-	-	-				
Charges For Service	74,116	71,123	71,123	76,987	8.2%			
Other Revenue	(0)	-	-	-				
Total Revenue	462,360	481,952	481,952	500,305	3.8%			
Full-Time Equivalents (FTEs)	5.00	5.00	5.00	5.00	0.0%			

	_	Expenditures			
Duaman	-	2010	2011	2011	2012 % Chg.
Program	Fund	Actual	Adopted	Revised	Budget '11-'12
Noxious Weeds	207	496.036	491.480	496.566	510.400 2.8%

496,036

Total

491,480

Full-Time Equivalents (FTEs)					
2011 2011 2012					
Revised	Budget				
5.00	5.00				
	2011 Revised				

5.00

5.00

510,400

2.8%

496,566

5.00

Personnel Summary by Fund					
			Budgeted Personnel Costs		
/ .			2011	2011	2012
Position Title(s)	Fund	Band	Adopted	Revised	Budget
HHW/Noxious Weed Director	207	B428	42,141	42,141	43,762
Senior Herbicide Applicator	207	B321	47,757	48,691	50,564
Administrative Specialist	207	B219	-	15,310	15,899
Herbicide Applicator	207	B216	97,744	99,673	103,507
Fiscal Associate	207	B216	13,823	-	-

Full-Time Equivalents (FTEs)						
2011 Adopted	2011 Revised	2012 Budget				
0.50	0.50	0.50				
1.00	1.00	1.00				
-	0.50	0.50				
3.00	3.00	3.00				
0.50	-	-				

Subtotal
Add:
Budgeted Personnel Savings (Turnover)
Compensation Adjustments
Overtime/On Call/Holiday Pay
Benefits

Total Personnel Budget*

213,732

6,860
6,860
84,297

* The 2011 personnel budget accommodates one additional payroll posting period. The budget is not reflective of an individual employee's annual salary due to the timing variance between the posting of payroll and the employee's receipt of compensation.

5.00

5.00



5.00