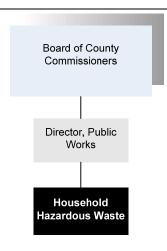


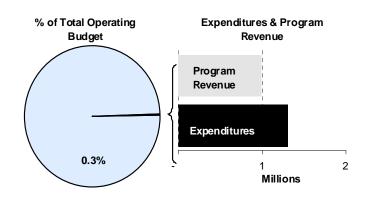
Joe Brunk

Director of Noxious Weeds/Household Hazardous Waste
801 Stillwell
Wichita, Kansas 67213
316-660-7464
jbrunk@sedgwick.gov

Mission:

□ To help protect the environment by reducing the improper disposal of wastes through education and by providing citizens safe and proper disposal alternatives.





Program Information

Household Hazardous Waste (HHW) accepts common household hazardous wastes from individuals at no charge, has convenient hours and features a swap-n-shop area where selected materials may be taken home by citizens for their re-use. Small businesses that qualify as small quantity generators can also use the facility and pay the County's contract disposal rate. The Solid Waste Fee assessed against all property owners in the County funds Household Hazardous Waste operations.

The Household Hazardous Waste program has grown substantially during the last few years and now serves over 18,700 customers and accepts over 1.2 million pounds of materials annually. In 2008, the Small Quantity Generator Program (SQG) helped 213 businesses properly manage and dispose of over 77,500 of waste pounds. A silver recovery program was initiated in late 2004 and has increasing support from its customers.

In March of 2005, the Household Hazardous Waste staff earned special recognition from the Kansas Department of Health and Environment with the presentation of "Works! Achievement Award" at their annual conference. The award recognized staff for their outstanding commitment to HHW Management in Kansas for diverting the largest amount of hazardous waste from landfills during the state fiscal year ending in June 2004. In September 2005, HHW staff earned national recognition when they received a "Program Excellence" award from the North American Hazardous Materials Management Association (NAHMMA).

Annually Household Hazardous Waste, together with sponsoring communities have held a total of five remote collection events annually that have improved program outreach to communities throughout the county. In 2008, these events, typically held on Saturday mornings, each averaged 195 customers and over 29,700 pounds of hazardous and solid waste. These remote collection events received an estimated 95,000 pounds of latex paint, 3,400 pounds of used oil. HHW has been very successful in diverting waste such as paint and in selling products like used oil.



Positive trends continue from the 2008 HHW operations. Waste reuse continues to increase with 180,600 lbs of latex paint, 205,400 lbs of used oil, and 373,200 lbs of fuel blending being recycled in 2008. Increased use of the swap-n-shop area by local citizens, along with the above listed recycled materials, is progressively reducing the cost of disposal each year.

For the 2010 operating year, staff will be challenged by the anticipated continued growth in demand for their basic service. Within the limitations of available staffing, they also intend to expand used oil and silver recovery pickup routes. Household Hazardous Waste program expects continued growth in key areas that are

"hot" considered topics nationally. Household Hazardous Waste staff will continue to collect noncontrolled prescription drugs for proper disposal as it is no longer acceptable to dispose of those materials through the trash or sewer systems. In addition, also they are collection continuing of computers for proper recycling. These computers are then transferred to Starkey, a local non-profit group, individuals with disabilities disassemble or de-manufacture these electronic items and sort the parts for distribution to recycling companies. success of the January 2009 E-Waste event sponsored by Environmental Resources shows the demand for this type of disposal.

through the door being reused/recycled, the department is saving taxpayers a tremendous amount of money and at the same time making great strides towards a cleaner community.

Social equity is a core initiative as programs are designed and targeted to help citizens dispose of hazardous material; at no cost. Outreach activities are a significant component of work done by HHW with remote collection events held in each Commission district annually. HHW also accepts cooking oil year round with this being very popular after Thanksgiving and Christmas holidays.

Alignment with County Values

- Equal Opportunity -
 - Division programs assist individuals to overcome barriers to maintain their health and well-being regardless of their background
- Commitment -
 - Case Managers focus on clients
- Open Communication -

Goals & Initiatives

- Provide citizens a customer-friendly and convenient location to dispose of their household hazardous waste.
- Improve customer service and outreach with addition of Remote Collection Events
- Help more Small Quantity Generators manage and dispose of their hazardous waste properly

Awards & Accreditations

 Staff all receive Hazardous Waste and Emergency Response (HAZWOPER) training as well as additional safety training

Department Accomplishments

By ensuring the safe handling of household hazardous materials, increased recycling, and with a substantial restructuring of the disposal contracts, the department is saving taxpayers a significant amount of money and at the same time making great strides towards a cleaner community.

Budget Adjustments

Changes to the HHW 2010 budget reflect an increase in benefits costs and a 2.0 general pay adjustment for employees earning less than \$75,000. No increases were provided for commodities, and capital equipment from the 2009 Adopted budget for property tax supported funds. An \$150,000 additional was

provided in contractuals for anticipated increases in disposal costs.

Departmental Sustainability Initiatives

HHW contributes to the economic sustainability of the county by offering free disposal of household hazardous chemicals. By keeping these materials out of the environment, the department contributes to a safer cleaner environment to raise a family in, and improves the community's potential to recruit top businesses and people.

By ensuring the safe handling of household hazardous materials, with 90 percent of the waste that comes

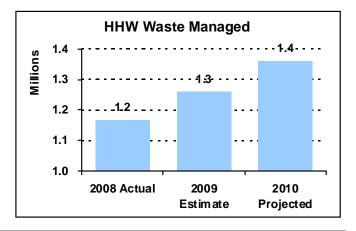


PERFORMANCE MEASURE HIGHLIGHTS

The following chart illustrates the Key Performance Indicator (KPI) of the Household Hazardous Waste Department.

HHW Waste Managed

• Total pounds of household hazardous waste managed



Department Performance Measures	2008 Actual	2009 Est.	2010 Proj.
Goal: Provide citizens a customer friendly and convenient loc			
Pounds of household hazardous waste managed (KPI)	1.17M	1.26M	1.36M
Number of customers served	18,736	19,860	21390
Number of customers per Full Time Equivalent (FTE)	3,747	3,972	4,278
Disposal cost per pound	\$0.37	\$0.38	\$0.41
Total materials recycled or reused (pounds)	908,148	935,393	963,455

Significant Adjustments From Previous Budget Year

• Additional hazardous waste disposal funding

Budget Summary by Program

Storm Debris Contingency

208

Expenditures **FTEs** Revenue 150,000

Total	150,000	-	-

Budget Summary by Categ	Budget Summary by Category					Budget Summary b	y Fund	
Expenditures	2008 Actual	2009 Adopted	2009 Revised	2010 Budget	% Chg. 09-10	Expenditures	2009 Revised	2010 Budget
Personnel	278,576	306,914	306,914	294,360	-4.1%	Solid Waste-208	1,164,288	1,301,700
Contractual Services	427,874	760,144	709,144	897,486	26.6%			
Debt Service	-	-	-	-				
Commodities	22,039	68,851	68,851	30,000	-56.4%			
Capital Improvements	-	-	-	-				
Capital Equipment	-	-	-	-				
Interfund Transfers	79,379	79,379	79,379	79,854	0.6%			
Total Expenditures	807,868	1,215,288	1,164,288	1,301,700	11.8%	Total Expenditures	1,164,288	1,301,700
Revenue								
Taxes	-	-	-	-				
Intergovernmental	-	-	-	-				
Charges For Service	910,879	957,437	957,437	986,471	3.0%			
Other Revenue	15,221	-	-	-				
Total Revenue	926,100	957,437	957,437	986,471	3.0%			
Full-Time Equivalents (FTEs)	6.00	6.00	6.00	6.00	0.0%			

	_	Expenditures				
Program	Fund	2008 Actual	2009 Adopted	2009 Revised	2010 Budget	% Chg 09-10
HHW Services	208	807,868	1,215,288	684,288	821,700	20.1%

		1 .	Full-Time Equivalents (FTEs)			
2010 Budget	% Chg. 09-10		2009 Adopted	2009 Revised	2010 Budget	
821,700	20.1%		6.00	6.00	6.00	
480,000	0.0%		-	-	-	

Total	907 969	4 24E 200	1 164 200	1 201 700	11 00/		<u> </u>	-00
Total	807,868	1,215,288	1,164,288	1,301,700	11.8%	6.0	ט ט	.00

480,000

6.00

Personnel Summary I	by Fund								
			Budgete	Budgeted Personnel Costs			Full-Time I	Equivalents (F	TEs)
Position Title(s)	Fund	Band	2009 Adopted	2009 Revised	2010 Budget		2009 Adopted	2009 Revised	2010 Budget
HHW/Noxious Weed Director	208	B428	39,898	42,141	42,141	-	0.50	0.50	0.50
Operations Supervisor HHW Senior HHW Technician	208 208	B323 B219	40,090 31,527	40,896 30,620	40,896 30,620		1.00 1.00	1.00 1.00	1.00 1.00
Senior Technician - HHW	208	B219 B219	39,863	41,034	30,620		1.00	1.00	1.00
HHW Technician	208	B217	51,950	53,250	52,990		2.00	2.00	2.00
Fiscal Associate	208	B216	13,208	13,823	13,823		0.50	0.50	0.50
	Subtotal				211,090	-	6.00	6.00	6.00
	Add:				211,030		0.00	0.00	0.00
			sonnel Savings (Turnover)	(7,760)				
	Comp	pensation time/On C	Adjustments		3,379 1,025				
	Bene	efits	ali		86,626				
	Total Pers		daet	ľ	294,360	1 1			

• Household Hazardous Waste Services

The HHW Facility is a place Sedgwick County residents can dispose of old chemicals and household hazardous waste free of charge. It offers a way to get rid of old chemicals and materials to help prevent them from getting into the waste stream and polluting the environment. HHW will accept almost all chemical items from a residential house, such as: paint, aerosols, batteries, used oil, gasoline, antifreeze, pesticides, herbicides, garden chemicals, household cleaners, fluorescent bulbs, computers, and propane. Businesses generating less than 55 pounds a month of hazardous waste are eligible to use the Small Quantity Generator program at the Household Hazardous Waste Facility. HHW is funded by the solid waste fee assessed to properties in Sedgwick County.

Fund(s): Solid Waste 208					43001-208
	2008	2009	2009	2010	% Chg.
Expenditures	Actual	Adopted	Revised	Budget	09-10
Personnel	278,576	306,914	306,914	294,360	-4.1%
Contractual Services	427,874	760,144	229,144	417,486	82.2%
Debt Service	-	-	-	-	
Commodities	22,039	68,851	68,851	30,000	-56.4%
Capital Improvements	-	-	-	-	
Capital Equipment	-	-	-	-	
Interfund Transfers	79,379	79,379	79,379	79,854	0.6%
Total Expenditures	807,868	1,215,288	684,288	821,700	20.1%
Revenue					-
Taxes	-	-	-	-	
Intergovernmental	-	-	-	-	
Charges For Service	910,879	957,437	957,437	986,471	3.0%
Other Revenue	15,221	-	-	-	
Total Revenue	926,100	957,437	957,437	986,471	3.0%
Full-Time Equivalents (FTEs)	6.00	6.00	6.00	6.00	0.0%

Goal(s):

- Provide citizens a customer friendly and convenient location to dispose of their househoold hazardous waste
- Improve customer service and outreach with remote collection events
- Help small quantity generatorsmamage and dispose of their hazardous waste properly

• Storm Debris Contingency

Fund(s): Solid Waste 208

The storm debris contingency was established within the solid waste fund to provide budget authority for unplanned disposal costs of solid waste. Established after the 1991 Haysville tornado, the primary focus of this fund center was to assist with the tipping fees and other costs of disposing of the aftermath of storm damage. Originally included in the Household Hazardous Waste budget, it was shifted to a separate fund center for improved visibility.

	2008	2009	2009	2010	% Chg.
Expenditures	Actual	Adopted	Revised	Budget	09-10
Personnel	-	-	-	-	
Contractual Services	-	-	480,000	480,000	0.0%
Debt Service	-	-	-	-	
Commodities	_	-	-	-	
Capital Improvements	_	-	-	-	
Capital Equipment	_	-	-	-	
Interfund Transfers	-	-	-	-	
Total Expenditures	-	-	480,000	480,000	0.0%
Revenue					-
Taxes	-	-	-	-	
Intergovernmental	-	-	-	-	
Charges For Service	-	-	-	-	
Other Revenue	-	-	-	-	
Total Revenue	-	-	-	-	
Full-Time Equivalents (FTEs)	-	-	.	-	

Goal(s):

43005-208

• Provide an available funding source to assist with the cost of storm generated debris

