This Addendum is hereby made part of the Contract Documents to the same extent as though it were originally included therein.

All Contractors, Subcontractors and suppliers are reminded that they shall be familiar with all Addenda items (as well as all parts of the Construction Documents) so as to understand the extent of their work and its interrelation with other trades.

To all bidders for furnishing all labor and materials necessary for the following Contract:

10

SEDGWICK CO COURTHOUSE – 1st FLOOR TRAFFIC COURT REMODEL Sedgwick County

15 525 N. Main Wichita, KS 67203

> Prepared by: Schaefer Johnson Cox Frey Architecture, Inc.

20

25

PRE-BID QUESTIONS:

- 1. Q: Have plans and spec been submitted to MABCD?
- A: Yes
- Q: Who is responsible for the cost of the Plan Review and Building Permit?
 A: Sedgwick County has paid the Plan Review fee. The Contractor is responsible for the Building Permit.
- 3. Q: Is vertical reinforcing required in the CMU walls? A: No
- 30
- 4. Q: Wall types 4C and 4D are these walls fully grouted?
 - A: No, except beneath lintel bearing per the lintel schedule notes on sheet A64.1.
- 5. Q: Sheet A72.1 Door Schedule, should door frames 110, 111, 112, 117 and 118 be HM-1 frame type? Yes, per sheet A22.1 these are labeled "H1."
- 356. Q: Will both window types H2 be sliding window units?A: Yes, per A22.1 these are both sliding frame types.
 - 7. Q: I'm not finding the finish schedule A71.2 in the plans. Could you please send that page?
 - A: A71.2 attached.
 - 8. Q: The Tiling spec calls for a 5'6" wainscot with an accent band 2' wide centered on the mirrors to be full height. Is this the same for all restrooms including in the holding area?
 A: This is the same for restrooms 105 and 107 per the Room Finish Schedule. Inmate Toilet 121 only receives epoxy paint per the Room Finish Schedule.

45

50

40

GENERAL:

<u>ITEM AD3-A01</u>	DRAWING SHEETS, A64.1, DTL A3/A64.1:
DELETION	Delete Detail A3/A64.1. The detailed condition does not apply to this project.

<u>ITEM AD3-A02</u>	DRAWING SHEET A71.2 - ROOM FINISH SCHEDULE:
ADDITION	Insert drawing sheet A71.2, Room Finish Schedule.

5 **ITEM AD3-A03** SPECIFICATIONS, 08 71 00 DOOR HARDWARE: REVISION Revise Set 6.0 as follows:

<u>Set: 6.0</u>

Doors: 102B Description: Courtroom (Rated)

	3 Hinge, Full Mortise	<u>TA2714 4-1/2" x 4-1/2"</u>	US26D	MK
	1 Storeroom/Closet Lock	28 10G04 LL GMK	US26D	SA
15	1 Door Closer	<u>281 O</u>	EN	SA
	1 Wall Stop	<u>409</u>	US32D	RO
	1 Gasketing	S773D (Head & Jambs)		PE
	1 Door Position Switch	DPS-W		SU

Notes: Access control components, including electric strike, wiring and system by Sandifer Engineering, this Contract.
 Operation: Door is normally closed and locked. When a valid credential is presented to the wall mounted card reader the electric strike will release and you can pull or push the door open.
 When the door comes back closed the electric strike will relock. The XMS motion sensor will be used as the REX or request to exit switch for the access control system. You can always turn the inside lever and enter the courtroom.

30 **MECHANICAL**:

None

35 **ELECTRICAL:**

<u>ITEM AD3-E01</u>	DRAWING SHEET E22.1, FLOOR PLAN - POWER:
REVISION	Replace sheet E22.1 with attached.
ITEM AD3-E02	DRAWING SHEET E22.2, ENLARGED PLAN - SYSTEM

40 **ITEM AD3-E02** DRAWING SHEET E22.2, ENLARGED PLAN - SYSTEMS: REVISION Replace sheet E22.2 with attached.


45

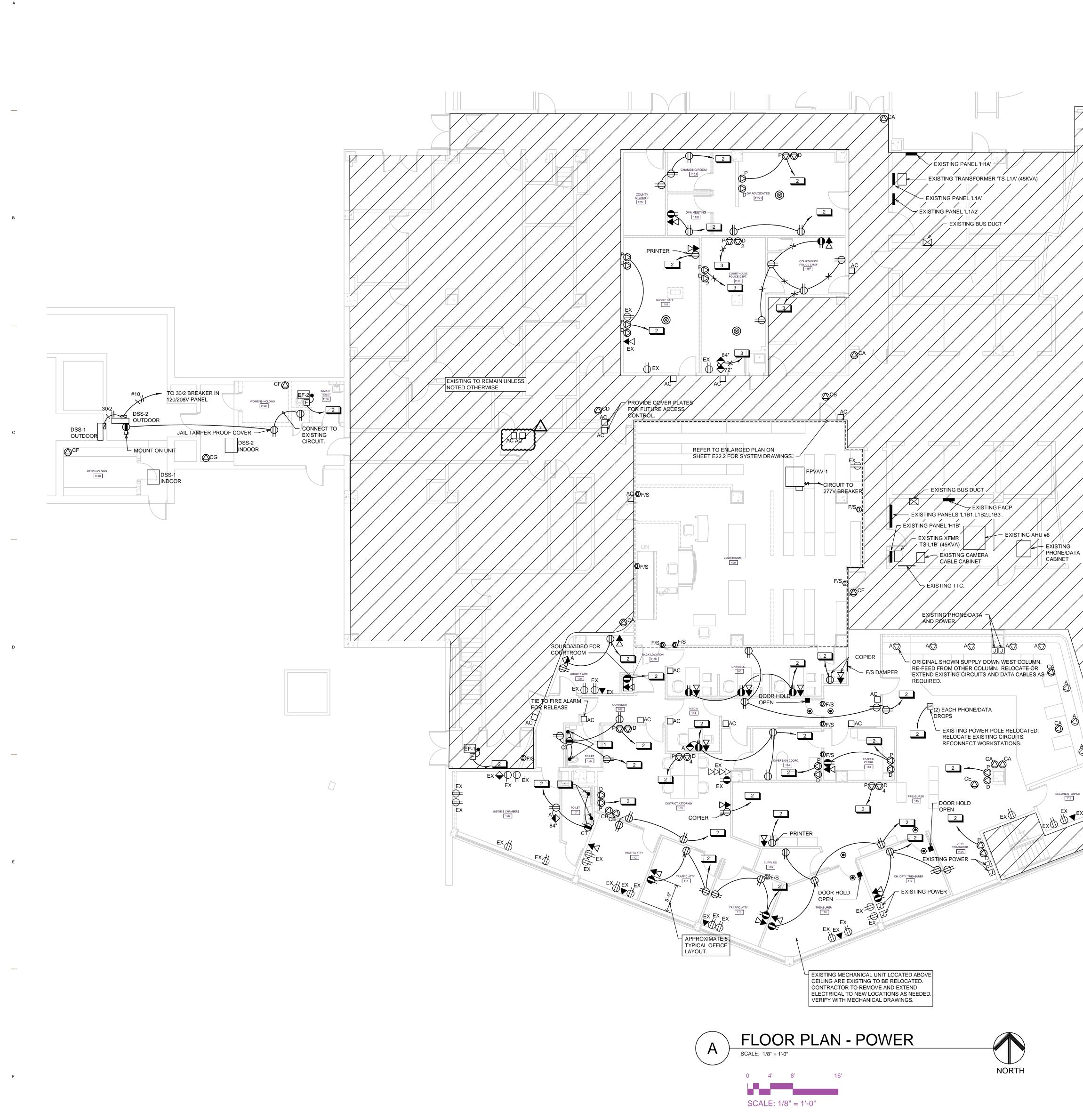
10

END OF ADDENDUM NUMBER THREE

PLAS	MANUFACTURER:	WILSONART		MANUFACTURER:	JOHNSONITE
PL	PRODUCT: COLOR:	7957K-78	RB		4"
	SIZE: INSTALLATION:	-		SIZE:	-
	LOCATION:			LOCATION:	
\wedge	MANUFACTURER:		CAR	PET - C	
PL 2	PRODUCT: COLOR: SIZE:	CASUAL LINEN		MANUFACTURER: PRODUCT:	
\checkmark	INSTALLATION: LOCATION:	-			RETROSCOPE 83638
				INSTALLATION: LOCATION:	-
VVUC	DD DOORS		SEVI	ED CONC	RFTF - X
	PRODUCT: COLOR:	RED OAK		MANUFACTURER:	
	SIZE: INSTALLATION:	-	$\left \begin{array}{c} \begin{array}{c} \\ \\ \\ \\ \end{array} \right $	PRODUCT: COLOR:	-
	LOCATION:	-		SIZE: INSTALLATION:	-
TILE	BASE - TE	3		LOCATION:	-
TB	MANUFACTURER: PRODUCT:	PORTFOLIO			
	COLOR: SIZE:	CHOCOLATE P36C9TP36C9T 6 INCH X 12 INCH			
	INSTALLATION: LOCATION:	-			
TILE	WALL - TV	V	-		
	MANUFACTURER:	DALTILE			
	PRODUCT: COLOR:	PORTFOLIO CREAM PF07			
\checkmark	SIZE: INSTALLATION: LOCATION:	12 INCH X 24 INCH - A.F.F. 5'-6" W/ SCHLUTER EDGE			
TW	MANUFACTURER: PRODUCT:	PORTFOLIO RANDOM LINEAR			
	COLOR: SIZE:	EARTH BLEND PF 14 12 INCH X 24 INCH			
	INSTALLATION: LOCATION:	- VERTICAL ACCENT AT MIRROR, FULL HT W/ SCHLUTER EDGE			
TILE	FLOOR - 1		-		
	MANUFACTURER:	DALTILE			
	PRODUCT: COLOR: SIZE:	PORTFOLIO CHOCOLATE PF08 6 INCH X 24 INCH			
\checkmark	SIZE: INSTALLATION: LOCATION:	6 INCH X 24 INCH STAGGERED BRICKWORK 1/3 ØFFSET			
TF	MANUFACTURER: PRODUCT:	EMPIRE			
2	COLOR: SIZE: INSTALLATION:	VS80 CORSICAN CREME 20 INCH X 20 INCH, CUT DOWN STANDARD MATCH EXISTING			
	INSTALLATION: LOCATION:	CORR 132, PATCH NEW TILE			
TILE	GROUT -	TG	1		
\wedge	MANUFACTURER: PRODUCT:	TEC POWER GROUT			
	COLOR: SIZE:	925 SABLE -			
~	INSTALLATION: LOCATION:	- WALL GROUT			
	MANUFACTURER:	TEC			
	PRODUCT: COLOR:	POWER GROUT 958 ESPRESSO			
2	SIZE: INSTALLATION:	-			
	LOCATION:	FLOOR GROUT			
PAIN	T - P				
D	MANUFACTURER: COLOR / NO.:	SHERWIN WILLIAMS SW7037 BALANCED BEIGE			
$\left\langle \begin{array}{c} P \\ 1 \end{array} \right\rangle$	FINISH: LOCATION:	EG-SHEL FIELD			
		SHERWIN WILLIAMS			
$\left(\begin{array}{c} P \\ 2 \end{array} \right)$	COLOR / NO.: FINISH:	SW7038 TONY TAUPE EG-SHEL			
\checkmark	LOCATION:	DOOR FRAMES			
			-		
FLO	XY PAINT ·	- EP			
EP	COLOR / NO.:	SHERWIN WILLIAMS SW7005 PURE WHITE			
	FINISH: LOCATION:	-			
LUXI	JRY VINYL	. TILE - L	1		
	MANUFACTURER: PRODUCT:	GERFLOR CREATIONS 28			
$\begin{pmatrix} L \\ 1 \end{pmatrix}$		0256 WALNUT			
	INSTALLATION: LOCATION:	- -			
\/INIV		SITION TILE - V			
VIINĬ					
	PRODUCT: COLOR:	IMPERIAL TEXTURE 51803 PEARL WHITE			
	SIZE: INSTALLATION:	-			
	LOCATION:	-			

ROOM		FLOOR	BASE		WALI	FINISH		
NUMBER	ROOM NAME	FINISH		NORTH	EAST	SOUTH	WEST	REMARKS
100	COURTROOM	V	R	Р	Р	Р	W	
101	DA/DEF ATTY	С	R	Р	Р	Р	Р	
102	CORRIDOR	С	R	Р	Р	Р	Р	
03	DA/PUBLIC	С	R	Р	Р	Р	Р	
04	MEDIA	С	R	Р	Р	Р	Р	
05	TOILET	TF-1	TB-1	TW-1/E	TW-1/E	TW-1/E	TW-1/TW-2/E	
106	JUDGE'S CHAMBERS	С	R	Р	Р	Р	Р	
107	TOILET	TF-1	TB-1	TW-1	TW-1/TW-2/E	TW-1	TW-1	
108	JUDGE'S AIDE	С	R	Р	Р	Р	Р	
109	OFFICE	С	R	Р	Р	Р	Р	
110	TRAFFIC ATTY	С	R	Р	Р	Р	Р	
111	TRAFFIC ATTY	С	R	Р	Р	Р	Р	
112	TRAFFIC ATTY	С	R	Р	Р	Р	Р	
13	TRAFFIC CLERK	С	R	Р	Р	Р	Р	
14	DIVERSION COORD.	С	R	Р	Р	Ρ	Р	
115	TREASURER OPEN OFFICE	С	R	Р	Р	Р	Р	
115A	DPTY. TREASURER	С	R	Р	Р	Ρ	Р	
115E	COURTHOUSE POLICE DEPARTMENT	С	R	Р	Р	Р	Ρ	
115G	DV ADVOCATES	С	R	Р	Р	Р	Р	
115H	RACK LOCATION	С	R	Р	Р	Р	Р	
115J	CHANGING	С	R	Р	Р	Р	Р	
116	SECURE/STORAGE							EXIST. TO REMAIN
117	CH. DPTY TREASURER	С	R	Р	Р	Р	Р	
118	TREASURER	С	R	Р	Р	Ρ	Р	
119	SUPPLIES	С	R	Р	Р	Ρ	Р	
121	INMATE TOILET	Х		E	E	E	E	
122	WOMENS HOLDING	Х		E	E	E	E	
123	MENS HOLDING	X		E	E	E	E	
124	DVA MEETING	С	R	Р	Р	Р	Р	
125	COUNTY STORAGE	V	R	Р	Р	Р	Р	
27	COURTHOUSE POLICE CHIEF	С	R	Р	Р	1	Р	
28	CORRIDOR	V	R	Р	Р	1	Р	
29	CORRIDOR	V	R	Р	Р	Р	Р	
130	TREASURER LOBBY		R	WC	Р	Р	Р	WC-1 ON EXISTING DESK
131	CORRIDOR		R	Р	Р	Р	Р	
132	CORRIDOR	TF-2	TF-2					OWNER FURNISHED TILE, INSTALL BY CONTRACTOR, CUT TO 20X20



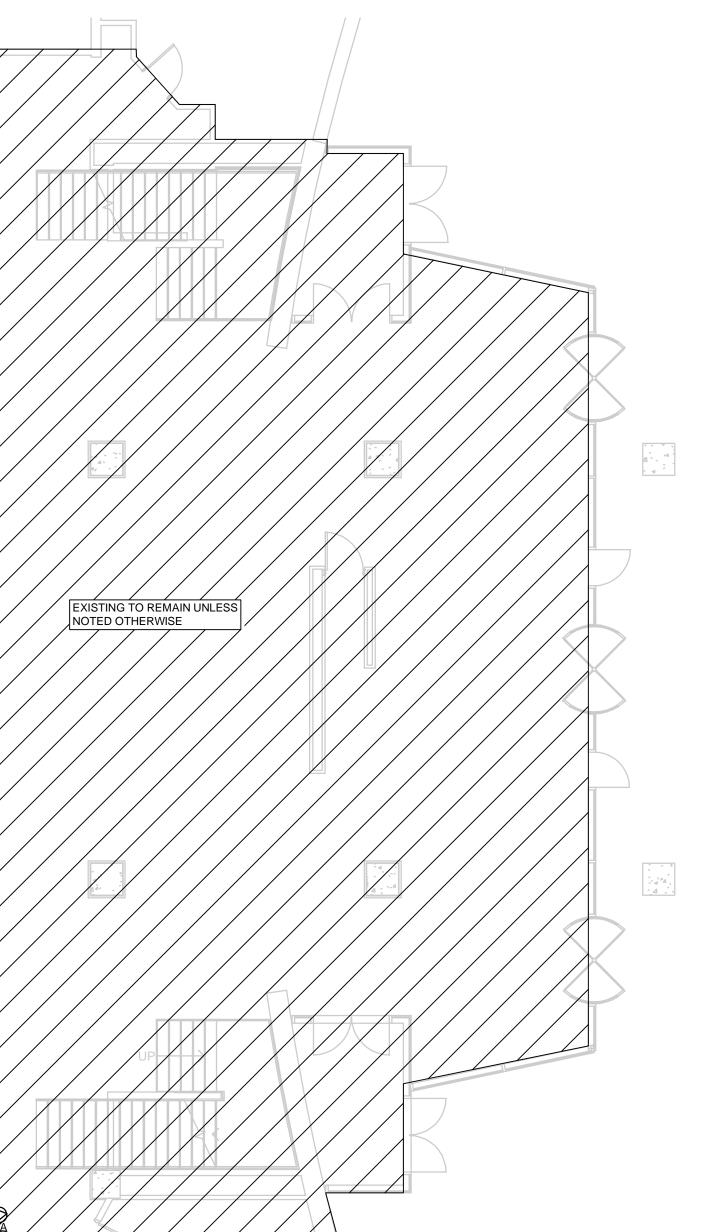


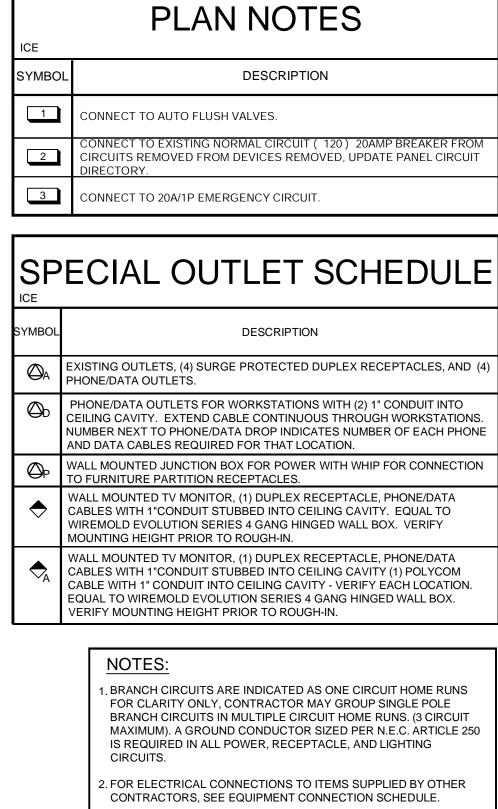
1

 3
 1
 1

 4
 3
 10

 3
 3





3. PROVIDE ENGRAVED LABEL ON COVER PLATE TO INDICATE

4. CONTRACTOR TO REUSE EXISTING CIRCUITS WITH-IN AREA FROM REMOVED DEVICES. THOSE CIRCUITS NOT RE-USED AND DOES

NOT SUPPLY AND OTHER ITEM SHALL BE REMOVED BACK TO

5. DATA CABLES DISCONNECTED FROM ANY REMOVED PHONE/DATA

CABINET. NEW PHONE/DATA OUTLETS WILL REQUIRED NEW

6. CONTRACTOR SHALL PROVIDE "STI" EZ PATH SERIES 44 + FIRE RATED PATHWAY THRU ANY FIRE RATED WALL FOR PHONE/DATA CABLING, VERIFY WALL LOCATIONS ON ARCHITECTURAL

7. EXISTING SECURITY SYSTEM CAMERAS AND MONITORS TO BE

COORDINATED BY GENERAL CONTRACTOR. CAMERA SYSTEM FOR

ADDED OR RELOCATED BY SANDIFER ENGINEERING -

THIS AREA TO BE INCLUDED IN CONTRACT.

LOCATION SHALL HAVE CABLES REMOVED BACK TO DATA/PHONE

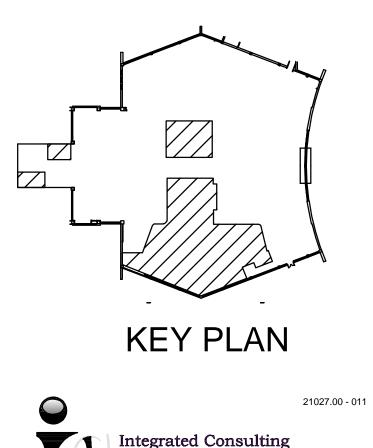
CIRCUIT DEVICE IS SUPPLIED FROM.

PANEL AND DIRECTORIES UPDATED.

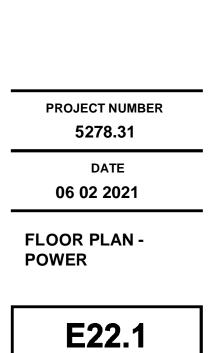
CABLING TO BE INSTALLED.

DRAWINGS.

10







R OR Ο 0 ш -Ś 0 0 © 2020 Schaefer Johnson Cox Frey Architecture, Inc. All Rights Reserved These drawings and their contents, including, but not limited to, all concepts, designs, & ideas are the exclusive property of Schaefer Johnson Cox Frey (SJCF), and may not be used or reproduced in any way without the express consent of SJCF.

REVISIONS


2 ADD #3 06/02/2021



NC UU (

EXPIRES: 04-30-2023





 3
 3
 10

F

RDL D-CIJ3 udge's Bench RDL D-J1 dge's Bench RDL D-J1 itness Stand 0 Lobe 1 (Dante) 0 Lobe 2 (Dante) 0 Lobe 3 (Dante) 0 Lobe 4 (Dante)]] 	Input 2 Input 3 Input 4 Input 5 Input 6	Output 2 Output 3 Output 4 Output 5 Output 6 Ooutput 7	Input 2 Input 3 Input 4 NETGEAR GSM RDL T. Judge's f	-X-A2	
RDL D-J1 RDL D-J1 idge's Bench RDL D-J1 itness Stand 0 Lobe 1 (Dante) 0 Lobe 2 (Dante) 1 Lobe 3 (Dante)]] 	Input 3 Input 4 Input 5 Input 6	Output 3 Output 4 Output 5 Output 6	Input 3 Input 4 NETGEAR GSM RDL T:	Output 3 Output 4 M4230P Port 2 X-A2	
dge's Bench RDL D-J1 itness Stand) Lobe 1 (Dante)) Lobe 2 (Dante)		Input 4 Input 5 Input 6	Output 4	Input 4 NETGEAR GSM RDL T:	Output 4 44230P Port 2 7X-A2	
dge's Bench RDL D-J1 itness Stand) Lobe 1 (Dante)) Lobe 2 (Dante)] 	Input 4 Input 5 Input 6	Output 4	Input 4 NETGEAR GSM RDL T:	Output 4 44230P Port 2 7X-A2	
) Lobe 1 (Dante)) Lobe 2 (Dante)) Lobe 3 (Dante)		Input 5 Input 6	Output 5 – Output 6	NETGEAR GSM	14230P Port 2 X-A2	Ę
) Lobe 1 (Dante)) Lobe 2 (Dante)) Lobe 3 (Dante)] 	Input 5 Input 6	Output 5 – Output 6	NETGEAR GSM	14230P Port 2 X-A2	Ę
) Lobe 1 (Dante)) Lobe 2 (Dante)) Lobe 3 (Dante)		Input 5 Input 6	Output 5 – Output 6	NETGEAR GSM	14230P Port 2 X-A2	[
) Lobe 2 (Dante)) Lobe 3 (Dante)		Input 6	Output 6			
) Lobe 3 (Dante)						
		Input 7	Ooutput 7			
) Lobe 4 (Dante)						
		Input 8	Output 8			
) Lobe 5 (Dante)		Flex 1	LAN 1	NETGEAR GSM4230	0P Port 1	
) Lobe 6 (Dante)		Flex 2	Lan 2 —			
) Lobe 7 (Dante)		Flex 3	POTS			
) Lobe 8 (Dante)		Flex 4	USB —	Icron Raven 3104 Rack	ТХ	Shielde Judg
		Flex 5				
		Flex 6				
		Flex 7				
		Flex 8				
	Lobe 6 (Dante) Lobe 7 (Dante)	Lobe 6 (Dante)	PLobe 5 (Dante) Flex 1 PLobe 6 (Dante) Flex 2 PLobe 7 (Dante) Flex 3 PLobe 8 (Dante) Flex 4 Flex 5 Flex 6 Flex 7	Flex 1 LAN 1 - Flex 2 Lan 2 - Flex 3 POTS Lobe 7 (Dante) - Flex 3 POTS Dobe 8 (Dante) - Flex 4 USB - Flex 5 Flex 5 Flex 6 Flex 7	PLobe 5 (Dante) Flex 1 LAN 1 NETGEAR GSM423 PLobe 6 (Dante) Flex 2 Lan 2 PLobe 7 (Dante) Flex 3 POTS PLobe 8 (Dante) Flex 4 USB Rack Flex 5 Flex 6 Flex 7	I Lobe 5 (Dante) Flex 1 LAN 1 NETGEAR GSM4230P Port 1 I Lobe 6 (Dante) Flex 2 Lan 2 I Lobe 7 (Dante) Flex 3 POTS I Lobe 8 (Dante) Flex 4 USB I Lobe 8 (Dante) Flex 5 Flex 5 Flex 6 Flex 7 Flex 7

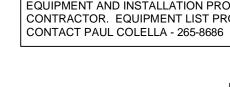
QSC Core110F

LEA Connect 84

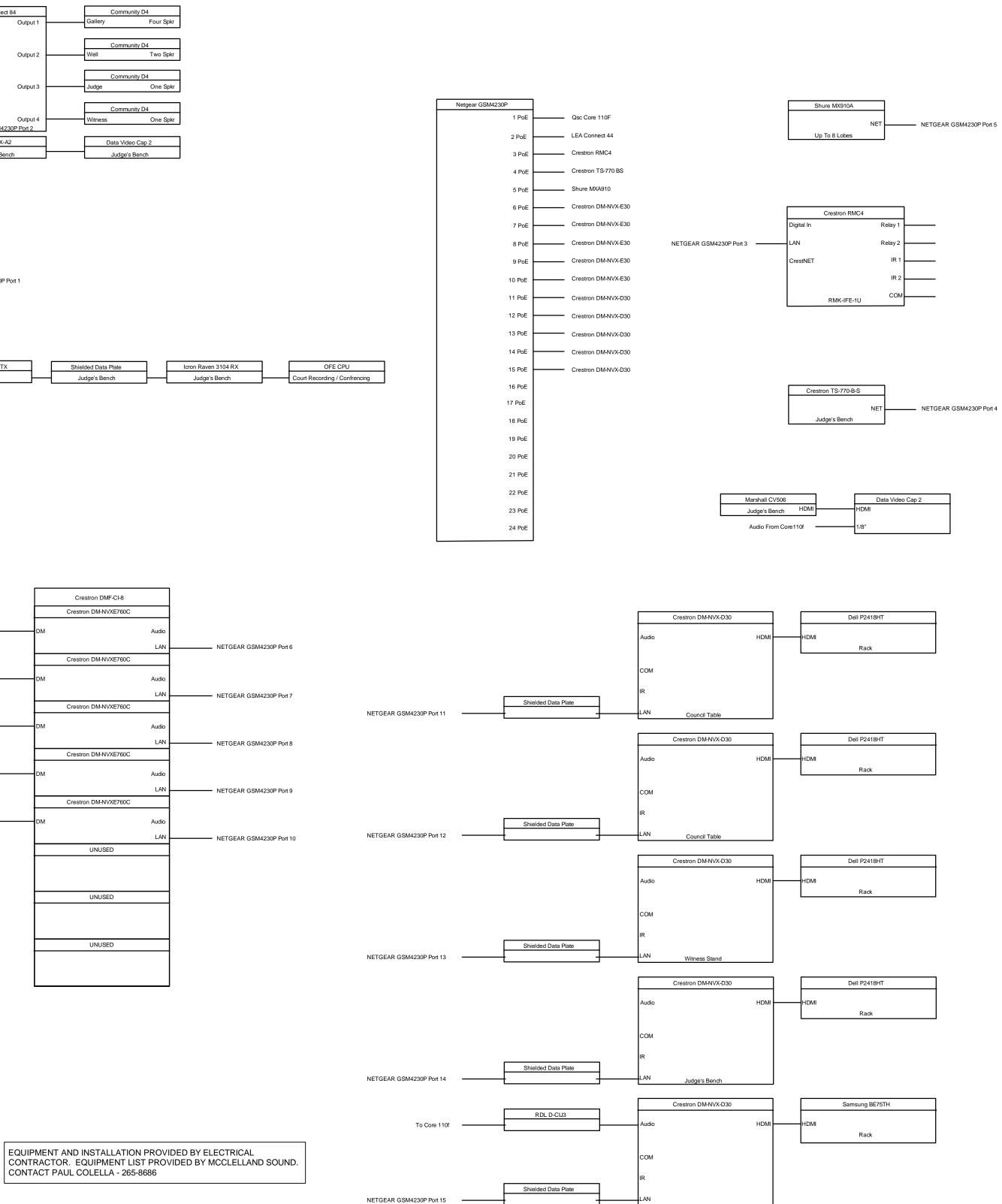
RDL D-CIJ3

	Crestron HD-TX-101-C-1G-E-B-T		Crestro
12' HDMI Loose To Customer	HDMI Floor Box - Council Table OFE Floor Box - Countil Table	To RX ·	- DM
	Crestron HD-TX-101-C-1G-E-B-T		Crestro
12' HDMI Loose To Customer	HDMI Floor Box - Council Table OFE Floor Box - Countil Table	To RX ·	DM
	Crestron HD-TX-101-C-1G-E-B-T		Crestro
12' HDMI Loose To Customer —	HDMI Floor Box OFE Floor Box - Countil Table	To RX ·	DM
	Crestron HD-TX-101-C-1G-E-B-T		Crestro
12' HDMI Loose To Customer	HDMI Floor Box - Witness Stand OFE Floor Box - Countil Table	To RX ·	DM
	Crestron HD-TX-101-C-1G-E-B-T		Crestro
12' HDMI Loose To Customer	HDMI Judge's Bench OFE Floor Box - Countil Table	To RX ·	DM

RACK LOCATION	
	ONE GANG BOX
3/4"	FLOOR POCKET - COUNCIL 1
	ONE GANG BOX
3/4"	FLOOR POCKET - COUNCIL 1
	ONE GANG BOX
3/4"	FLOOR POCKET - COUNCIL 2
	ONE GANG BOX
3/4"	FLOOR POCKET - COUNCIL 2
	ONE GANG BOX
3/4"	FLOOR POCKET - WITNESS
	ONE GANG BOX
3/4"	FLOOR POCKET - WITNESS
	ONE GANG BOX
3/4"	FLOOR POCKET - WITNESS
	ONE GANG BOX
3/4"	FLOOR POCKET
3/4" ·	ONE GANG BOX FLOOR POCKET
2/17	TWO GANG BOX
3/4" ·	
	Judge's Bench
	FOUR GANG BOX
3/4" •	
3/4" -	
	Judge's Bench
0/4	TWO GANG BOX
3/4" ·	
3/4"	
3/4	Samsung Display Location
3/4" ·	ABOVE OPEN CEILING
3/4"	ABOVE OPEN CEILING



2 Radio Design Labs DCIJ3 D	e
2 Radio Design Labs DJ1 Mic	rc
1 QSC CORE110F Digital Sign	n
1 LEA CONNECT84 Amplifier	
1 Radio Design Labs DA2 Aud	it
9 Community D4 Ceiling Spea	k
1 Pre-construction Bracke	t
1 Data Video CAP2 HDMI	t
1 Icon Raven 3104 USB 3	
1 Custom Plate	
1 Netgear M425026G4POE+ I	
1 Shure MXA910W 24" Ceiling	J
1 Chief RPAUW Mount	
1 Pipe	
1 Chief DMA395 Angled Ceilin	Q
1 Crestron RMC4 Control	S
1 Crestron RMKIE1U Mou	Ir



EQUIPMENT LIST

1 Marshall CVM14 Tabletop Tripod Stand IJ3 Decora Plate 1 Microphone Input Assembly 5 Crestron HDTX101C1GEBT DM Lite – HDMI over CATx Transmitter, Wall Plate 5 Crestron DMNVXE760C Network AV Encoder Card al Signal Processor 1 Crestron DMFCI8 DigitalMedia Card Chassis 5 Data Plate 2 Audio Output Plate 5 Crestron DMNVXD30 Network AV Decoder Speaker 4 Dell P2418HT Monitor racket HDMI to USB 3.5 Capture Box 1 Samsung BE75TH Commercial TV 1 Peerless SUA761PU Mount JSB 3.0 Transmission 1 Juice Goose SCV10001 UPS Battery Back Up OE+ Managed Switch 1 Juice Goose JG9 Power Strip 1 Middle Atlantic DWR1822 Rack Ceiling Array Microphone 1 Middle Atlantic VFD18 Door 1 lot Middle Atlantic U1V Rack Shelf 1 Shure MX4418DC Microphone/Witness Stand Ceiling Plate w/ Coupler ontrol System *Provide all accesories, patch and installation cables as J Mount Kit required for a fully operational system. 1 Crestron TS770BS 7" Tabletop Touch Screen 1 Marshall CV506 Miniature HD Camera



21027.00 - 011

06 02 2021 ENLARGED PLAN -SYSTEMS

E22.2

5278.31 DATE

PROJECT NUMBER

REVISIONS ADD #3 06/02/2021

These drawings and their contents, including, but not limited to, all concepts, designs, & ideas are the exclusive property of Schaefer Johnson Cox Frey (SJCF), and may not be used or reproduced in any way without the operand of SICE. the express consent of SJCF.

©2020 Schaefer Johnson Cox Frey Architecture, Inc. All Rights Reserved

