### SEDGWICK COUNTY VS STATE & NATIONAL

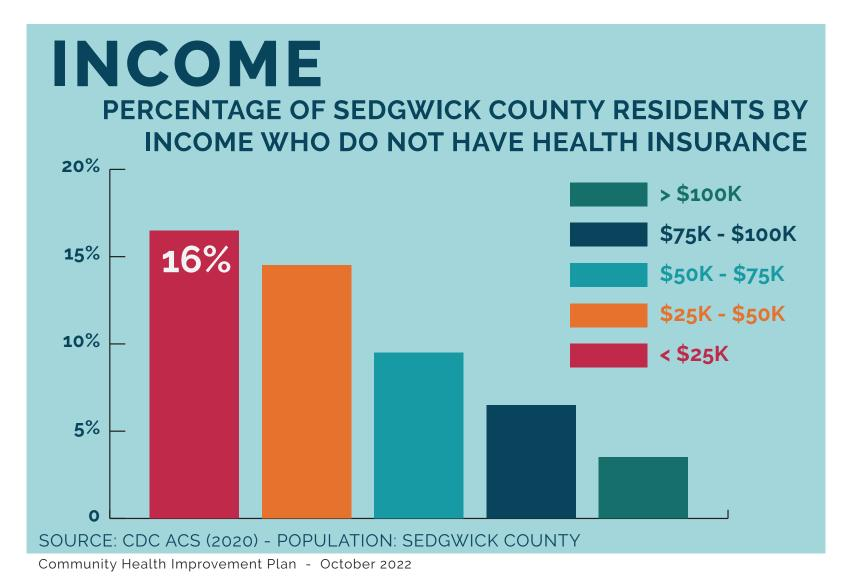
### PERCENTAGE OF PEOPLE WHO ARE UNINSURED



### RATE PER 100,000 SEDGWICK COUNTY RESIDENTS WHO DO NOT HAVE HEALTH INSURANCE BY AGE 8,000 4,000 2,000

 under 6
 6-18
 19-64

 SOURCE: US CENSUS BUREAU ACS 5-YEAR 2016-2020



### **NOT AFFORDING CARE**

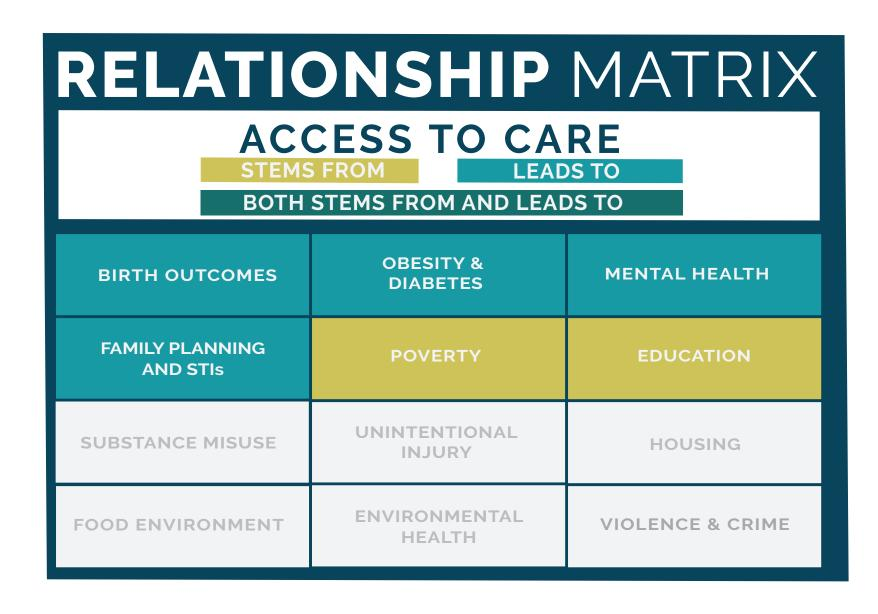
of Sedgwick County residents making less than \$35,000/year could not see a doctor in the past 12 months because of cost

SOURCE: BRFSS 2017

## RACE/ETHNICITY RATE PER 100,000 SEDGWICK COUNTY RESIDENTS WHO DO NOT HAVE HEALTH INSURANCE BY RACE/ETHNICITY 25,000 20,000 15,000 WHITE BLACK HISPANIC SOURCE: US CENSUS BUREAU ACS 5-YEAR 2016-2020

### ACCESS TO CARE



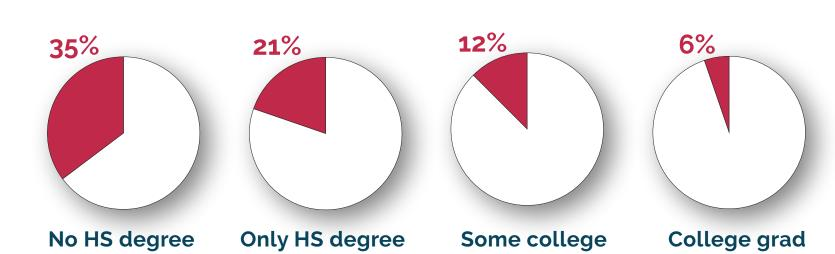


# COMMUNITY VOICES Excerpt from the Community Listening Session There are people that do not have healthcare insurance and sometimes they go to clinics or places that do not give the same care and attention as those that do have health insurance

### **EDUCATION**

### WITHOUT HEALTH INSURANCE

Percentage of Sedgwick County residents ages 26-64 who do not have health insurance by education level.



SOURCE: CDC ACS (2020) - POPULATION: SEDGWICK COUNTY

