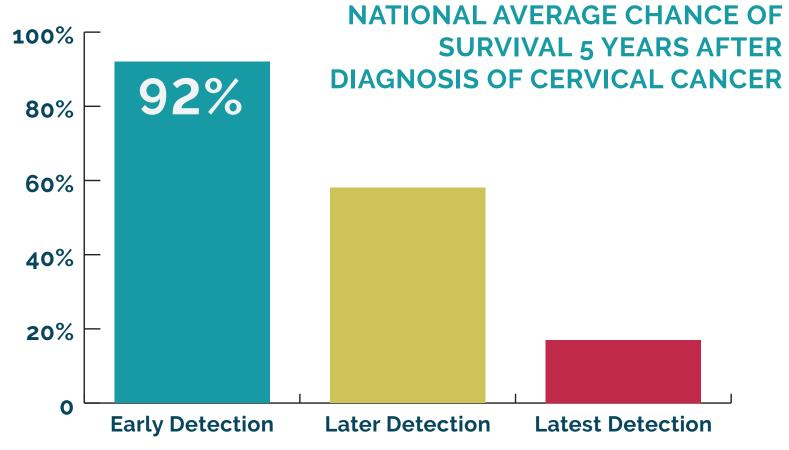
SEDGWICK COUNTY VS STATE & NATIONAL

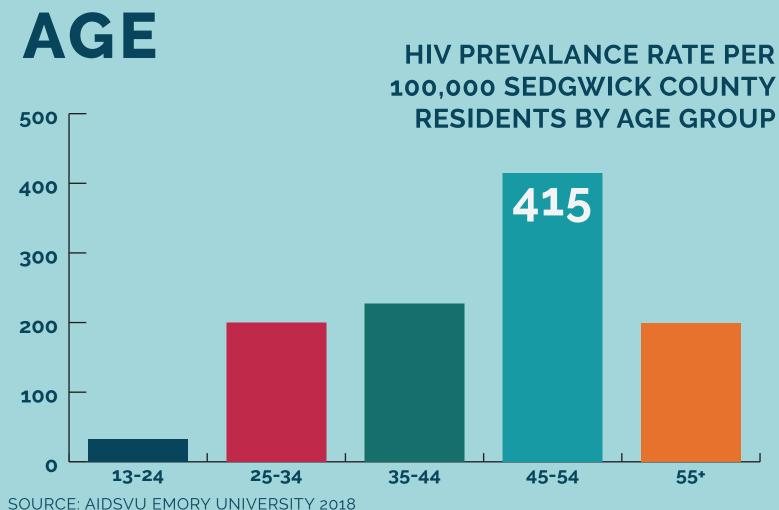
CHLAMYDIA RATE



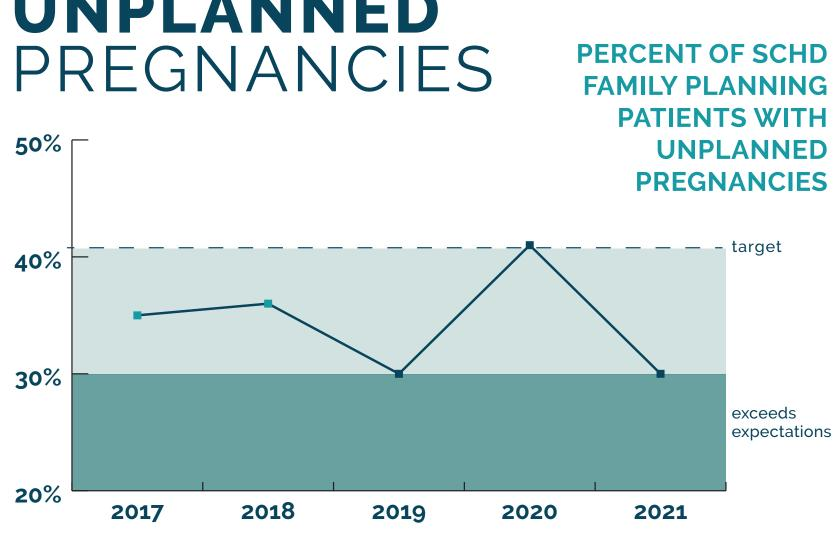
EFFECT ON LIFESPAN

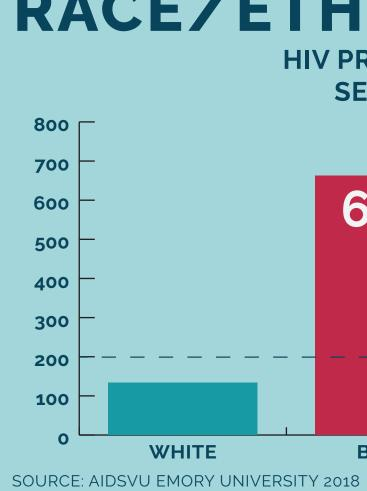


SOURCE: NATIONAL CANCER INSTITUTE SEER DATABASE



UNPLANNED





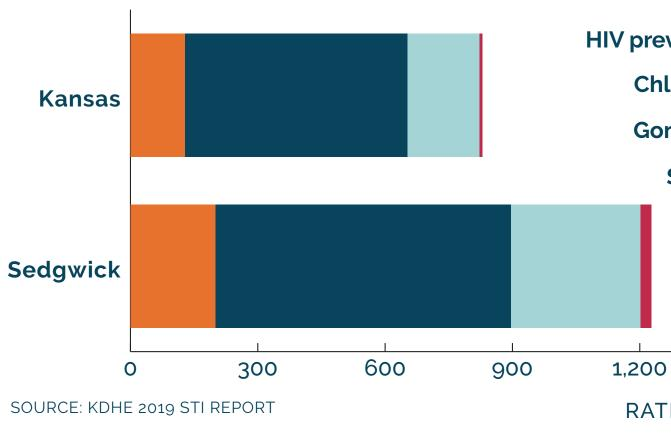
Community Health Improvement Plan - October 2022

RACE/ETHNICITY HIV PREVALENCE RATE PER 100,000 SEDGWICK COUNTY RESIDENTS 663 – median BLACK **HISPANIC**



RELATIONSHIP MA FAMILY PLANNING ISSUES STEMS FROM LEADS TO		
BOTH STEMS FROM AND LEADS TO		
EDUCATION	BIRTH OUTCOMES	POV
UNINTENTIONAL INJURY	SUBSTANCE MISUSE	ACCES
HOUSING	OBESITY & DIABETES	ENVIRO HE
VIOLENCE & CRIME	FOOD ENVIRONMENT	FAMILY

SEXUALLY TRANSMITTED INFECTIONS



GENDER **HIV PREVALENCE RATE PER** 100,000 SEDGWICK COUNTY **RESIDENTS BY GENDER** 350 300 333 250 200 150 100 50 \mathbf{O} WOMEN MEN

SOURCE: AIDSVU EMORY UNIVERSITY 2018

FAMILY PLANNING **BIRTH CONTROL - REPRODUCTIVE CARE** SEXUALLY TRANSMITTED INFECTIONS





ZIP CODE



Percentage of residents aged 21 TO 65 who report having had a Pap Smear Test within the last 3 years.

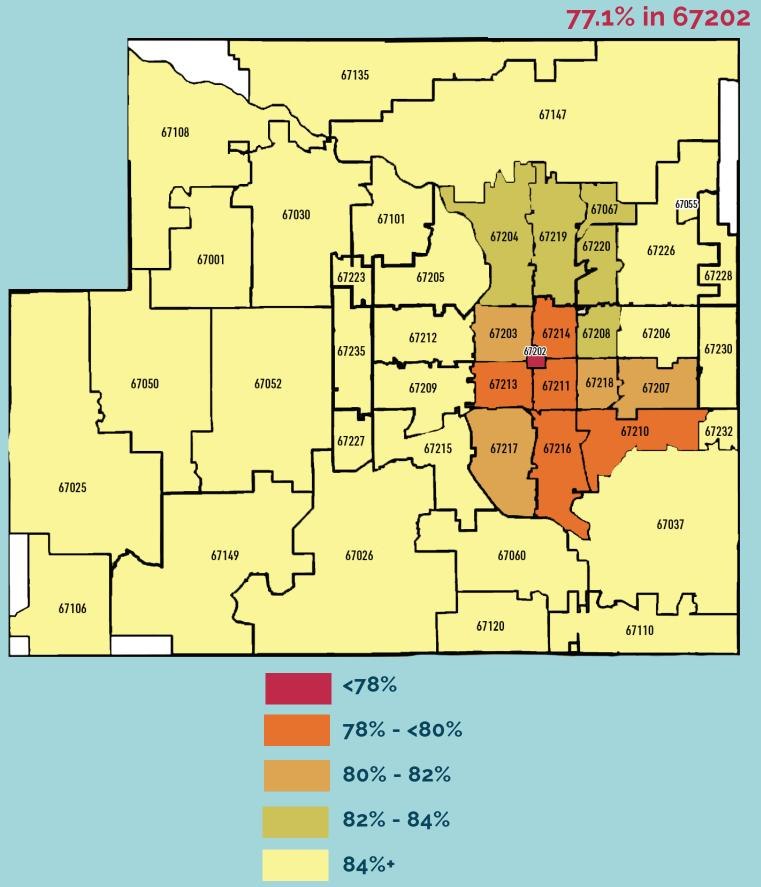
COMMUNITY VOICES

Stopping communicable diseases

like STIs by encouraging healthy

behaviors

Excerpt from the Community Listening Session



HIV prevalence Chlamydia Gonorrhea Syphilis **Syphilis** 1,500 RATE PER 100,000