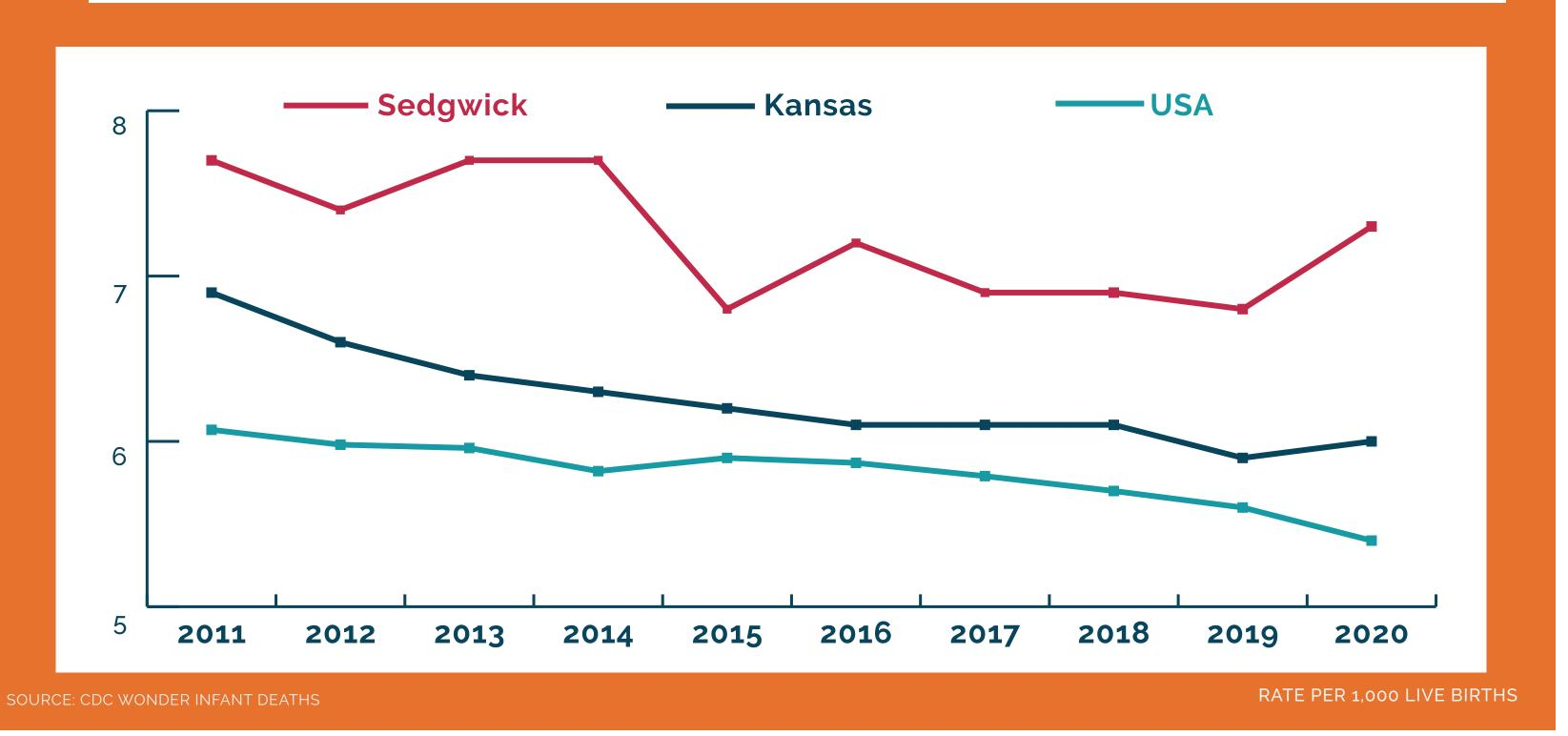
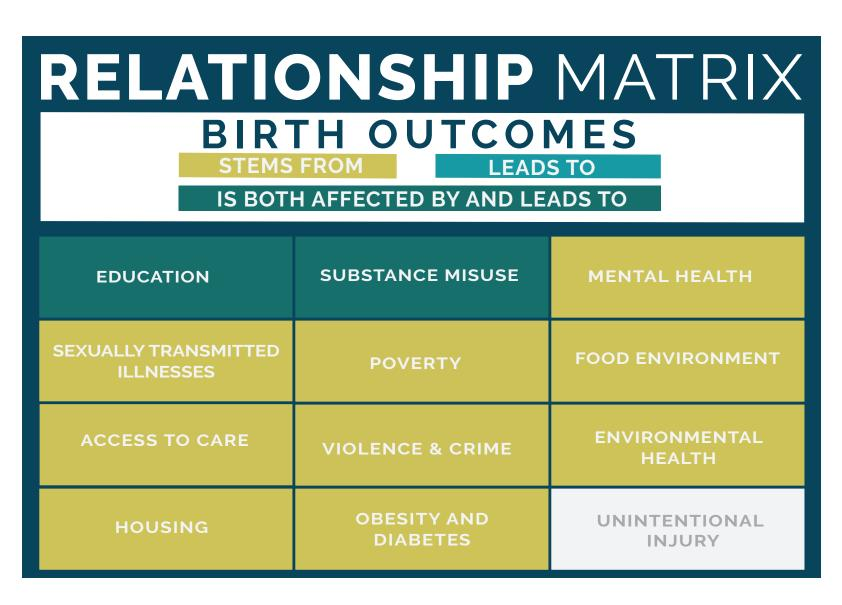
SEDGWICK COUNTY VS STATE & NATIONAL

ANNUAL INFANT MORTALITY RATE



BIRTH OUTCOMES

BIRTH WEIGHT - INFANT MORTALITY MATERNAL MORTALITY



COMMUNITY VOICES Excerpt from the Community Listening Session Treehouse, Embrace, Healthy Babies, WIC are resources that have all come together. If it wasn't for them, I don't think I would have been able to get through this pregnancy

AVERAGE ANNUAL INFANT MORTALITY

RATE PER 1,000 LIVE BIRTHS IN KANSAS

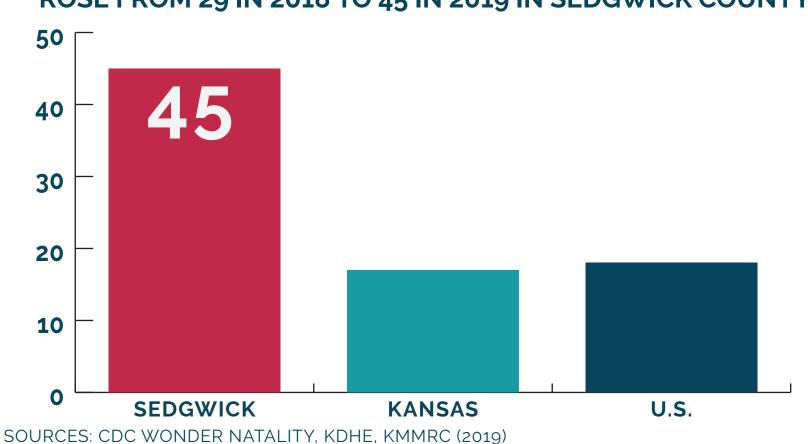
KANSAS AVERAGE = 6.0

COUNTIES

OVER A 5-YEAR PERIOD

THE MATERNAL MORTALITY RATE PER 100,000 LIVE BIRTHS ROSE FROM 29 IN 2018 TO 45 IN 2019 IN SEDGWICK COUNTY

MATERNAL MORTALITY



among Black or African American women in Kansas

2009 2010 2011 2012 2013 2014 2015 2016 2017 2018 2019 2020

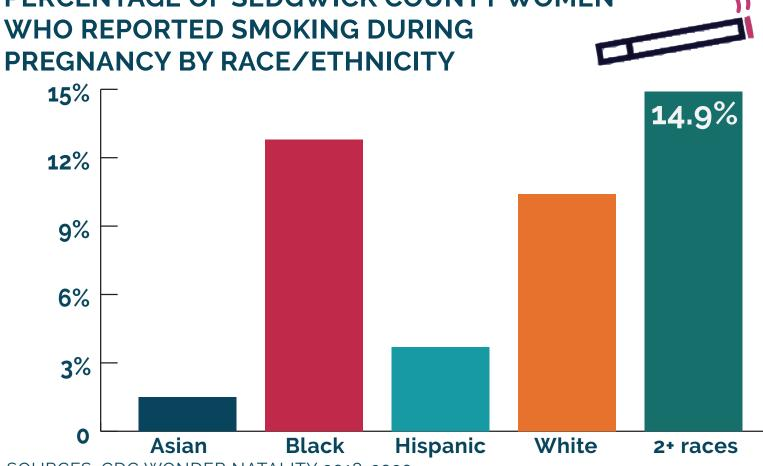
INFANT MORTALITY

SOURCE: KDHE, KANSAS INFANT MORTALITY & STILLBIRTH REPORT, 2020

15

10

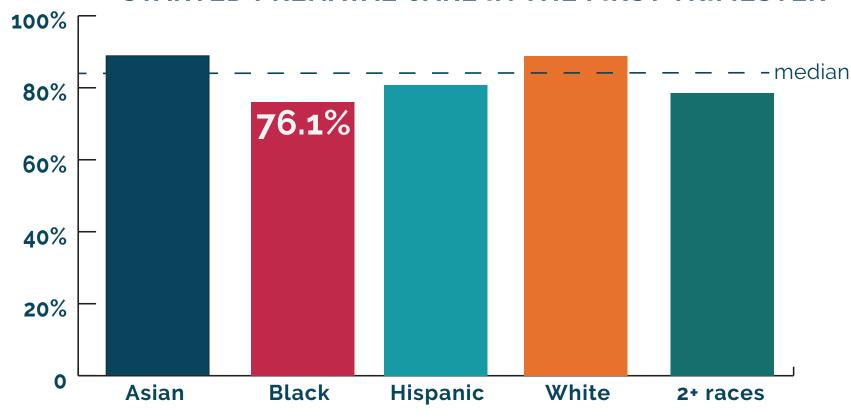
TOBACCO USE PERCENTAGE OF SEDGWICK COUNTY WOMEN WHO REPORTED SMOKING DURING



WHITE

HEALTH CARE EFFECTS

PERCENTAGE OF SEDGWICK COUNTY WOMEN WHO STARTED PRENATAL CARE IN THE FIRST TRIMESTER

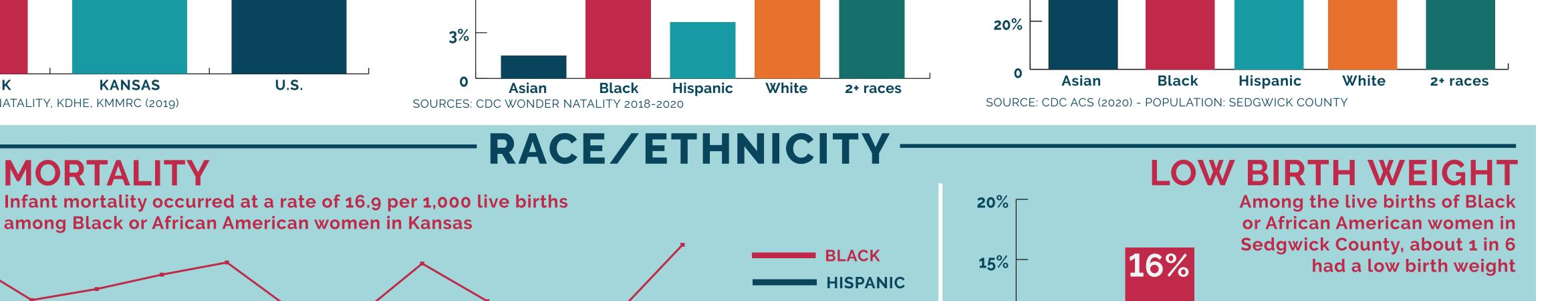


Hispanic

White

2+ races

Black



Asian

10%

>9.3 TOP 5 COUNTIES WITH THE HIGHEST **INFANT MORTALITY RATE IN KANSAS** Sumner 9.3 <3.9 Harvey 9.0 8.8 Shawnee Sedgwick 7.3 Wyandotte 7.2 SOURCE: KDHE